







# Precision modular connectors to suit your application

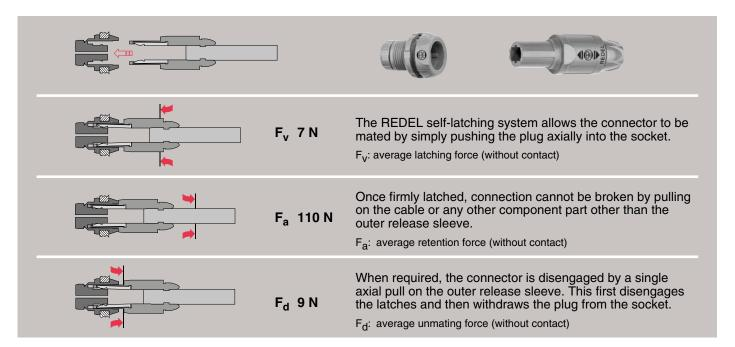
Since its creation in Switzerland in 1946 the LEMO Group has been recognized as a global leader of circular Push-Pull connectors and connector solutions. Today LEMO and its affiliated companies, REDEL and COELVER, are active in more than 80 countries with the help of over 40 subsidiaries and distributors.

# **Over 5000 REDEL connectors**

The modular design of the REDEL range provides over 5000 connectors from Ø 14 mm to Ø 21 mm, capable of handling cable diameters up to 9.5 mm and up to 32 contacts. This vast portfolio enables you to select the ideal connector configuration to suit almost any specific requirement in most markets, including medical devices, test and measurement instruments, machinery, audio video broadcast, telecommunications and military.

# REDEL's Push-Pull Self-Latching Connection System

This self-latching system is renowned worldwide for its easy and quick mating and unmating features. It provides absolute security against vibration, shock or pull on the cable, and facilitates operation in a very limited space.



# UL Recognition 🔊

REDEL connectors are recognized by the Underwriters Laboratories (UL). The approval of the complete system (REDEL connector, cable and your equipment) will be easier because REDEL connectors are recognized.

# CE Marking ( )

CE marking  $\zeta \in \zeta$  means that the appliance or equipment bearing it complies with the protection requirements of one or several European safety directives. CE marking  $\zeta \in \zeta$  applies to complete products or equipment, but not to electromechanical components, such as connectors.

# **RoHS**

REDEL connector specifications conforms the requirements of the RoHS directive (2011/65/EU) of the European Parliament and the latest amendments. This directive specifies the restrictions of the use of hazardous substances in electrical and electronic equipment marketed in Europe.

# Product safety notice & disclaimers

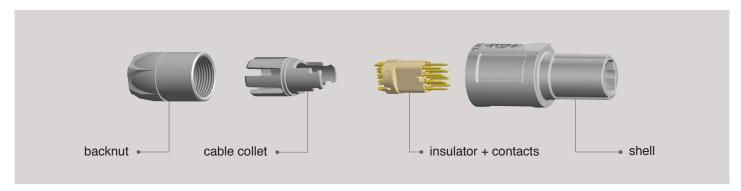
Please read and follow all instructions specified on the last page or on our <u>website</u> carefully and consult all relevent national and international safety regulations for your application. Improper handling, cable assembly, or wrong use of connectors can result in hazardous situations.

LEMO products and services are provided "as is." LEMO makes no warranties or representations with regard to LEMO product & services or use of them, express, implied or statutory, including for accuracy, completeness, or security.

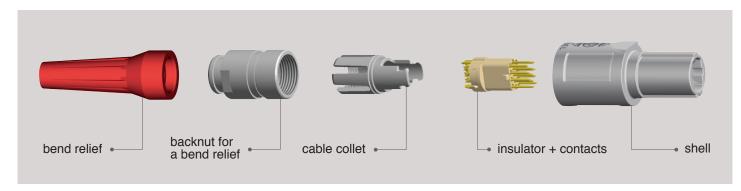
In no event shall LEMO be liable for any direct, indirect, punitive, incidental, special consequential damages, to property or life, whatsoever arising out of or connected with the use or misuse of LEMO's products.

# **Exploded view of the REDEL SP**


# Straight plug



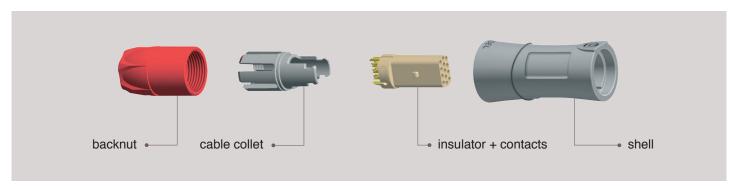
# Straight plug with bend relief



# **Fixed socket**



# Free socket





# **SP Series**

The REDEL SP connectors are plastic Push-Pull connectors. These circular plastic connectors are especially adapted for applications such as medical electronics and test & measurement. The SP series offer additional features: the latch sleeve is recessed into the connector body ensuring greater shock resistance of the product.

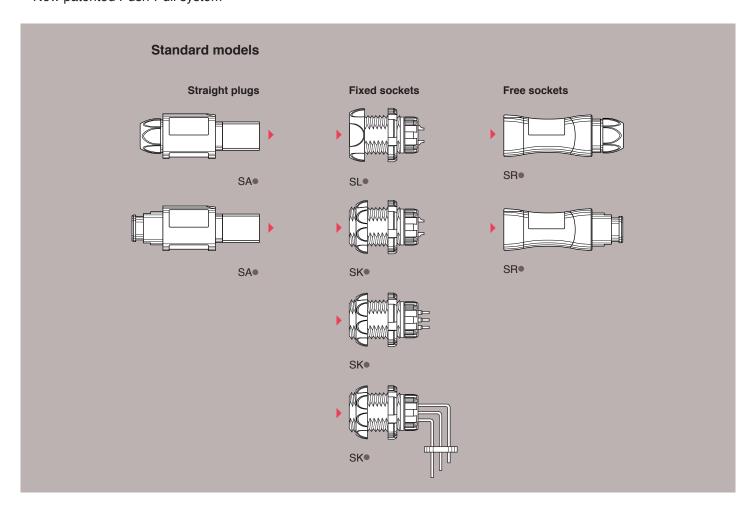
The complete connector can be assembled from spare parts (even the contact configuration) therefore offering good flexibility in stock keeping. The outer shell in Proprietary sulfone enables extensive sterilisation cycles of the product. A large choice of bend relief is available in different colour and size. REDEL SP series connectors are not compatible with the REDEL 1P or 2P series.

### Features & Benefits

- Plastic shell made of Proprietary sulfone
- Blind mating, scoop proof
- Extended resistance to sterilisation
- Enhanced ergonomics «hand grip»
- Increased resistance to shock
- New patented Push-Pull system

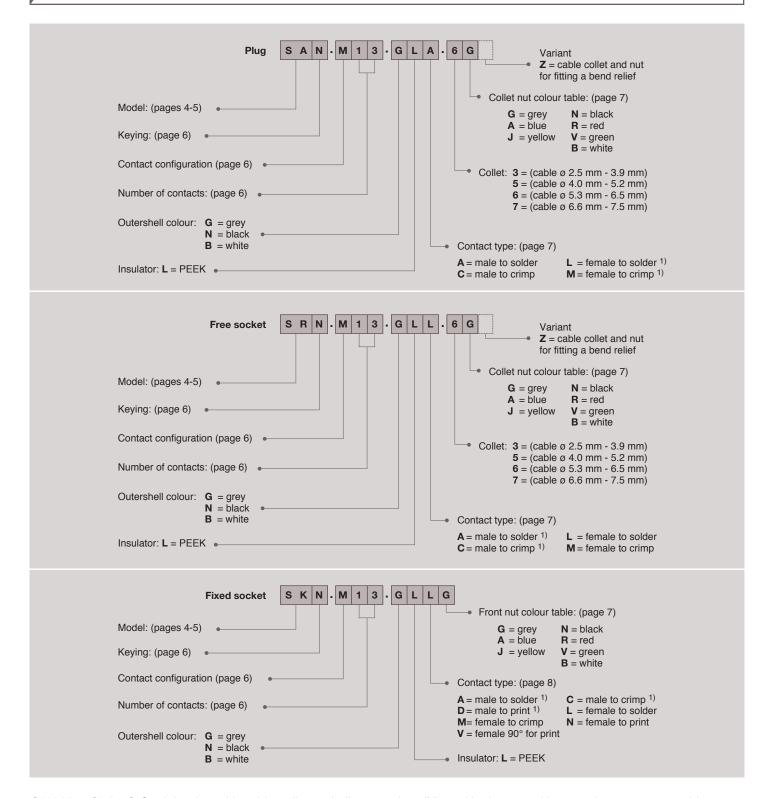
# **Applications**

- Medical electronics
- Test & measurement
- Industrial electronics
- Automotive



# Part numbering system





**SAN.M13.GLA.6G** Straight plug with cable collet and alignment key (N), multipole type with 13 male contacts to solder, grey Proprietary sulfone shell, PEEK insulator, collet for max cable  $\emptyset$  6.5 mm and grey collet nut.

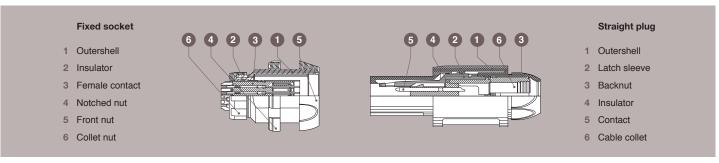
**SRN.M13.GLL.6G** Free socket with cable collet and alignment key (N), multipole type with 13 female contacts to solder, grey Proprietary sulfone shell, PEEK insulator, collet for max cable  $\emptyset$  6.5 mm and grey collet nut.

**SKN.M13.GLLG** Fixed socket with two nuts and alignment key (N), multipole type with 13 female contacts to solder, grey Proprietary sulfone shell, PEEK insulator and grey plastic front nut.

Note: 1) contacts delivered only with S or T keying (inverted contacts).

# Standard models (IP50)





Characteristics	Value	Standards
Average retention force when pulling on the cable 1N = 0.102 kg	110	IEC 60512-8 test 15f
Cable retention force (depends on cable construction) 1N = 0.102 kg	~130	IEC 60512-9 test 17c
Electrostatic Discharge (ESD)	15kV	IEC 60601-1 (§20.1)

Characteristics	Value	Standards
Endurance (latching)	> 2000 cycles	IEC 60512-5 test 9a
Working temperature range (Proprietary sulfone)	-50/+170°C	-
Protection index (mated)	IP50	IEC 60529

# SAN Straight plug, key (N) or keys (P, S and T), with cable collet



	~46	
0 15.5		

Part Number	Cable ø		
	min	max	
SAN.MGLA.3G	2.5	3.9	
SAN.M••.GLA.5G 4.0 5.2			
SAN.MGLA.6G	5.3	6.5	
SAN.MGLA.7G	6.6 7.5		

Note: replace •. • by contact configuration (see page 6).

# SAN Straight plug, key (N) or keys (P, S and T), with cable collet and nut for fitting a bend relief

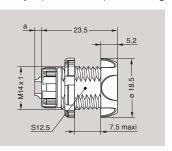


Part Number	Cable ø		
	min	max	
SAN.MGLA.3GZ	N.M••.GLA.3GZ 2.5 3.9		
SAN.MGLA.5GZ	4.0 5.2		
SAN.MGLA.6GZ	5.3	6.5	
SAN.MGLA.7GZ	6.6 7.5		

Note: replace •.• by contact configuration (see page 6). The bend relief must be ordered separately (see page 10).

# SLN Fixed socket, key (N) or keys (P, S and T), nut fixing





Part Number	Contact		
	Solder	Crimp	
	a max (mm)	a (mm)	
SLN.MGLLG	2.2	0	

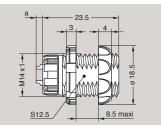
Note: replace •.• by contact configuration (see page 6).

Note: all dimensions are in millimeters.



# **SKN** Fixed socket, key (N) or keys (P, S and T) with two nuts (back panel mounting)



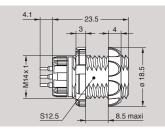


	Contact		
Part Number	Solder	Crimp	
	a max (mm)	a (mm)	
SKN.MGLLG	2.2	0	

Note: replace •.• by contact configuration (see page 6).

# SKN Fixed socket, key (N) or keys (P, S and T) with two nuts (back panel mounting) and with straight print contact





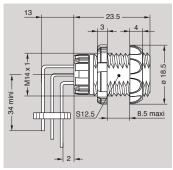
Part Number

SKN.M\*\*.GLNG

Note: replace •.• by contact configuration (see page 6).

# SKN Fixed socket, key (N) or key (P) with two nuts (back panel mounting) and with elbow print contact

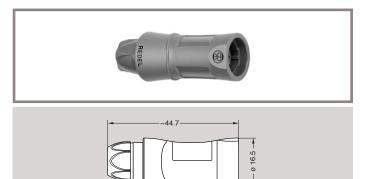




Part Number	
SKN.MGLVG	

Note: replace •.• by contact configuration (see page 6).

SRN Free socket, key (N) or keys (P, S and T), with cable collet



Part Number	Cable ø	
	min	max
SRN.M••.GLL.3G 2.5		3.9
SRN.M••.GLL.5G	4.0 5.2	
SRN.M••.GLL.6G	5.3	6.5
SRN.M°°.GLL.7G	6.6	7.5

Note: replace •.• by contact configuration (see page 6).

# SRN Free socket, key (N) or keys (P, S and T), with cable collet and nut for fitting a bend relief



Part Number	Cable ø		
	min max		
SRN.M••.GLL.3GZ	2.5 3.9		
SRN.MGLL.5GZ	4.0 5.2		
SRN.MGLL.6GZ	5.3	6.5	
SRN.M••.GLL.7GZ	6.6 7.5		

Note: replace •.• by contact configuration (see page 6). The bend relief must be ordered separately (see page 10).

5

	7		Ī	
		d n	0	
	\		3	

Note: all dimensions are in millimeters.



# Alignment key

s	. М	].[[	]-	
---	-----	------	----	--

Verify the third digit of the part number in order to select the right keying. The standard keying is «N» coded.

Keying (plug front view)	0 0	60°	0 50°	90°
Reference	N	Р	S	T
Contact type for plug	male	male	female	female
Contact type for socket	female	female	male	male

# **Insert configuration**

	Male solder contacts	Female solder contacts							Con	tact pe		Solder			Crimp	
	Male crimp contacts	Female crimp contacts	Reference	Number of contacts	Contact ø A (mm)	Solder bucket ø (mm) <sup>4)</sup>	Crimp bucket ø (mm) <sup>4)</sup>	AWG max-min	Solder / Crimp / Print (straight)	Print (elbow)	Test voltage (kV rms) <sup>1)</sup> Contact-contact	Air clearance $\min^2$ (mm) Creepage distance $\min^3$ (mm)	Rated current (A)	Test voltage (kV rms) <sup>1)</sup> Contact-contact	Air clearance $\min^2$ (mm) Creepage distance $\min^3$ (mm)	Rated current (A)
			M04	4	1.3	1.10	1.40	18 <sup>4)</sup> 20 22	•	•	1.60	0.95	11.5	1.80	1.35	11.5
			M06	6	0.9	0.80	1.10	20 22 24	•	•	1.50	1.20	8.5	1.90	1.50	8.5
			M08	8	0.9	0.80	1.10	20 22 24	•	•	1.50	0.75	5.0	1.50	1.1	5.0
Multipole			M10	10	0.7	0.80	0.80	22 <sup>4)</sup> 24 26	•	•	1.15	0.70	4.2	1.50	1.1	4.2
Multi			M13	13	0.7	0.80	0.80	22 <sup>4)</sup> 24 26	•	•	1.05	0.50	4.0	1.30	0.9	4.0
			M16	16	0.5	0.45	0.45	28 30 32	•	ı	0.75	0.47	3.0	1.30	0.8	3.0
		(80 X 00 1) (80 X 00 1) (50 X 00 4)	M18	18	0.5	0.45	0.45	28 30 32	•	-	0.75	0.47	2.5	1.15	0.8	2.5
	22)		M22	22	0.5	0.45	0.45	28 30 32	•	-	0.60	0.48	2.0	1.30	0.8	1.2

Note: 1) depending on specific application and related standard, more restrictive operating voltage may apply (see page 15).
2) shortest distance in air between two conductive parts.
3) shortest distance along the surface of the insulating material between two conductive parts.
4) for a given AWG, the diameter of some stranded conductor design is larger than the solder cup diameter (see page 14).



# **Outer shell material**



Note: adapted for sterilisation satured steam (120°C or 134°C).

# Contact type

. M

Select the type of contact: solder or crimp?

Plug

Type	Male	Female
solder	Α	L <sup>1)</sup>
crimp	С	M <sup>1)</sup>

Socket

RAL code

Туре	Male	Female
solder	A <sup>1)</sup>	L
crimp	_	М
print	D <sup>1)</sup>	N
print 90°	_	V

Note: 1) only for S or T keying.

5015

1016

9005

When should I use crimp rather than solder contacts?

## Soldering

- recommended for small volumes
- · requires little amount of tooling (soldering iron)
- requires more time

# Crimping

- recommended for large volumes
- no heat is required to make the connection
- for contacts with high density
- for use in high temperature environment (max. 170°C)

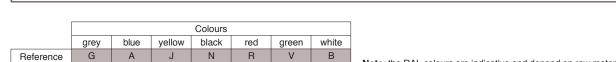
**Note:** the RAL colours are indicative and depend on raw material and production process. Colour may differ.

s

. M

requires extra tooling (crimping tools)

# Colour coding



Easy identification with the assistance of colour coding. Outershell is only available in grey, black or white.

9003

6019

# Accessories

# SAN / SLN Insulator and male or female crimp contacts





Contact configuration	nb. of contacts	ø contact (mm)	Kit contact part number	Kit contact part number
comigaration	contacts	(11111)	Male	Female
M04	4	1.3	SAN.M04.ZLC	SLN.M04.ZLM
M06	6	0.9	SAN.M06.ZLC	SLN.M06.ZLM
M08	8	0.9	SAN.M08.ZLC	SLN.M08.ZLM
M10	10	0.7	SAN.M10.ZLC	SLN.M10.ZLM
M13	13	0.7	SAN.M13.ZLC	SLN.M13.ZLM
M16	16	0.5	SAN.M16.ZLC	SLN.M16.ZLM
M18	18	0.5	SAN.M18.ZLC	SLN.M18.ZLM
M22	22	0.5	SAN.M22.ZLC	SLN.M22.ZLM

SAN / SLN Insulator with male or female solder contacts

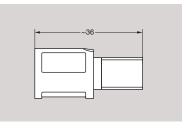




Contact configuration	nb. of contacts	ø contact (mm)	Kit contact part number	Kit contact part number
oorgaraorr	oomaoto	()	Male	Female
M04	4	1.3	SAN.M04.ZLA	SLN.M04.ZLL
M06	6	0.9	SAN.M06.ZLA	SLN.M06.ZLL
M08	8	0.9	SAN.M08.ZLA	SLN.M08.ZLL
M10	10	0.7	SAN.M10.ZLA	SLN.M10.ZLL
M13	13	0.7	SAN.M13.ZLA	SLN.M13.ZLL
M16	16	0.5	SAN.M16.ZLA	SLN.M16.ZLL
M18	18	0.5	SAN.M18.ZLA	SLN.M18.ZLL
M22	22	0.5	SAN.M22.ZLA	SLN.M22.ZLL

SA•.100.•ZZ Plug outershell kit (no contacts)



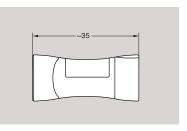


Part Number	Colours
SA*.100.GZZ	grey
SA*.100.BZZ	white
SA*.100.NZZ	black

Note: replace • by alignment key (N, P, S or T).

SR•.200.•• Free socket outershell kit (no contacts)



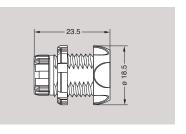


Part Number	Colours
SR*.200.RG	grey
SR•.200.RB	white
SR•.200.RN	black

Note: replace • by alignment key (N, P, S or T).

SL.200..ZZ. Socket outershell kit (nut fixing), (no contacts)





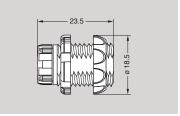
Part Number	Colours
SL•.200.GZZG	grey
SL®.200.BZZB	white
SL*.200.NZZN	black

Note: replace • by alignment key (N, P, S or T).

9

# SK•.200.•ZZ• Socket outershell kit (with two nuts), (no contacts)



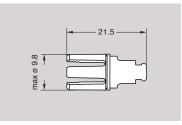


Part Number	Colours
SK*.200.GZZG	grey
SK•.200.BZZB	white
SK*.200.NZZN	black

Note: replace • by alignment key (N, P, S or T).

SAN Collet

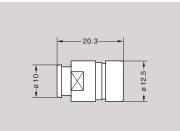




Part Number	Cable ø (mm)			
Fait Number	min.	max.		
SAN.739.RG	2.5	3.9		
SAN.752.RG	4.0	5.2		
SAN.765.RG	5.3	6.5		
SAN.775.RG	6.6	7.5		

SAM.130. •• Nut for fitting a GMA.1B bend relief



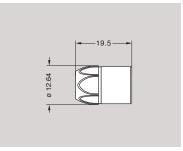


Part Number	Colours
SAM.130.RG	grey
SAM.130.RB	white
SAM.130.RR	red
SAM.130.RN	black
SAM.130.RA	blue

Note: only for SA•, SR• models.

SAN.130. Collet nut



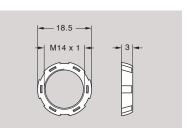


Part Number	Colours
SAN.130.RG	grey
SAN.130.RB	white
SAN.130.RR	red
SAN.130.RN	black
SAN.130.RJ	yellow
SAN.130.RA	blue
SAN.130.RV	green

Note: only for SA•, SR• models.

SLN Notched nut

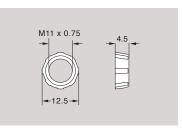




Part Number	Colours
SLN.240.RG	grey

SLN Collet nut



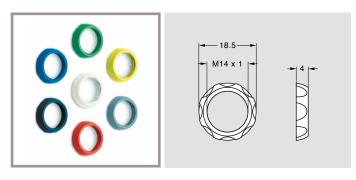


Part Number	Colours
SLN.230.RG	grey

Note: all dimensions are in millimeters.



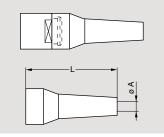
### SKN Plastic front nut for SK models



Part Number	Colours
SKN.220.RG	grey
SKN.220.RB	white
SKN.220.RR	red
SKN.220.RN	black
SKN.220.RJ	yellow
SKN.220.RA	blue
SKN.220.RV	green

GMA.1B Bend relief





A bend relief absorbs the angular force that may be exerted on cables.
These are designed for plugs and free sockets with cable

collet and nut.

The Colours of these bend reliefs are not identical to the RAL coulours of the socket's front nut.

		Dimen	sions (	mm)	Temperature range			
Part Number	Bend	relief	f Cable ø Material		Material	1		
	Α	L	max.	min.		in dry atmosphere	in water steam	
GMA.1B.025.RG	2.5	34	2.9	2.5			+140°C	
GMA.1B.030.RG	3.0	34	3.4	3.0				
GMA.1B.035.RG	3.5	34	3.9	3.5				
GMA.1B.040.RG	4.0	34	4.4	4.0	Silicone elastomer			
GMA.1B.045.RG	4.5	34	5.0	4.5	VMQ	-60°C, +200°C	+140 C	
GMA.1B.051.RG	5.1	34	5.6	5.1				
GMA.1B.057.RG	5.7	34	6.2	5.7				
GMA.1B.063.RG	6.3	34	7.0	6.3				

**Note:** The last letter «G» of the part number indicates a grey colour, see the adjacent table and replace letter «G» by the letter of the colour required. All dimensions are in millimeters

Reference	Colours
А	blue
В	white
G	grey
J	yellow
M	brown
N	black
R	red
S	orange
V	green

Note: the selection of pigments, which should remain stable at high temperature, is limited by the new regulations.


The selected solutions represent the best possible compromise.

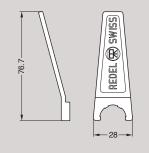


# **Tooling**

# **SOP.019.HN**

# Spanners with notch for securing the notched nut





Material: Black polyamide. For notched nut SLN.240.RG.

Material: Black polyamide


SOB.186.GN SOB.187.GN

# 30 - 0 20 -

Spanners for nut SLN.220R

Spanners for nut SKN.220R

# DPC.91.701.V Crimping tool




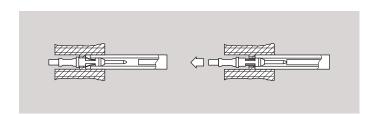
**SOE** Positioners for crimp contacts





**DCF** Automatic extraction tools for crimp contacts





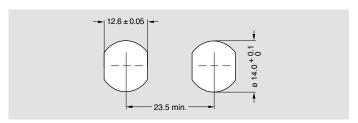
Configuration	Contact ø Conductor		Positioner part number		Selector No	Part number extractor	
Configuration	(mm)	AWG	Male contact	Female contact	Setting	Male contact	Female contact
M04	1.3	18-20	SOE.130.VC	SOE.130.VM	8-7	DCF.93.131.4LT	DCF.93.131.4LT
M06/M08	0.9	20-22-24	SOE.090.VC	SOE.090.VM	6-5-5	DCF.93.090.4LT	DCF.93.090.4LT
M10/M13	0.7	22-24-26	SOE.070.VC	SOE.070.VM	6-5-5	DCF.93.070.4LT	DCF.93.070.4LT
M16/M18/M22	0.5	28-30-32	SOE.050.VC	SOE.050.VM	4-3-3	DCF.91.050.2LT1)	DCF.91.050.2LT1)

Note: the variance in conductor stranding diameter for the minimum AWG is such that some can have a cross section which is not sufficient to guarantee crimping as per IEC 60352-2 standard. 1) With this extractor, the user must remove the insulator from the outer shell.



# Panel hole

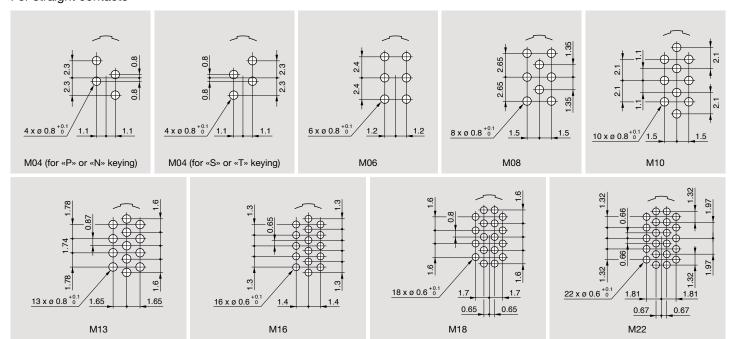
### For SL® and SK®



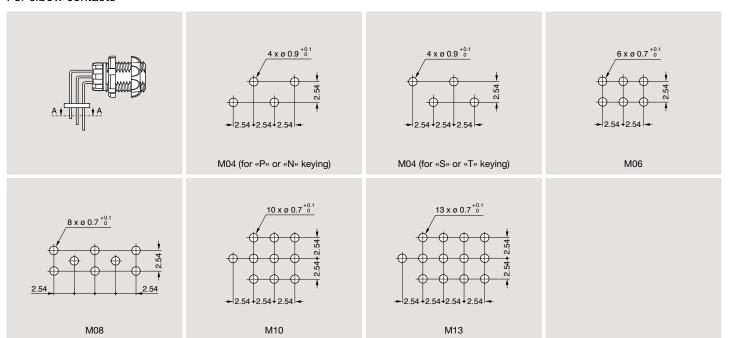
**Note:** Socket mounting nut torque = 1 Nm. All dimensions are in millimeters.

# PCB drilling pattern

# For straight contacts



# For elbow contacts

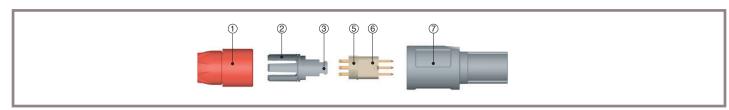


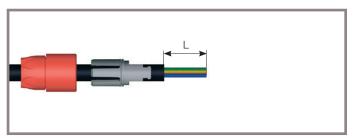
Note: all dimensions are in millimeters

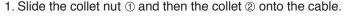


# Assembly instructions


### **Solder contacts / Crimp contacts**





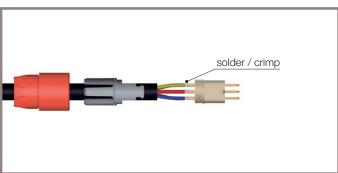



	Dimensions (mm)				
Configuration	Solder	contacts	Crimp contacts		
	L	T	L	Т	
M04	11.5	3.5	15.0	3.5	
M06, M08	13.0 3.0		15.0	3.5	
M10, M13	13.0	3.0	15.0	3.5	
M16 to M22	12.5	2.5	14.5	2.5	





2. Strip the cable according to the lengths given in the table. Tin the conductors.














3. Solder conductors into contacts, starting with the center contacts, making sure that neither solder nor flux gets onto the insulator or cable insulation.

Fix the appropriate positioner in the crimping tool. Set selector to the number corresponding to the conductor AWG as indicated on the positioner label. Fit conductor into contact and make sure it is visible through the inspection hole in the crimp barrel. Slide conductor-contact combination into the open crimping tool; make sure that the contact is fully pushed into the positioner. Close the tool. Remove from crimping tool and check that conductor is secure in contact and shows in inspection hole.

4. Slide the collet @ forward and locate both tags @ in the slots ⑤ on the insulator ⑥.

Push collet ② and insulator ⑥ assembly into the shell ⑦ whilst turning it to ensure that the tag 3 locates in the inside slot of the shell.

- 5. Slide collet nut ① over collet ② and tighten the collet nut ① to the maximum torque of 0.3 Nm.
  - Socket mounting nut torque = 1 Nm.



# **Technical tables**

# **Table of American Wire Gauge**

	Constr	Construction ø wire max		Wire section		
AWG	Strand	AWG/	(mm) (in)		(mm²)	(sq in)
	nb	strand	(111111)	(11111)		(34 111)
0	259	24	11.277	0.444	52.90	0.0820
1	817	30	9.702	0.382	41.40	0.0641
2	259	26	8.89	0.35	33.20	0.0514
4	133	25	6.9596	0.274	21.5925	0.0335
6	133	27	5.5118	0.217	13.5885	0.0211
8	168	30	4.4450	0.175	8.5127	0.0132
8	133	29	4.3942	0.173	8.6053	0.0133
10	105	30	3.3020	0.13	5.3204	0.0082
10	37	26	2.9210	0.115	4.7397	0.0073
10	1	10	2.6162	0.103	5.2614	0.0082
12	37	28	2.3114	0.091	2.9765	0.0046
12	19	25	2.3622	0.093	3.0847	0.0048
12 1)	7	20	2.5400	0.10	3.6321	0.0056
12	1	12	2.0828	0.082	3.3081	0.0051
14	41	30	2.0574	0.081	2.0775	0.0032
14	19	27	1.8542	0.073	1.9413	0.0030
14 1)	7	22	2.0828	0.082	2.2704	0.0035
14	1	14	1.6510	0.065	2.0820	0.0032
16 <sup>1)</sup>	65	34	1.5748	0.062	1.3072	0.0020
16	26	30	1.5748	0.062	1.3174	0.0020
16	19	29	1.4986	0.059	1.2293	0.0019
16 <sup>1)</sup>	7	24	1.5494	0.061	1.4330	0.0022
16	1	16	1.3208	0.052	1.3076	0.0020
18 <sup>1)</sup>	65	36	1.2700	0.05	0.8234	0.0013
18 <sup>1)</sup>	42	34	1.2700	0.05	0.8447	0.0013
18	19	30	1.3208	0.052	0.9627	0.0015
18	16	30	1.2954	0.051	0.8107	0.0013
18	7	26	1.2700	0.05	0.8967	0.0014
18	1	18	1.0414	0.041	0.8229	0.0013
20 1)	42	36	1.0160	0.04	0.5320	8.2x10 <sup>-4</sup>
20	19	32	1.0414	0.041	0.6162	0.0010
20	10	30	1.0160	0.04	0.5067	7.9x10 <sup>-4</sup>
20	7	28	0.9906	0.039	0.5631	8.7x10 <sup>-4</sup>
20	1	20	0.8382	0.033	0.5189	8.0x10 <sup>-4</sup>
22	19	34	0.8382	0.033	0.3821	5.9x10 <sup>-4</sup>
22	7	30	0.7874	0.031	0.3547	5.5x10 <sup>-4</sup>
22	1	22	0.6604	0.026	0.3243	5.0x10 <sup>-4</sup>
24 1)	42 19	40 36	0.6604 0.6858	0.026 0.027	0.2045 0.2407	3.2x10 <sup>-4</sup> 3.7x10 <sup>-4</sup>
24	7	32	0.6350	0.027	0.2407	3.7x10 <sup>-4</sup>
24	1	24	0.5588	0.025	0.2270	3.2x10 <sup>-4</sup>
26	19	38	0.5588	0.022	0.2047	2.4x10 <sup>-4</sup>
26	7	34	0.5080	0.022	0.1340	2.2x10 <sup>-4</sup>
26	1	26	0.4318	0.02	0.1281	2.0x10 <sup>-4</sup>
28 1)	19	40	0.4318	0.017	0.0925	1.4x10 <sup>-4</sup>
28	7	36	0.4064	0.017	0.0323	1.4x10 <sup>-4</sup>
28	1	28	0.3302	0.013	0.0804	1.2x10 <sup>-4</sup>
30	7	38	0.3302	0.013	0.0568	8.8x10 <sup>-5</sup>
30	1	30	0.2794	0.011	0.0507	7.9x10 <sup>-5</sup>
32	7	40	0.2794	0.011	0.0341	5.3x10 <sup>-5</sup>
32	1	32	0.2286	0.009	0.0324	5.0x10 <sup>-5</sup>
34	1	34	0.1693	0.007	0.0201	3.1x10 <sup>-5</sup>
36	1	36	0.127	0.005	0.0127	2.0x10 <sup>-5</sup>
38	1	38	0.1016	0.004	0.0081	1.3x10 <sup>-5</sup>
40	1	40	0.078	0.003	0.0049	7.5x10 <sup>-6</sup>
	<u> </u>		2.0.0	2.000	2.0010	

# Table of wire gauges according to IEC-60228 standard

Conductor no x o (mm)         Max ø (mm)         Max ø (in)         Section (mm²)         Section (sq in)           196x0.40         7.50         0.295         25.00         0.0387           7x2.14         6.10         0.240         25.00         0.0387           125x0.40         6.00         0.236         16.00         0.0248           7x1.72         4.90         0.192         16.00         0.0248           1x4.50         4.50         0.177         16.00         0.0248           80x0.40         4.70         0.155         10.00         0.0155           7x1.38         3.95         0.155         10.00         0.0155           1x3.60         3.60         0.141         10.00         0.0155           4x0.30         3.70         0.145         6.00         0.0093           7x1.50         3.15         0.124         6.00         0.0093           1x2.76         2.76         0.108         6.00         0.0093           56x0.30         2.80         0.110         4.00         0.0062           1x2.25         2.25         0.082         4.00         0.0062           1x2.25         2.25         0.084         2.50		,			
7x2.14         6.10         0.240         25.00         0.0387           125x0.40         6.00         0.236         16.00         0.0248           7x1.72         4.90         0.192         16.00         0.0248           1x4.50         4.50         0.177         16.00         0.0248           80x0.40         4.70         0.155         10.00         0.0155           7x1.38         3.95         0.155         10.00         0.0155           1x3.60         3.60         0.141         10.00         0.0155           4x0.30         3.70         0.145         6.00         0.0993           7x1.50         3.15         0.124         6.00         0.0993           1x2.76         2.76         0.108         6.00         0.0993           56x0.30         2.80         0.110         4.00         0.062           7x0.86         2.58         0.098         4.00         0.062           1x2.25         2.25         0.082         4.00         0.062           50x0.25         2.15         0.084         2.50         0.0038           1x1.78         1.78         0.070         2.50         0.0038           1x1.					
125x0.40         6.00         0.236         16.00         0.0248           7x1.72         4.90         0.192         16.00         0.0248           1x4.50         4.50         0.177         16.00         0.0248           80x0.40         4.70         0.155         10.00         0.0155           7x1.38         3.95         0.155         10.00         0.0155           1x3.60         3.60         0.141         10.00         0.0155           84x0.30         3.70         0.145         6.00         0.0993           7x1.50         3.15         0.124         6.00         0.0993           1x2.76         2.76         0.108         6.00         0.0993           56x0.30         2.80         0.110         4.00         0.0662           7x0.86         2.58         0.098         4.00         0.0662           1x2.25         2.25         0.082         4.00         0.0662           1x0.68         2.04         0.080         2.50         0.0038           1x1.78         1.78         0.070         2.50         0.0038           1x1.78         1.78         0.070         2.50         0.0038           1x	196x0.40	7.50	0.295	25.00	0.0387
7x1.72         4.90         0.192         16.00         0.0248           1x4.50         4.50         0.177         16.00         0.0248           80x0.40         4.70         0.155         10.00         0.0155           7x1.38         3.95         0.155         10.00         0.0155           1x3.60         3.60         0.141         10.00         0.0155           84x0.30         3.70         0.145         6.00         0.0093           7x1.50         3.15         0.124         6.00         0.0093           1x2.76         2.76         0.108         6.00         0.0093           56x0.30         2.80         0.110         4.00         0.0062           7x0.86         2.58         0.098         4.00         0.0062           1x2.25         2.25         0.082         4.00         0.0062           50x0.25         2.15         0.084         2.50         0.0038           7x0.68         2.04         0.080         2.50         0.0038           7x0.68         2.04         0.080         2.50         0.0038           7x0.68         2.04         0.080         2.50         0.0038           7x0.	7x2.14	6.10	0.240	25.00	0.0387
1x4.50         4.50         0.177         16.00         0.0248           80x0.40         4.70         0.155         10.00         0.0155           7x1.38         3.95         0.155         10.00         0.0155           1x3.60         3.60         0.141         10.00         0.0155           84x0.30         3.70         0.145         6.00         0.0093           7x1.50         3.15         0.124         6.00         0.0093           1x2.76         2.76         0.108         6.00         0.0093           56x0.30         2.80         0.110         4.00         0.0062           7x0.86         2.58         0.098         4.00         0.0062           1x2.25         2.25         0.082         4.00         0.0062           1x2.25         2.25         0.084         2.50         0.0038           7x0.68         2.04         0.080         2.50         0.0038           7x0.68	125x0.40	6.00	0.236	16.00	0.0248
80x0.40         4.70         0.155         10.00         0.0155           7x1.38         3.95         0.155         10.00         0.0155           1x3.60         3.60         0.141         10.00         0.0155           84x0.30         3.70         0.145         6.00         0.0093           7x1.50         3.15         0.124         6.00         0.0093           1x2.76         2.76         0.108         6.00         0.0093           56x0.30         2.80         0.110         4.00         0.0062           7x0.86         2.58         0.098         4.00         0.0062           1x2.25         2.25         0.082         4.00         0.0062           1x2.25         2.25         0.084         2.50         0.0038           7x0.68         2.04         0.080         2.50         0.0038           1x1.78         1.78         0.070         2.50         0.0038           7x0.68<	7x1.72	4.90	0.192	16.00	0.0248
7x1.38         3.95         0.155         10.00         0.0155           1x3.60         3.60         0.141         10.00         0.0155           84x0.30         3.70         0.145         6.00         0.0093           7x1.50         3.15         0.124         6.00         0.0093           1x2.76         2.76         0.108         6.00         0.0093           56x0.30         2.80         0.110         4.00         0.0062           7x0.86         2.58         0.098         4.00         0.0062           1x2.25         2.25         0.082         4.00         0.0062           50x0.25         2.15         0.084         2.50         0.0038           7x0.68         2.04         0.080         2.50         0.0038           1x1.78         1.78         0.070         2.50         0.0038           1x1.78         1.50         0.062         1.50         0.0023           1x1.4 <th>1x4.50</th> <th>4.50</th> <th>0.177</th> <th>16.00</th> <th>0.0248</th>	1x4.50	4.50	0.177	16.00	0.0248
1x3.60         3.60         0.141         10.00         0.0155           84x0.30         3.70         0.145         6.00         0.0093           7x1.50         3.15         0.124         6.00         0.0093           1x2.76         2.76         0.108         6.00         0.0093           56x0.30         2.80         0.110         4.00         0.0062           7x0.86         2.58         0.098         4.00         0.0062           1x2.25         2.25         0.082         4.00         0.0062           50x0.25         2.15         0.084         2.50         0.0038           7x0.68         2.04         0.080         2.50         0.0038           1x1.78         1.78         0.070         2.50         0.0038           1x1.78         1.50         0.062         1.50         0.0023           1x1.74 <th>80x0.40</th> <th>4.70</th> <th>0.155</th> <th>10.00</th> <th>0.0155</th>	80x0.40	4.70	0.155	10.00	0.0155
84x0.30         3.70         0.145         6.00         0.0093           7x1.50         3.15         0.124         6.00         0.0093           1x2.76         2.76         0.108         6.00         0.0093           56x0.30         2.80         0.110         4.00         0.0062           7x0.86         2.58         0.098         4.00         0.0062           1x2.25         2.25         0.082         4.00         0.0062           50x0.25         2.15         0.084         2.50         0.0038           7x0.68         2.04         0.080         2.50         0.0038           1x1.78         1.78         0.070         2.50         0.0038           1x1.4         1.40         0.062         1.50         0.0023           1x1.4	7x1.38	3.95	0.155	10.00	0.0155
7x1.50         3.15         0.124         6.00         0.0093           1x2.76         2.76         0.108         6.00         0.0093           56x0.30         2.80         0.110         4.00         0.0062           7x0.86         2.58         0.098         4.00         0.0062           1x2.25         2.25         0.082         4.00         0.0062           50x0.25         2.15         0.084         2.50         0.0038           7x0.68         2.04         0.080         2.50         0.0038           1x1.78         1.78         0.070         2.50         0.0038           1x1.78         1.50         0.062         1.50         0.0023           1x1.4         1.40         0.055         1.50         0.0023           1x1.4	1x3.60	3.60	0.141	10.00	0.0155
1x2.76         2.76         0.108         6.00         0.0093           56x0.30         2.80         0.110         4.00         0.0062           7x0.86         2.58         0.098         4.00         0.0062           1x2.25         2.25         0.082         4.00         0.0062           50x0.25         2.15         0.084         2.50         0.0038           7x0.68         2.04         0.080         2.50         0.0038           1x1.78         1.78         0.070         2.50         0.0038           30x0.25         1.60         0.062         1.50         0.0023           7x0.52         1.56         0.061         1.50         0.0023           1x1.4         1.40         0.055         1.50         0.0023           1x1.4         1.40         0.055         1.50         0.0023           32x0.20         1.35         0.053         1.00         0.0015           7x0.43         1.29         0.050         1.00         0.0015           42x0.15         1.20         0.047         0.75         0.0011           28x0.20         1.15         0.045         0.75         0.0011           1x1.0 <th>84x0.30</th> <th>3.70</th> <th>0.145</th> <th>6.00</th> <th>0.0093</th>	84x0.30	3.70	0.145	6.00	0.0093
56x0.30         2.80         0.110         4.00         0.0062           7x0.86         2.58         0.098         4.00         0.0062           1x2.25         2.25         0.082         4.00         0.0062           50x0.25         2.15         0.084         2.50         0.0038           7x0.68         2.04         0.080         2.50         0.0038           1x1.78         1.78         0.070         2.50         0.0038           30x0.25         1.60         0.062         1.50         0.0023           7x0.52         1.56         0.061         1.50         0.0023           1x1.4         1.40         0.055         1.50         0.0023           32x0.20         1.35         0.053         1.00         0.0015           7x0.43         1.29         0.050         1.00         0.0015           1x1.15         1.15         0.045         1.00         0.0015           42x0.15         1.20         0.047         0.75         0.0011           28x0.20         1.15         0.045         0.75         0.0011           1x1.0         1.00         0.039         0.75         0.0011           28x0.15 </th <th>7x1.50</th> <th>3.15</th> <th>0.124</th> <th>6.00</th> <th>0.0093</th>	7x1.50	3.15	0.124	6.00	0.0093
7x0.86         2.58         0.098         4.00         0.0062           1x2.25         2.25         0.082         4.00         0.0062           50x0.25         2.15         0.084         2.50         0.0038           7x0.68         2.04         0.080         2.50         0.0038           1x1.78         1.78         0.070         2.50         0.0038           30x0.25         1.60         0.062         1.50         0.0023           7x0.52         1.56         0.061         1.50         0.0023           1x1.4         1.40         0.055         1.50         0.0023           32x0.20         1.35         0.053         1.00         0.0015           7x0.43         1.29         0.050         1.00         0.0015           1x1.15         1.15         0.045         1.00         0.0015           42x0.15         1.20         0.047         0.75         0.0011           28x0.20         1.15         0.045         0.75         0.0011           1x1.0         1.00         0.039         0.75         0.0011           28x0.15         0.95         0.037         0.50         7.7x10-4           1x0.80<	1x2.76	2.76	0.108	6.00	0.0093
1x2.25         2.25         0.082         4.00         0.0062           50x0.25         2.15         0.084         2.50         0.0038           7x0.68         2.04         0.080         2.50         0.0038           1x1.78         1.78         0.070         2.50         0.0038           30x0.25         1.60         0.062         1.50         0.0023           7x0.52         1.56         0.061         1.50         0.0023           1x1.4         1.40         0.055         1.50         0.0023           32x0.20         1.35         0.053         1.00         0.0015           7x0.43         1.29         0.050         1.00         0.0015           1x1.15         1.15         0.045         1.00         0.0015           42x0.15         1.20         0.047         0.75         0.0011           28x0.20         1.15         0.045         0.75         0.0011           1x1.0         1.00         0.039         0.75         0.0011           28x0.15         0.95         0.037         0.50         7.7x10-4           1x0.80         0.80         0.031         0.50         7.7x10-4           1x0.6	56x0.30	2.80	0.110	4.00	0.0062
50x0.25         2.15         0.084         2.50         0.0038           7x0.68         2.04         0.080         2.50         0.0038           1x1.78         1.78         0.070         2.50         0.0038           30x0.25         1.60         0.062         1.50         0.0023           7x0.52         1.56         0.061         1.50         0.0023           1x1.4         1.40         0.055         1.50         0.0023           32x0.20         1.35         0.053         1.00         0.0015           7x0.43         1.29         0.050         1.00         0.0015           1x1.15         1.15         0.045         1.00         0.0015           42x0.15         1.20         0.047         0.75         0.0011           28x0.20         1.15         0.045         0.75         0.0011           1x1.0         1.00         0.039         0.75         0.0011           28x0.15         0.95         0.037         0.50         7.7x10-4           1x0.80         0.80         0.031         0.50         7.7x10-4           1x0.80         0.80         0.031         0.50         7.7x10-4           1x0	7x0.86	2.58	0.098	4.00	0.0062
7x0.68         2.04         0.080         2.50         0.0038           1x1.78         1.78         0.070         2.50         0.0038           30x0.25         1.60         0.062         1.50         0.0023           7x0.52         1.56         0.061         1.50         0.0023           1x1.4         1.40         0.055         1.50         0.0023           32x0.20         1.35         0.053         1.00         0.0015           7x0.43         1.29         0.050         1.00         0.0015           1x1.15         1.15         0.045         1.00         0.0015           42x0.15         1.20         0.047         0.75         0.0011           28x0.20         1.15         0.045         0.75         0.0011           1x1.0         1.00         0.039         0.75         0.0011           28x0.15         0.95         0.037         0.50         7.7x10-4           1x0.80         0.80         0.031         0.50         7.7x10-4           1x0.80         0.80         0.031         0.50         7.7x10-4           1x0.60         0.60         0.023         0.28         4.3x10-4           1x	1x2.25	2.25	0.082	4.00	0.0062
1x1.78         1.78         0.070         2.50         0.0038           30x0.25         1.60         0.062         1.50         0.0023           7x0.52         1.56         0.061         1.50         0.0023           1x1.4         1.40         0.055         1.50         0.0023           32x0.20         1.35         0.053         1.00         0.0015           7x0.43         1.29         0.050         1.00         0.0015           1x1.15         1.15         0.045         1.00         0.0015           42x0.15         1.20         0.047         0.75         0.0011           28x0.20         1.15         0.045         0.75         0.0011           1x1.0         1.00         0.039         0.75         0.0011           28x0.15         0.95         0.037         0.50         7.7x10-4           16x0.20         0.90         0.035         0.50         7.7x10-4           1x0.80         0.80         0.031         0.50         7.7x10-4           1x0.60         0.60         0.023         0.28         4.3x10-4           1x0.60         0.65         0.023         0.28         4.3x10-4 <td< th=""><th>50x0.25</th><th>2.15</th><th>0.084</th><th>2.50</th><th>0.0038</th></td<>	50x0.25	2.15	0.084	2.50	0.0038
30x0.25         1.60         0.062         1.50         0.0023           7x0.52         1.56         0.061         1.50         0.0023           1x1.4         1.40         0.055         1.50         0.0023           32x0.20         1.35         0.053         1.00         0.0015           7x0.43         1.29         0.050         1.00         0.0015           1x1.15         1.15         0.045         1.00         0.0015           42x0.15         1.20         0.047         0.75         0.0011           28x0.20         1.15         0.045         0.75         0.0011           1x1.0         1.00         0.039         0.75         0.0011           28x0.15         0.95         0.037         0.50         7.7x10-4           1x0.80         0.80         0.031         0.50         7.7x10-4           1x0.80         0.80         0.031         0.50         7.7x10-4           1x0.60         0.60         0.023         0.28         4.3x10-4           1x0.60         0.60         0.023         0.28         4.3x10-4           1x0.20         0.65         0.023         0.22         3.4x10-4 <t< th=""><th>7x0.68</th><th>2.04</th><th>0.080</th><th>2.50</th><th>0.0038</th></t<>	7x0.68	2.04	0.080	2.50	0.0038
7x0.52         1.56         0.061         1.50         0.0023           1x1.4         1.40         0.055         1.50         0.0023           32x0.20         1.35         0.053         1.00         0.0015           7x0.43         1.29         0.050         1.00         0.0015           1x1.15         1.15         0.045         1.00         0.0015           42x0.15         1.20         0.047         0.75         0.0011           28x0.20         1.15         0.045         0.75         0.0011           1x1.0         1.00         0.039         0.75         0.0011           28x0.15         0.95         0.037         0.50         7.7x10-4           1x0.80         0.80         0.031         0.50         7.7x10-4           1x0.80         0.80         0.031         0.50         7.7x10-4           1x0.60         0.60         0.023         0.28         4.3x10-4           1x0.60         0.60         0.023         0.28         4.3x10-4           1x0.20         0.65         0.023         0.22         3.4x10-4           1x0.20         0.65         0.023         0.22         3.4x10-4           <	1x1.78	1.78	0.070	2.50	0.0038
1x1.4         1.40         0.055         1.50         0.0023           32x0.20         1.35         0.053         1.00         0.0015           7x0.43         1.29         0.050         1.00         0.0015           1x1.15         1.15         0.045         1.00         0.0015           42x0.15         1.20         0.047         0.75         0.0011           28x0.20         1.15         0.045         0.75         0.0011           1x1.0         1.00         0.039         0.75         0.0011           28x0.15         0.95         0.037         0.50         7.7x10-4           1x0.80         0.80         0.031         0.50         7.7x10-4           1x0.80         0.80         0.031         0.50         7.7x10-4           7x0.25         0.75         0.029         0.34         5.2x10-4           1x0.60         0.60         0.023         0.28         4.3x10-4           14x0.15         0.75         0.029         0.25         3.8x10-4           7x0.20         0.65         0.023         0.22         3.4x10-4           14x0.10         0.40         0.015         0.11         1.7x10-4	30x0.25	1.60	0.062	1.50	0.0023
32x0.20         1.35         0.053         1.00         0.0015           7x0.43         1.29         0.050         1.00         0.0015           1x1.15         1.15         0.045         1.00         0.0015           42x0.15         1.20         0.047         0.75         0.0011           28x0.20         1.15         0.045         0.75         0.0011           1x1.0         1.00         0.039         0.75         0.0011           28x0.15         0.95         0.037         0.50         7.7x10-4           16x0.20         0.90         0.035         0.50         7.7x10-4           1x0.80         0.80         0.031         0.50         7.7x10-4           7x0.25         0.75         0.029         0.34         5.2x10-4           1x0.60         0.60         0.023         0.28         4.3x10-4           14x0.15         0.75         0.029         0.25         3.8x10-4           7x0.20         0.65         0.023         0.22         3.4x10-4           18x0.10         0.40         0.015         0.11         1.7x10-4           21x0.07         0.40         0.015         0.09         1.3x10-4	7x0.52	1.56	0.061	1.50	0.0023
7x0.43         1.29         0.050         1.00         0.0015           1x1.15         1.15         0.045         1.00         0.0015           42x0.15         1.20         0.047         0.75         0.0011           28x0.20         1.15         0.045         0.75         0.0011           1x1.0         1.00         0.039         0.75         0.0011           28x0.15         0.95         0.037         0.50         7.7x10-4           16x0.20         0.90         0.035         0.50         7.7x10-4           1x0.80         0.80         0.031         0.50         7.7x10-4           7x0.25         0.75         0.029         0.34         5.2x10-4           1x0.60         0.60         0.023         0.28         4.3x10-4           14x0.15         0.75         0.029         0.25         3.8x10-4           7x0.20         0.65         0.023         0.22         3.4x10-4           18x0.10         0.50         0.019         0.14         2.1x10-4           14x0.15         0.40         0.015         0.11         1.7x10-4           12x0.07         0.40         0.015         0.09         1.3x10-4 <th>1x1.4</th> <th>1.40</th> <th>0.055</th> <th>1.50</th> <th>0.0023</th>	1x1.4	1.40	0.055	1.50	0.0023
1x1.15         1.15         0.045         1.00         0.0015           42x0.15         1.20         0.047         0.75         0.0011           28x0.20         1.15         0.045         0.75         0.0011           1x1.0         1.00         0.039         0.75         0.0011           28x0.15         0.95         0.037         0.50         7.7x10-4           16x0.20         0.90         0.035         0.50         7.7x10-4           1x0.80         0.80         0.031         0.50         7.7x10-4           7x0.25         0.75         0.029         0.34         5.2x10-4           1x0.60         0.60         0.023         0.28         4.3x10-4           14x0.15         0.75         0.029         0.25         3.8x10-4           7x0.20         0.65         0.023         0.22         3.4x10-4           18x0.10         0.50         0.019         0.14         2.1x10-4           14x0.15         0.40         0.015         0.11         1.7x10-4           12x0.07         0.40         0.015         0.09         1.3x10-4	32x0.20	1.35	0.053	1.00	0.0015
42x0.15         1.20         0.047         0.75         0.0011           28x0.20         1.15         0.045         0.75         0.0011           1x1.0         1.00         0.039         0.75         0.0011           28x0.15         0.95         0.037         0.50         7.7x10-4           16x0.20         0.90         0.035         0.50         7.7x10-4           1x0.80         0.80         0.031         0.50         7.7x10-4           7x0.25         0.75         0.029         0.34         5.2x10-4           1x0.60         0.60         0.023         0.28         4.3x10-4           14x0.15         0.75         0.029         0.25         3.8x10-4           7x0.20         0.65         0.023         0.22         3.4x10-4           18x0.10         0.50         0.019         0.14         2.1x10-4           14x0.10         0.40         0.015         0.11         1.7x10-4           21x0.07         0.40         0.015         0.09         1.3x10-4	7x0.43	1.29	0.050	1.00	0.0015
28x0.20         1.15         0.045         0.75         0.0011           1x1.0         1.00         0.039         0.75         0.0011           28x0.15         0.95         0.037         0.50         7.7x10-4           16x0.20         0.90         0.035         0.50         7.7x10-4           1x0.80         0.80         0.031         0.50         7.7x10-4           7x0.25         0.75         0.029         0.34         5.2x10-4           1x0.60         0.60         0.023         0.28         4.3x10-4           14x0.15         0.75         0.029         0.25         3.8x10-4           7x0.20         0.65         0.023         0.22         3.4x10-4           18x0.10         0.50         0.019         0.14         2.1x10-4           14x0.10         0.40         0.015         0.11         1.7x10-4           21x0.07         0.40         0.015         0.09         1.3x10-4	1x1.15	1.15	0.045	1.00	0.0015
1x1.0         1.00         0.039         0.75         0.0011           28x0.15         0.95         0.037         0.50         7.7x10-4           16x0.20         0.90         0.035         0.50         7.7x10-4           1x0.80         0.80         0.031         0.50         7.7x10-4           7x0.25         0.75         0.029         0.34         5.2x10-4           1x0.60         0.60         0.023         0.28         4.3x10-4           14x0.15         0.75         0.029         0.25         3.8x10-4           7x0.20         0.65         0.023         0.22         3.4x10-4           18x0.10         0.50         0.019         0.14         2.1x10-4           14x0.10         0.40         0.015         0.11         1.7x10-4           21x0.07         0.40         0.015         0.09         1.3x10-4	42x0.15	1.20	0.047	0.75	0.0011
28x0.15         0.95         0.037         0.50         7.7x10-4           16x0.20         0.90         0.035         0.50         7.7x10-4           1x0.80         0.80         0.031         0.50         7.7x10-4           7x0.25         0.75         0.029         0.34         5.2x10-4           1x0.60         0.60         0.023         0.28         4.3x10-4           14x0.15         0.75         0.029         0.25         3.8x10-4           7x0.20         0.65         0.023         0.22         3.4x10-4           18x0.10         0.50         0.019         0.14         2.1x10-4           14x0.10         0.40         0.015         0.11         1.7x10-4           21x0.07         0.40         0.015         0.09         1.3x10-4	28x0.20	1.15	0.045	0.75	0.0011
16x0.20         0.90         0.035         0.50         7.7x10-4           1x0.80         0.80         0.031         0.50         7.7x10-4           7x0.25         0.75         0.029         0.34         5.2x10-4           1x0.60         0.60         0.023         0.28         4.3x10-4           14x0.15         0.75         0.029         0.25         3.8x10-4           7x0.20         0.65         0.023         0.22         3.4x10-4           18x0.10         0.50         0.019         0.14         2.1x10-4           14x0.10         0.40         0.015         0.11         1.7x10-4           21x0.07         0.40         0.015         0.09         1.3x10-4	1x1.0	1.00	0.039	0.75	0.0011
1x0.80         0.80         0.031         0.50         7.7x10-4           7x0.25         0.75         0.029         0.34         5.2x10-4           1x0.60         0.60         0.023         0.28         4.3x10-4           14x0.15         0.75         0.029         0.25         3.8x10-4           7x0.20         0.65         0.023         0.22         3.4x10-4           18x0.10         0.50         0.019         0.14         2.1x10-4           14x0.10         0.40         0.015         0.11         1.7x10-4           21x0.07         0.40         0.015         0.09         1.3x10-4	28x0.15	0.95	0.037	0.50	7.7x10 <sup>-4</sup>
7x0.25         0.75         0.029         0.34         5.2x10 <sup>-4</sup> 1x0.60         0.60         0.023         0.28         4.3x10 <sup>-4</sup> 14x0.15         0.75         0.029         0.25         3.8x10 <sup>-4</sup> 7x0.20         0.65         0.023         0.22         3.4x10 <sup>-4</sup> 18x0.10         0.50         0.019         0.14         2.1x10 <sup>-4</sup> 14x0.10         0.40         0.015         0.11         1.7x10 <sup>-4</sup> 21x0.07         0.40         0.015         0.09         1.3x10 <sup>-4</sup>	16x0.20	0.90	0.035	0.50	7.7x10 <sup>-4</sup>
1x0.60         0.60         0.023         0.28         4.3x10 <sup>-4</sup> 14x0.15         0.75         0.029         0.25         3.8x10 <sup>-4</sup> 7x0.20         0.65         0.023         0.22         3.4x10 <sup>-4</sup> 18x0.10         0.50         0.019         0.14         2.1x10 <sup>-4</sup> 14x0.10         0.40         0.015         0.11         1.7x10 <sup>-4</sup> 21x0.07         0.40         0.015         0.09         1.3x10 <sup>-4</sup>	1x0.80	0.80	0.031	0.50	7.7x10 <sup>-4</sup>
14x0.15         0.75         0.029         0.25         3.8x10 <sup>-4</sup> 7x0.20         0.65         0.023         0.22         3.4x10 <sup>-4</sup> 18x0.10         0.50         0.019         0.14         2.1x10 <sup>-4</sup> 14x0.10         0.40         0.015         0.11         1.7x10 <sup>-4</sup> 21x0.07         0.40         0.015         0.09         1.3x10 <sup>-4</sup>	7x0.25	0.75	0.029	0.34	5.2x10 <sup>-4</sup>
7x0.20         0.65         0.023         0.22         3.4x10-4           18x0.10         0.50         0.019         0.14         2.1x10-4           14x0.10         0.40         0.015         0.11         1.7x10-4           21x0.07         0.40         0.015         0.09         1.3x10-4	1x0.60	0.60	0.023	0.28	4.3x10 <sup>-4</sup>
18x0.10         0.50         0.019         0.14         2.1x10 <sup>-4</sup> 14x0.10         0.40         0.015         0.11         1.7x10 <sup>-4</sup> 21x0.07         0.40         0.015         0.09         1.3x10 <sup>-4</sup>	14x0.15	0.75	0.029	0.25	3.8x10 <sup>-4</sup>
14x0.10         0.40         0.015         0.11         1.7x10-4           21x0.07         0.40         0.015         0.09         1.3x10-4	7x0.20	0.65	0.023	0.22	3.4x10 <sup>-4</sup>
21x0.07 0.40 0.015 0.09 1.3x10 <sup>-4</sup>	18x0.10	0.50	0.019	0.14	2.1x10 <sup>-4</sup>
	14x0.10	0.40	0.015	0.11	1.7x10 <sup>-4</sup>
14x0.10 0.40 0.015 0.09 1.3x10 <sup>-4</sup>	21x0.07	0.40	0.015	0.09	1.3x10 <sup>-4</sup>
	14x0.10	0.40	0.015	0.09	1.3x10 <sup>-4</sup>

Note: 1) not included in the standard

# **Product safety notice**

PLEASE READ AND FOLLOW ALL INSTUCTIONS CAREFULLY AND CONSULT ALL RELEVENT NATIONAL AND INTERNATIONAL SAFETY REGULATIONS FOR YOUR APPLICATION.
IMPROPER HANDLING, CABLE ASSEMBLY, OR WRONG USE OF CONNECTORS CAN RESULT IN HAZARDOUS SITUATIONS.

## 1. SHOCK AND FIRE HAZARD

Incorrect wiring, the use of damaged components, presence of foreign objects (such as metal debris), and / or residue (such as cleaning fluids), can result in short circuits, overheating, and / or risk of electric shock.

Mated components should never be disconnected while live as this may result in an exposed electric arc and local overheating, resulting in possible damage to components.

### 2. HANDLING

Connectors and their components should be visually inspected for damage prior to installation and assembly. Suspect components should be rejected or returned to the factory for verification.

Connector assembly and installation should only be carried out by properly trained personnel. Proper tools must be used during installation and / or assembly in order to obtain safe and reliable performance.

### 3. USE

Connectors with exposed contacts should never be live (or on the current supply side of a circuit). Under general conditions voltages above 30 VAC and 42 VDC are considered hazardous and proper measures should be taken to eliminate all risk of transmission of such voltages to any exposed metal part of the connector.

# 4. TEST AND OPERATING VOLTAGES

The maximum admissible operating voltage depends upon the national or international standards in force for the application in question. Air and creepage distances impact the operating voltage; reference values are indicated in the catalog however these may be influenced by PC board design and / or wiring harnesses.

The test voltage indicated in the catalog is 75% of the mean breakdown voltage; the test is applied at 500 V/s and the test duration is 1 minute.

# 5. CE MARKING C €

CE marking ( means that the appliance or equipment bearing it complies with the protection requirements of one or several European safety directives.

CE marking ( e applies to complete products or equipment, but not to electromechanical components, such as connectors.

### 6. PRODUCT IMPROVEMENTS

The LEMO Group reserves the right to modify and improve to our products or specifications without providing prior notification.

# 7. 🛕 WARNING (Prop 65 State of California)

Proposition 65 requires businesses to provide warnings to Californians about significant exposures to chemicals that cause cancer, birth defects or other reproductive harm. LEMO products are exempt from proposition 65 warnings because they are manufactured, marketed, and sold solely for commercial and industrial use. For further information, please visit https://www.lemo.com/quality/LEMO-Prop-65-compliance-declaration.pdf.

### **Disclaimers**

LEMO works constantly to improve the quality of its products; the information and illustrations figuring in this document may therefore vary and are not binding. In any case, LEMO makes no specific warranty of merchantability, fitness for a particular purpose, third party components as such or included in assembly, non-infringement, title, accuracy, completeness, or security. The user is fully responsible for his products and applications using LEMO component.


In no event shall LEMO, its affiliates, officers, agents or employees be liable for any incidental, indirect, special or consequential damages in connection with the products or services provided by LEMO, including (without limitation) loss of profits or revenues, interruption of business, loss of use of the products or any associated equipment, materials, components or products, damages to associated equipment or in combination with other components, materials.

Reproduction of significant portions of LEMO information in LEMO data books or data sheets is permissible only if reproduction is without alteration and is accompanied by all associated warranties, conditions, limitations, and notices. LEMO is not responsible or liable for such altered documentation. Information of third parties may be subject to additional restrictions.

No reproduction or use without express permission of editorial or pictorial content, in any manner. LEMO SA reserves the right to modify and improve specifications, at all times, without any notification.

Notes

# **LEMO** complete product range



# **LEMO** HEADQUARTERS

**SWITZERLAND** LEMO SA

Chemin des Champs-Courbes 28 - P.O. Box 194 - CH-1024 Ecublens Tel. (+41 21) 695 16 00 - e-mail: info@lemo.com

### **LEMO** SUBSIDIARIES

LEMO Elektronik GesmbH Lemböckgasse 49/E6-3 1230 Wien Tel: +43 1 914 23 20 0 Fax:+43 1 914 23 20 11

salesAT@lemo.com

**BRAZIL** LEMO Latin America Ltda Av. Dr. Adhemar de Barros, 566 – Sala 1407, Vila Adyana CEP: 12245-011

São José dos Campos - SP - Brazil Tel: +55 11 94242 4293

info-la@lemo.com

CANADA **LEMO Canada Inc** 

44 East Beaver Creek Road, unit 20 Richmond Hill, Ontario L4B 1G8 Tel: +1 905 889 56 78 Fax: +1 905 889 49 70 info-canada@lemo.com

CHINA / HONG KONG LEMO Electronics (Shanghai) Co., Ltd

First Floor, Block E, 18 Jindian Road, Pudong Shanghai, China, 201206 Tel: +86 21 5899 7721 Fax: +86 21 5899 7727 cn.sales@lemo.com

**DENMARK LEMO Denmark A/S** Mandal Allé 16A

5500 Middelfart Tel: +45 45 20 44 00 Fax: +45 45 20 44 01 info-dk@lemo.com

FRANCE LEMO France Sàrl

24/28 Avenue Graham Bell Bâtiment Balthus 4
Bussy Saint Georges
77607 Marne la Vallée Cedex 3
Tel: +33 1 60 94 60 94
Fax: +33 1 60 94 60 90 info-fr@lemo.com

**GERMANY LEMO Elektronik GmbH** 

Hanns-Schwindt-Str. 6 81829 München Tel: +49 89 42 77 03 Fax: +49 89 420 21 92 info@lemo.de

**HUNGARY REDEL Elektronika Kft** Nagysándor József u. 6-12 1201 Budapest

Tel: +36 1 421 47 10 Fax: +36 1 421 47 57

info-hu@lemo.com

LEMO Italia srl Viale Lunigiana 25 20125 Milano Tel: +39 02 66 71 10 46

Fax: +39 02 37 90 80 46 sales.it@lemo.com

LEMO Japan Ltd 2-7-22, Mita, Minato-ku, Tokyo, 108-0073 Tel: +81 3 54 46 55 10 Fax: +81 3 54 46 55 11 info-jp@lemo.com

NETHERLANDS / BELGIUM LEMO Connectors Nederland B.V.

Jacques Meuwissenweg 6 2031 AD Haarlem Tel. +31 23 206 07 01 info-nl@lemo.com

NORWAY / ICELAND LEMO Norway A/S

Soerumsandvegen 69 1920 Soerumsand Tel: +47 22 91 70 40 Fax: +47 22 91 70 41 info-no@lemo.com

SINGAPORE LEMO Asia Pte Ltd

4 Leng Kee Road, #06-09 SiS Building Singapore 159088 Tel: +65 6476 0672 Fax: +65 6474 0672 sg.sales@lemo.com

SPAIN / PORTUGAL **IBERLEMO SAU** 

Brasil, 45, 08402 Granollers Barcelona Tel: +34 93 860 44 20 Fax: +34 93 879 10 77 info-es@lemo.com

SWEDEN / FINLAND LEMO Nordic AB

Gunnebogatan 30, Box 8201 163 08 Spånga Tel: +46 8 635 60 60 Fax: +46 8 635 60 61 info-se@lemo.com

**SWITZERLAND** LEMO Verkauf AG Grundstrasse 22 B,

6343 Rotkreuz Tel: +41 41 790 49 40 ch.sales@lemo.com

TAIWAN TAOYUAN TAIWAN

Tel: +886 967 132 824 speng@lemo.com

UNITED ARAB EMIRATES LEMO Middle East Connectors LLC Concorde Tower 11th Floor, Office 1102, Dubai Media City, P.O. Box 449849 Dubai, United Arab Emirates Tel: +971 4 568 1904 info-me@lemo.com

**UNITED KINGDOM** LEMO UK Ltd

12-20 North Street, Worthing, West Sussex, BN11 1DU Tel: +44 1903 23 45 43 lemouk@lemo.com

**LEMO USA Inc** P.O. Box 2408
Rohnert Park, CA 94927-2408
Tel: +1 707 578 88 11
+1 800 444 53 66
Fax: +1 707 578 08 69 info-US@lemo.com

subject to change, printed in Switzerland, Data 8 .P0314, SP.

# **LEMO** DISTRIBUTORS

ARGENTINA, AUSTRALIA, BRAZIL, CHILE, COLOMBIA, CZECH REPUBLIC, GREECE, INDIA, ISRAEL, NEW ZEALAND, PERU, POLAND, RUSSIA, SOUTH AFRICA, SOUTH KOREA, TURKEY, UKRAINE

