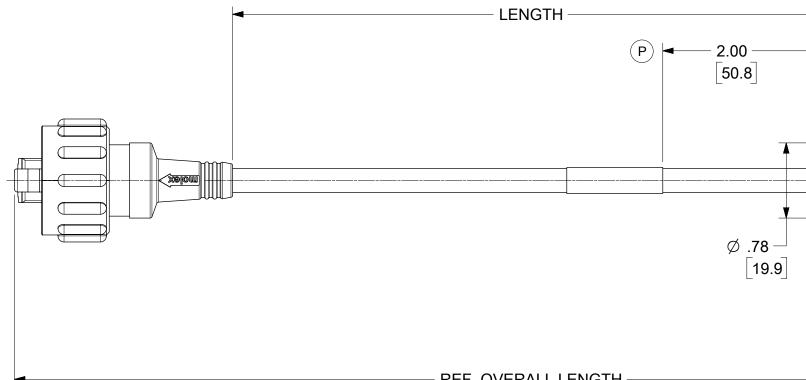
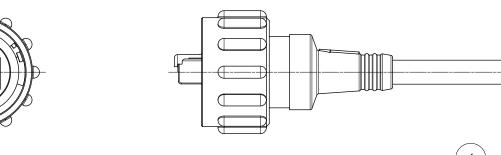
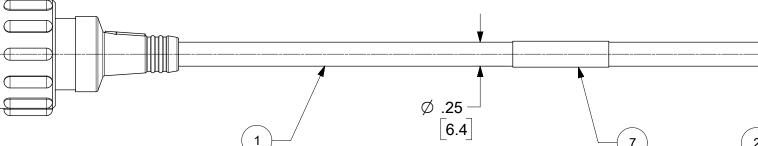
12 11 10 9	8 7 6	5 4 3	2 1
MATERIAL NO. LENGTH REF. OVERALL LENGTH MATERIAL NO. L	ENGTH REF. OVERALL LENGTH		
	5 FT 0 IN (4.6M) 15 FT 4.6 IN (4.69M)		
	6 FT 0 IN (4.9M) 16 FT 4.6 IN (4.99M) 0 FT 0 IN (6.1M) 20 FT 4.6 IN (6.21M)		
	1 FT 0 IN (6.4M) 21 FT 4.6 IN (6.52M)		
	0 FT 0 IN (9.1M) 30 FT 4.6 IN (9.26M)		
	0 FT 0 IN (15.2M) 50FT 4.6 IN (15.35M) 00 FT 0 IN (20, 4M) 100FT 4.6 IN (20, 60M)		
847021012 12 FT 0 IN (3.7M) 12 FT 4.6 IN (3.77M) 847021100 1	00 FT 0 IN (30.4M) 100FT 4.6 IN (30.60M)		
	LENGTH	>	
G	(P) 2.00	2.28 TYP 57.9]	
		Ø 1.28 [32.5]	
	¥		
F	Ø .78		F
	∅.78 — [19.9]		· · · · · · · · · · · · · · · · · · ·
		 .70 → 17.9 	
	REF. OVERALL LENGTH	──	
		\frown	
E		5 6	E
	Ø .25 – [6.4]		
D		2) (3) /	
			RJ45 FACE VIEW
P		<u>(4)</u>	TYP. BOTH ENDS SCALE: 2X
NOTES:			
1. MATERIAL: AS NOTED			
2. FINISH: AS NOTED 3. ELECTRICAL:		P2	
VOLTAGE: 125V			WHITE-ORANGE 1 ORANGE 2
CURRENT: 1.5A			WHITE-GREEN 3
4. TEMP RATING: -20°C TO +80°C		4	BLUE 4
5. PROTECTION: IP67 (WHEN MATED) 6. MATES WITH STANDARD & BAYONET			WHITE-BLUE 5
STYLE RJ-45 JACK ASSEMBLIES.			GREEN 6 WHITE-BROWN 7
7. ASSEMBLY IS ROHS COMPLIANT			BROWN 8
8. ALL DIMS ARE FOR REFERENCE UNLESS			WIRE DIAGRAM
TOLERANCED OR NOTED OTHERWISE	P		(TIA/EIA 568B)
	CABLE LENGTH TOLERANCES	FUNCTIONAL THIS DRAWING CONTAINS INFORMATION THAT IS PROPRIETARY TO MOLEX ELECTR SYMBOLS DIMENSION UNITS SCALE CURRENT REV DESC: REDRAW TO NX, UPI	RONIC TECHNOLOGIES, LLC AND SHOULD NOT BE USED WITHOUT WRITTEN PERMISSION
7 WRAP LABEL VINYL BLACK/YELLOW		TATE 0 INCH/MM 1:1	TOLS molex
6 RJ-45 PLUG, SHIELDED PER VENDOR SPEC GOLD PL. CONTACTS		GENERAL TOLERANCES (UNLESS SPECIFIED)	
5 GASKET SEAL NITRILE BLACK	9 - 1.8M [3 - 6FT]: +55.6mm-0 [+2.19in-0]		RJ45 CORD ASSEMBLY MALE BAYONET DBL ENDED, INDUSTRIAL
4 RJ-45 COUPLING RING PBT BLACK		$\frac{\nabla P}{2} = 0 \frac{4 \text{ PLACES } \pm}{3 \text{ PLACES } \pm} \frac{1}{2} \text{ DRWN: RSTONE} 20$	D20/09/21 ETHERNET
3 RJ-45 HOLDER PBT BLACK 2 OVERMOLD BODY TBC BLACK	7.3-14.6M [24 - 48FT]: +317.5mm-0 [+12.50in-0]	SYMBOLS 2 PLACES ± ± ± APPR: BWOODMAN 20	020/10/20 PRODUCT CUSTOMER DRAWING
A 2 OVERMOLD BODY TPC P BLACK 1 #24-4 ENET CBL CAT 6 PVC JACKET GRAY	14.6 - 30.5M [48-100FT]: +622.3mm-0 [+24.50in-0]	1 PLACE ± ± INITIAL REVISION:	DOCUMENT NUMBER DOC TYPE DOC PART REVISION
	OVER 30M [100FT] +2% OF FINISHED LENGTH		D03/12/18 SD-84702-001 PSD 001 P
ITEM DESCRIPTION MATERIAL DESCRIPTION		DRAFT WHERE APPLICABLE THIRD ANGLE PROJECTION DRAWING	SERIES MATERIAL NUMBER CUSTOMER SHEET NUMBER
ITEM DESCRIPTION MATERIAL DESCRIPTION DOCUMENT STATUS P1 RELEASE DATE 2020/10/24 14:33:07 PORT Equippemented-based - 12 11 10 9		DRAFT WHERE APPLICABLE THIRD ANGLE PROJECTION DRAWING S	SERIES MATERIAL NUMBER CUSTOMER SHEET NUMBER 4702 SEE MAT NO. CHART GENERAL MARKET 1 OF 1 2 1







-							
	7	WRAP LABEL	VINYL	BLACK/YELLOW			
	6	RJ-45 PLUG, SHIELDED	PER VENDOR SPEC	GOLD PL. CONTACTS			
	5	GASKET SEAL	NITRILE	BLACK			
	4	RJ-45 COUPLING RING	PBT	BLACK			
	3	RJ-45 HOLDER	PBT	BLACK			
	2	OVERMOLD BODY	TPC P	BLACK			
	1	#24-4 ENET CBL CAT 6	PVC JACKET	GRAY			
	ITEM	DESCRIPTION	MATERIAL	DESCRIPTION			