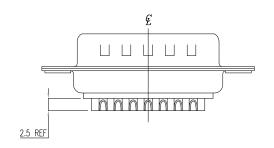
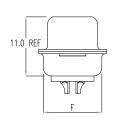


DIMENSIONS(mm)						
SIZE	A <sup>+0.39</sup>	B <sup>+0.25</sup> <sub>-0.25</sub>	C+0.25	D <sub>-0.34</sub> +0.25	E <sup>+0.38</sup>	F <sup>+0.25</sup> <sub>-0.25</sub>
9	30.81	24.99	16.92	8.36	12.55	10.80
15	39.19	33.32	25.25	8.36	12.55	10.80
25	53.04	47.04	38.96	8.36	12.55	10.80
37	69.32	63.50	55.42	8.36	12.55	10.80
50	67.00	61.10	52.80	11.26	15.40	13.30

# WILL ACCEPT 26-20 AWG WIRE





### MATERIAL:

SHELL: NICKEL OR TIN PLATED STEEL

INSULATOR: PA6T, UL 94 V-0

PROCESS TEMP.: 260°C

CONTACT: BRASS

# **ELECTRICAL**:

CURRENT RATING: 5 AMPS

CONTACT RESISTANCE: 15 mOhms Max.

INSULATION RESISTANCE: 1.000 MOhms min.

VOLTAGE: 500VAC FOR 1 MINUTE

TEMPERATURE: -55° C TO 125° C

UNITS = mm

#### 172-EYY-10YRYY1 **SERIES POSITIONS** E09 E15 E25 E37 E50 **GENDER** 1 = MALE TERMINATION 0 = SOLDER CUP SHELL PLATING 2 = TIN (N/A FOR HW "01" / "02" / "03") 3 = NICKEL (GROUND INDENTS) Rohs Compliant HARDWARE OPTIONS 00 = NO HARDWARE 01 = .098" CLINCH NUT (SOLDER SIDE) 02 = .236" CLINCH NUT (SOLDER SIDE) 03 = .236" CLINCH NUT (MATING SIDE) 05 = .237" 4-40 BOARD LOCK 91 = .237" 4-40 SPACER/ BOARD LOCK PLATING OPTIONS 1 = GOLD FLASH

# DO NOT SCALE FROM DRAWING



THESE DRAWINGS AND SPECIFICATIONS ARE THE PROPERTY OF NorComp AND SHALL NOT BE REPRODUCED, COPIED OR USED AS THE BASIS FOR THE MANUFACTURE OF SALE OF APPARATUS WITHOUT WRITTEN PERMISSION.

 $2 = 30\mu'' GOLD$ 

DATE:
PAM JENKINS
11-28-05

SCALE: SHEET OF REV

15

NorComp

DWG NO. 172-EYY-10YRYY1

NTS

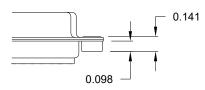
# RoHS COMPLIANT

# **TOLERANCE**:

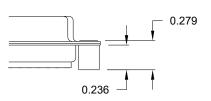
ALL DIMENSIONS ARE ±0.010

## ALL CLINCH-NUTS ARE 4-40 INTERNAL THREADS

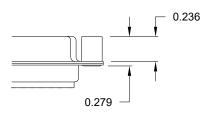
01X ..... 0.098" (SOLDER SIDE)



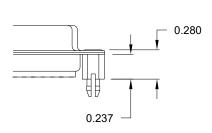
02X ..... 0.236" (SOLDER SIDE)



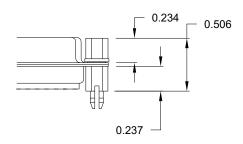
03X..... 0.236" (MATING SIDE)



05X ..... 0.237" (SOLDER SIDE)



91X ..... 0.237" (SOLDER SIDE)



NOTE: 4-40 FEMALE SCREW LOCK IS REMOVABLE

UNITS = INCH

DO NOT SCALE FROM DRAWING



THESE DRAWINGS AND SPECIFICATIONS ARE THE PROPERTY OF NOrComp AND SHALL NOT BE REPRODUCED, COPIED OR USED AS THE BASIS FOR THE MANUFACTURE OF SALE OF APPARATUS WITHOUT WRITTEN PERMISSION.

PAM JENKINS DATE:
11-28-05

REV

15

NorComp

NTS 2 2

DWG NO. 172-EYY-10YRYY1

SHEET

SCALE:

ROHS COMPLIANT