

# 100 mA Fixed Constant-Current Linear LED Driver

#### Features

- 100 mA ±5% Constant-Current Driver
- Built-In Reverse Polarity Protection
- Dimmable via PWM Supply
- Overtemperature Protection
- · Tab Ground allows Direct Heatsinking to Chassis
- 90V Maximum Rating for Transient Immunity

#### Applications

- · Flashlights
- Specialty Lighting
- Low-Voltage Signage
- Low-Voltage Lighting

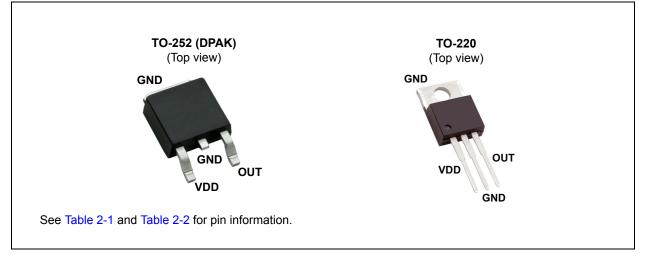
#### **General Description**

The CL6 is a fixed-current linear regulator designed for driving high-brightness LEDs at 100 mA from nominal 12V, 24V and 48V power supplies. With a maximum rating of 90V, it is able to withstand transients without the need for additional transient protection circuitry.

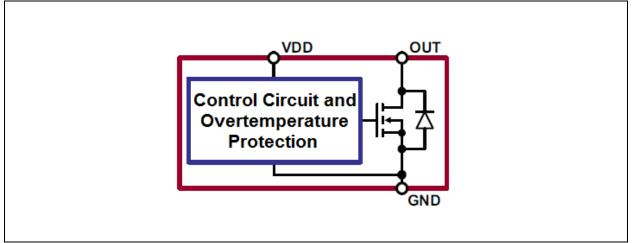
The CL6 is offered in both TO-252 (D-PAK) and TO-220 packages. The tab on the TO-220 is ground, allowing heatsinking directly to a chassis without the need for electrically insulating spacers.

Overtemperature protection circuitry shuts off the LED current when the die temperature reaches 135°C (typical). Full LED current resumes when the die temperature falls below 105°C (typical).

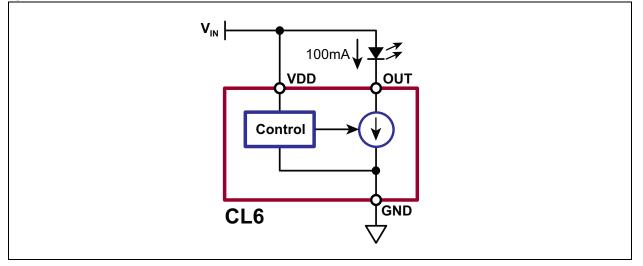
#### Package Types



# **Functional Block Diagram**



# **Typical Application Circuit**



# 1.0 ELECTRICAL CHARACTERISTICS

#### Absolute Maximum Ratings†

Supply Voltage, V <sub>DD</sub>	–25V to +100V
Output Voltage, V <sub>OUT</sub>	
Junction Temperature, T <sub>1</sub> (Note 1)	
Storage Temperature, T <sub>S</sub>	–65°C to +150°C

**† Notice:** Stresses above those listed under "Absolute Maximum Ratings" may cause permanent damage to the device. This is a stress rating only, and functional operation of the device at those or any other conditions above those indicated in the operational sections of this specification is not intended. Exposure to maximum rating conditions for extended periods may affect device reliability.

Note 1: Maximum junction temperature internally limited

# **RECOMMENDED OPERATING CONDITIONS**

Electrical Specifications: All voltages with respect to GND pin											
Parameter	Sym.	Min.	Тур.	Max.	Unit	Conditions					
Supply Voltage	V	6 5	_	28	V	Normal					
Supply voltage	V <sub>DD</sub>	6.5		90	v	Extended					
Veltage at Out Din	V <sub>OUT</sub>	Α	_	28	V	Normal (Note 1)					
Voltage at Out Pin		4		90	v	Extended (Note 1)					
Operating Junction Temperature	Τ <sub>J</sub>	-40	—	119	°C	Note 2					

**Note 1:** Continuous operation at high V<sub>OUT</sub> voltages may result in activation of overtemperature protection. Use appropriate heat sinking.

2: Maximum junction temperature internally limited

### DC ELECTRICAL CHARACTERISTICS

**Electrical Specifications**: Over normal recommended operating conditions unless otherwise specified. All voltages with respect to GND pin.

Parameter	Sym.	Min.	Тур.	Max.	Unit	Conditions
Current into V <sub>DD</sub> Pin	I <sub>DD</sub>	3	5	10	mA	
		95	100	105		Normal conditions, 25°C (Note 1)
Current into OUT Pin	I <sub>OUT</sub>	90	100	110	mA	Normal conditions, full tempera- ture (Note 1, Note 2)
	'001	50	—	120		Extended conditions (See Rec- ommended Operating Condi- tions.) (Note 1)
Current into OUT Pin with V <sub>DD</sub> Pin Open	I <sub>OUT(OFF)</sub>	_	_	10	μA	V <sub>DD</sub> = open
Voltage at V <sub>DD</sub> to Shut off LED Current	V <sub>OFF</sub>	_	_	1	V	I <sub>OUT</sub> < 10 μA
V <sub>DD</sub> Applied On Delay	t <sub>ON</sub>		_	100	μs	
V <sub>DD</sub> Removed Off Delay	t <sub>OFF</sub>		_	100	μs	

**Note 1:** Continuous operation at high V<sub>OUT</sub> voltages may result in activation of overtemperature protection. Use appropriate heat sinking.

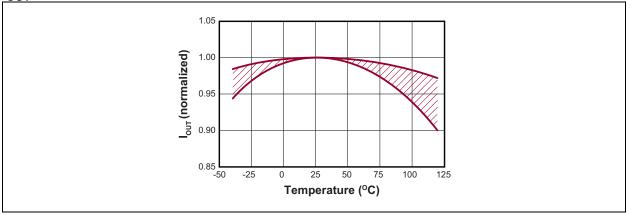
**2:** Limits obtained by characterization and not 100% tested in production.

# **TEMPERATURE SPECIFICATIONS**

Parameter	Sym.	Min.	Тур.	Max.	Unit	Conditions
TEMPERATURE RANGE						
Operating Junction Temperature	TJ	-40	—	119	°C	
Storage Temperature	Τ <sub>S</sub>	-65	_	+150	°C	
Overtemperature Limit	T <sub>LIM</sub>	120	135	150	°C	Note 1
Overtemperature Hysteresis	T <sub>HYS</sub>	—	30	—	°C	Note 1
PACKAGE THERMAL RESISTANCE						·
3-lead TO-252 (D-PAK)	$\theta_{JA}$		81	_	°C/W	Note 2
3-lead TO-220	$\theta_{JA}$	_	29	—	°C/W	

Note 1:For design guidance only2:Soldered to 2 cm² exposed copper area

#### I<sub>OUT</sub> vs. Temperature



## 2.0 PIN DESCRIPTION

The details on the pins of CL6 are listed in Table 2-1 and Table 2-2. Refer to **Package Types** for the location of pins.

#### TABLE 2-1: TO-252 (DPAK) PIN FUNCTION TABLE

Pin Number	Pin Name	Description
1	VDD	Supply voltage for the CL6
3	OUT	Constant-current sink. Connect the LED between this pin and the supply voltage.
4	GND	Circuit common ground
2	GND	Circuit common ground (not for external connection)

#### TABLE 2-2: TO-220 PIN FUNCTION TABLE

Pin Number	Pin Name	Description
1	VDD	Supply voltage for CL6
2	GND	Circuit common ground
3	OUT	Constant current sink. Connect the LED between this pin and the supply voltage.
4	GND	Circuit common ground (tab for mounting to external heatsink)

# 3.0 APPLICATION INFORMATION

### 3.1 Application Circuits

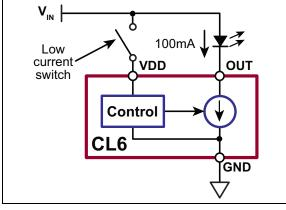
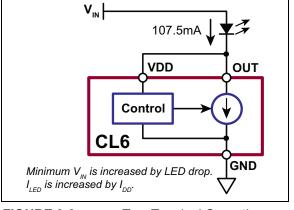


FIGURE 3-1: Low-Current On/Off Control.

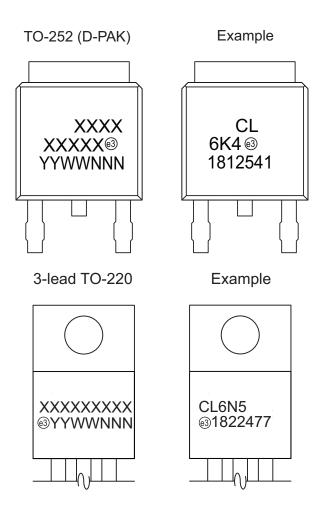




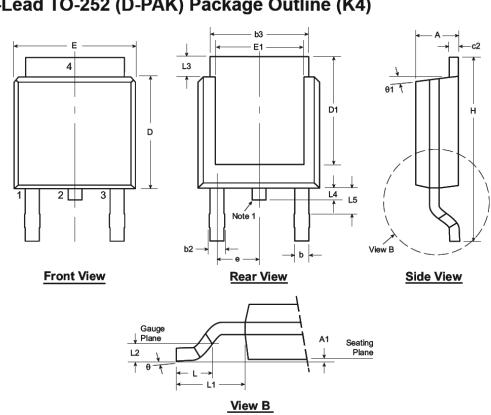
Two-Terminal Operation.

### 4.0 PACKAGING INFORMATION

### 4.1 Package Marking Information



Leger	nd: XXX Y YY WW NNN @3 *	Product Code or Customer-specific information Year code (last digit of calendar year) Year code (last 2 digits of calendar year) Week code (week of January 1 is week '01') Alphanumeric traceability code Pb-free JEDEC <sup>®</sup> designator for Matte Tin (Sn) This package is Pb-free. The Pb-free JEDEC designator (e3) can be found on the outer packaging for this package.
Note:	be carrie characters	nt the full Microchip part number cannot be marked on one line, it will d over to the next line, thus limiting the number of available s for product code or customer-specific information. Package may or e the corporate logo.



3-Lead TO-252 (D-PAK) Package Outline (K4)

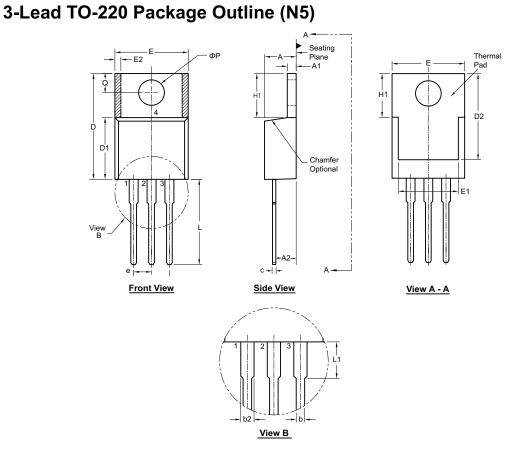
Note: For the most current package drawings, see the Microchip Packaging Specification at www.microchip.com/packaging.

Note: 1. Although 4 terminal locations are shown, only 3 are functional. Lead number 2 was removed.

	-																				
Symb	ol	A	A1	b	b2	b3	c2	D	D1	E	E1	е	н	L	L1	L2	L3	L4	L5	θ	θ1
Dimen-	MIN	.086	.000*	.025	.030	.195	.018	.235	.205	.250	.170		.370	.055			.035	.025*	.035†	00	0°
sion	NOM	-	-	-	-	-	-	.240	-	-	-	.090 BSC	-	.060	.108 REF	.020 BSC	-	-	-	-	-
(inches)	MAX	.094	.005	.035	.045	.215	.035	.245	.217*	.265	.200*		.410	.070			.050	.040	.060	10°	15°

JEDEC Registration TO-252, Variation AA, Issue E, June 2004. \* This dimension is not specified in the JEDEC drawing. † This dimension differs from the JEDEC drawing.

Drawings not to scale.



Note: For the most current package drawings, see the Microchip Packaging Specification at www.microchip.com/packaging.

Symbo	ol	Α	A1	A2	b	b2	с	D	D1	D2	Е	E1	E2	е	H1	L	L1	Q	ΦΡ
Dimen-	MIN	.140	.020	.080	.015	.045	.012†	.560	.326†	.474†	.380	.270	0.20*		.230	.500	.200*	.100	.139
sion	NOM	-	-	-	.027	.057	-	-	-	-	-	-	-	.100 BSC	-	-	-	-	-
(inches)	MAX	.190	.055	.120†	.040	.070	.024	.650	.361†	.507	.420	.350	.030		.270	.580	.250	.135	.161

JEDEC Registration TO-220, Variation AB, Issue K, April 2002. \* This dimension is not specified in the JEDEC drawing. † This dimension differs from the JEDEC drawing.

Drawings not to scale.

# APPENDIX A: REVISION HISTORY

#### **Revision A (November 2018)**

- Converted Supertex Doc# DSFP-CL6 to Microchip DS20005809A
- Changed the maximum junction temperature from 150°C to 135°C in the Absolute Maximum Ratings section and added a maximum operating junction temperature of 119°C to the Temperature Specifications table
- · Changed the package marking format
- Made new sections to comply with the standard Microchip document format.
- Made minor text changes throughout the document

# PRODUCT IDENTIFICATION SYSTEM

To order or obtain information, e.g., on pricing or delivery, contact your local Microchip representative or sales office.

PART NO.	<u>xx</u>		- <u>x</u> - x	Examples:	
Device	Package Options		Environmental Media Type	a) CL6K4-G:	100 mA Fixed Constant-Current Linear LED Driver, 3-lead TO-252 (D-PAK) Package, 2000/Reel
Device:	CL6	=	100 mA Fixed Constant-Current Linear LED Driver	b) CL6N5-G:	100 mA Fixed Constant-Current Linear LED Driver, 3-lead TO-220 Package, 50/Tube
Packages:	K4	=	3-lead TO-252 (D-PAK)		
	N5	=	3-lead TO-220		
Environmental:	G	=	Lead (Pb)-free/RoHS-compliant Package		
Media Types:	(blank)	=	2000/Reel for a TO-252 (D-PAK) Package		
	(blank)	=	50/Tube for a TO-220 Package		

#### Note the following details of the code protection feature on Microchip devices:

- · Microchip products meet the specification contained in their particular Microchip Data Sheet.
- Microchip believes that its family of products is one of the most secure families of its kind on the market today, when used in the intended manner and under normal conditions.
- There are dishonest and possibly illegal methods used to breach the code protection feature. All of these methods, to our knowledge, require using the Microchip products in a manner outside the operating specifications contained in Microchip's Data Sheets. Most likely, the person doing so is engaged in theft of intellectual property.
- Microchip is willing to work with the customer who is concerned about the integrity of their code.
- Neither Microchip nor any other semiconductor manufacturer can guarantee the security of their code. Code protection does not mean that we are guaranteeing the product as "unbreakable."

Code protection is constantly evolving. We at Microchip are committed to continuously improving the code protection features of our products. Attempts to break Microchip's code protection feature may be a violation of the Digital Millennium Copyright Act. If such acts allow unauthorized access to your software or other copyrighted work, you may have a right to sue for relief under that Act.

Information contained in this publication regarding device applications and the like is provided only for your convenience and may be superseded by updates. It is your responsibility to ensure that your application meets with your specifications. MICROCHIP MAKES NO REPRESENTATIONS OR WARRANTIES OF ANY KIND WHETHER EXPRESS OR IMPLIED, WRITTEN OR ORAL, STATUTORY OR OTHERWISE, RELATED TO THE INFORMATION, INCLUDING BUT NOT LIMITED TO ITS CONDITION, QUALITY, PERFORMANCE, MERCHANTABILITY OR FITNESS FOR PURPOSE. Microchip disclaims all liability arising from this information and its use. Use of Microchip devices in life support and/or safety applications is entirely at the buyer's risk, and the buyer agrees to defend, indemnify and hold harmless Microchip from any and all damages, claims, suits, or expenses resulting from such use. No licenses are conveyed, implicitly or otherwise, under any Microchip intellectual property rights unless otherwise stated.

Microchip received ISO/TS-16949:2009 certification for its worldwide headquarters, design and wafer fabrication facilities in Chandler and Tempe, Arizona; Gresham, Oregon and design centers in California and India. The Company's quality system processes and procedures are for its PIC® MCUs and dsPIC® DSCs, KEELOQ® code hopping devices, Serial EEPROMs, microperipherals, nonvolatile memory and analog products. In addition, Microchip's quality system for the design and manufacture of development systems is ISO 9001:2000 certified.

# QUALITY MANAGEMENT SYSTEM CERTIFIED BY DNV = ISO/TS 16949=

#### Trademarks

The Microchip name and logo, the Microchip logo, AnyRate, AVR, AVR logo, AVR Freaks, BitCloud, chipKIT, chipKIT logo, CryptoMemory, CryptoRF, dsPIC, FlashFlex, flexPWR, Heldo, JukeBlox, KeeLoq, Kleer, LANCheck, LINK MD, maXStylus, maXTouch, MediaLB, megaAVR, MOST, MOST logo, MPLAB, OptoLyzer, PIC, picoPower, PICSTART, PIC32 logo, Prochip Designer, QTouch, SAM-BA, SpyNIC, SST, SST Logo, SuperFlash, tinyAVR, UNI/O, and XMEGA are registered trademarks of Microchip Technology Incorporated in the U.S.A. and other countries.

ClockWorks, The Embedded Control Solutions Company, EtherSynch, Hyper Speed Control, HyperLight Load, IntelliMOS, mTouch, Precision Edge, and Quiet-Wire are registered trademarks of Microchip Technology Incorporated in the U.S.A. Adjacent Key Suppression, AKS, Analog-for-the-Digital Age, Any Capacitor, AnyIn, AnyOut, BodyCom, CodeGuard, CryptoAuthentication, CryptoAutomotive, CryptoCompanion, CryptoController, dsPICDEM, dsPICDEM.net, Dynamic Average Matching, DAM, ECAN, EtherGREEN, In-Circuit Serial Programming, ICSP, INICnet, Inter-Chip Connectivity, JitterBlocker, KleerNet, KleerNet logo, memBrain, Mindi, MiWi, motorBench, MPASM, MPF, MPLAB Certified logo, MPLIB, MPLINK, MultiTRAK, NetDetach, Omniscient Code Generation, PICDEM, PICDEM, net, PICkit, PICtail, PowerSmart, PureSilicon, QMatrix, REAL ICE, Ripple Blocker, SAM-ICE, Serial Quad I/O, SMART-I.S., SQI, SuperSwitcher, SuperSwitcher II, Total Endurance, TSHARC, USBCheck, VariSense, ViewSpan, WiperLock, Wireless DNA, and ZENA are trademarks of Microchip Technology Incorporated in the U.S.A. and other countries.

SQTP is a service mark of Microchip Technology Incorporated in the U.S.A.

Silicon Storage Technology is a registered trademark of Microchip Technology Inc. in other countries.

GestIC is a registered trademark of Microchip Technology Germany II GmbH & Co. KG, a subsidiary of Microchip Technology Inc., in other countries.

All other trademarks mentioned herein are property of their respective companies.

© 2018, Microchip Technology Incorporated, All Rights Reserved. ISBN: 978-1-5224-3867-0



# Worldwide Sales and Service

#### AMERICAS

**Corporate Office** 2355 West Chandler Blvd. Chandler, AZ 85224-6199 Tel: 480-792-7200 Fax: 480-792-7277 Technical Support: http://www.microchip.com/ support

Web Address: www.microchip.com

Atlanta Duluth, GA Tel: 678-957-9614 Fax: 678-957-1455

Austin, TX Tel: 512-257-3370

Boston Westborough, MA Tel: 774-760-0087 Fax: 774-760-0088

Chicago Itasca, IL Tel: 630-285-0071 Fax: 630-285-0075

Dallas Addison, TX Tel: 972-818-7423 Fax: 972-818-2924

Detroit Novi, MI Tel: 248-848-4000

Houston, TX Tel: 281-894-5983

Indianapolis Noblesville, IN Tel: 317-773-8323 Fax: 317-773-5453 Tel: 317-536-2380

Los Angeles Mission Viejo, CA Tel: 949-462-9523 Fax: 949-462-9608 Tel: 951-273-7800

Raleigh, NC Tel: 919-844-7510

New York, NY Tel: 631-435-6000

San Jose, CA Tel: 408-735-9110 Tel: 408-436-4270

Canada - Toronto Tel: 905-695-1980 Fax: 905-695-2078

#### ASIA/PACIFIC

Australia - Sydney Tel: 61-2-9868-6733

China - Beijing Tel: 86-10-8569-7000 China - Chengdu

Tel: 86-28-8665-5511 China - Chongqing Tel: 86-23-8980-9588

China - Dongguan Tel: 86-769-8702-9880

China - Guangzhou Tel: 86-20-8755-8029

China - Hangzhou Tel: 86-571-8792-8115

China - Hong Kong SAR Tel: 852-2943-5100

China - Nanjing Tel: 86-25-8473-2460

China - Qingdao Tel: 86-532-8502-7355

China - Shanghai Tel: 86-21-3326-8000

China - Shenyang Tel: 86-24-2334-2829

China - Shenzhen Tel: 86-755-8864-2200

China - Suzhou Tel: 86-186-6233-1526

China - Wuhan Tel: 86-27-5980-5300

China - Xian Tel: 86-29-8833-7252

China - Xiamen Tel: 86-592-2388138 China - Zhuhai

Tel: 86-756-3210040

#### ASIA/PACIFIC

India - Bangalore Tel: 91-80-3090-4444

India - New Delhi Tel: 91-11-4160-8631 India - Pune

Tel: 91-20-4121-0141 Japan - Osaka

Tel: 81-6-6152-7160 Japan - Tokyo

Tel: 81-3-6880- 3770 Korea - Daegu

Tel: 82-53-744-4301 Korea - Seoul

Tel: 82-2-554-7200

Malaysia - Kuala Lumpur Tel: 60-3-7651-7906

Malaysia - Penang Tel: 60-4-227-8870

Philippines - Manila Tel: 63-2-634-9065

Tel: 65-6334-8870

Taiwan - Hsin Chu

Taiwan - Kaohsiung

Vietnam - Ho Chi Minh Tel: 84-28-5448-2100

**Netherlands - Drunen** 

EUROPE

Austria - Wels

Tel: 43-7242-2244-39

Tel: 45-4450-2828

Fax: 45-4485-2829

Tel: 358-9-4520-820

Tel: 33-1-69-53-63-20

Fax: 33-1-69-30-90-79

Germany - Garching

Tel: 49-2129-3766400

Germany - Heilbronn

Germany - Karlsruhe

Tel: 49-721-625370

Germany - Munich

Tel: 49-89-627-144-0

Fax: 49-89-627-144-44

Germany - Rosenheim

Tel: 49-8031-354-560

Israel - Ra'anana

Italy - Milan

Italy - Padova

Tel: 972-9-744-7705

Tel: 39-0331-742611

Fax: 39-0331-466781

Tel: 39-049-7625286

Tel: 49-7131-67-3636

Tel: 49-8931-9700

Germany - Haan

Finland - Espoo

France - Paris

Fax: 43-7242-2244-393

Denmark - Copenhagen

Tel: 31-416-690399 Fax: 31-416-690340

Norway - Trondheim Tel: 47-7288-4388

Poland - Warsaw Tel: 48-22-3325737

Romania - Bucharest Tel: 40-21-407-87-50

Spain - Madrid Tel: 34-91-708-08-90 Fax: 34-91-708-08-91

Sweden - Gothenberg Tel: 46-31-704-60-40

Sweden - Stockholm Tel: 46-8-5090-4654

**UK - Wokingham** Tel: 44-118-921-5800 Fax: 44-118-921-5820

Singapore

Tel: 886-3-577-8366

Tel: 886-7-213-7830

Taiwan - Taipei Tel: 886-2-2508-8600

Thailand - Bangkok Tel: 66-2-694-1351