

# Surface Mount Termination 8 Watts, 50Ω



Features:

- RoHS Compliant
- 8 Watts
- DC 6.0 GHz
- Al<sub>2</sub>0<sub>3</sub> Ceramic
- Non-Nichrome Resistive
  Element
- Low VSWR
- 100% Tested
- Small Size

### **Outline Drawing**

## **Description**

The C8A50Z4B is high performance Alumina (Al<sub>2</sub>O<sub>3</sub>) Surface Mount termination intended as a low cost alternative to Aluminum Nitride (AIN). The termination is well suited to all cellular frequency bands such as; AMPS, GSM, DCS, PCS, PHS and UMTS. The termination is also RoHS compliant!

### **General Specifications**

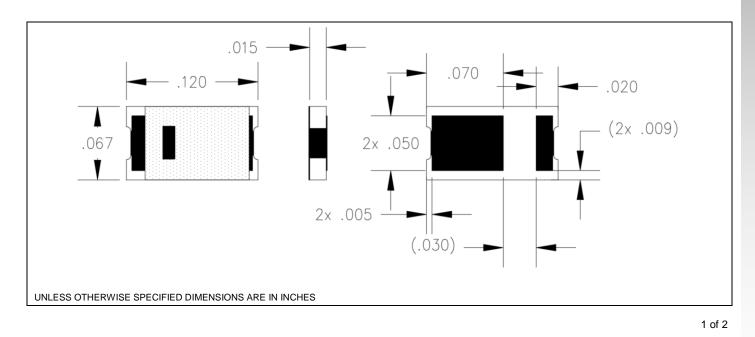
| Resistive Element            | Thick film                             |
|------------------------------|--|
| Substrate                    | Al <sub>2</sub> O <sub>3</sub> Ceramic |
| Terminal Finish              | Matte Tin over Nickel Barrier          |
| <b>Operating Temperature</b> | -55 to +125°C (see de rating chart)    |

Tolerance is  $\pm 0.010"$ , unless otherwise specified. Designed to meet or exceed applicable portions of MIL-E-5400. All dimensions in inches.

### **Electrical Specifications**

| Resistance Value: | 50 Ohms, ± 2% |
|-------------------|---------------|
| Power:            | 8 Watts       |
| Frequency Range:  | DC – 6.0 GHz  |
| Return Loss       | >19 dB        |

Specification based on unit properly installed using suggested mounting instructions and a 50 ohm nominal impedance. **Specifications subject to change.** 

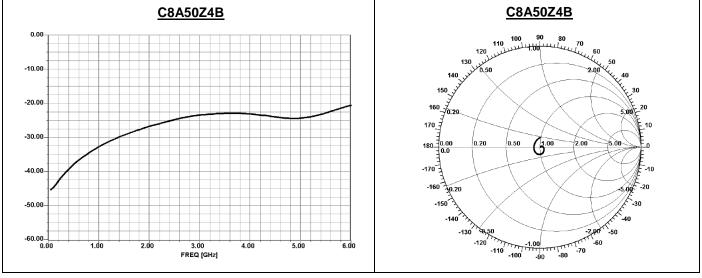




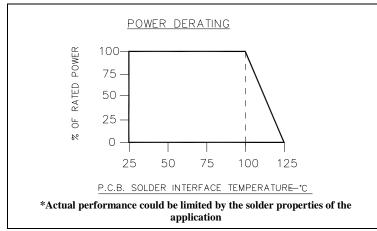
# C8A50Z4B



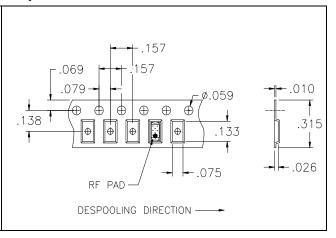
## **Typical Performance:**



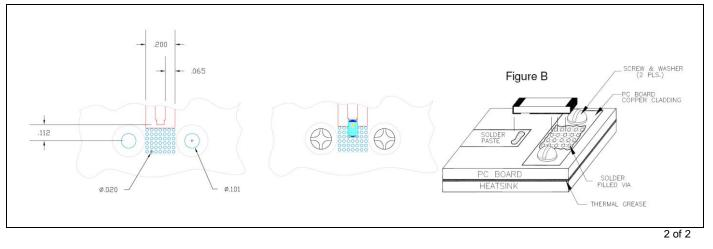
### **Power De-rating:**



#### Tape and Reel:



### **Mounting Footprint and Procedure:**



USA/Canada: (315) 432-8909 Toll Free: (800) 544-2414 Europe: +44 2392-232392

