

## SCHOTTKY DIODE MODULE TYPE 160A

# **Features**

High Surge Capability
Type 120 V VRRM
Isolation Type Package
Electrically Isolation base plate

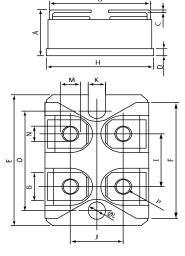


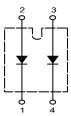
# **Maximum Ratings**

Operating Temperature : -40 °C to +150 °C Storage Temperature : -40 °C to +150 °C

| Part Number Part Number Peak Reverse Voltage |  | Maximum<br>RMS Voltage | Maximum DC<br>Blocking<br>Voltage |
|--|--|------------------------|-----------------------------------|
| GSXD080A012S1-D3 120V                        |  | 84V                    | 120V                              |

# SOT-227





| DIMENSIONS |        |       |       |       |  |
|------------|--------|-------|-------|-------|--|
| DIM        | INCHES |       | ММ    |       |  |
|            | MIN    | MXA   | MIN   | MXA   |  |
| Α          | .500   | .519  | 12.70 | 13.20 |  |
| В          | .307   | .322  | 7.80  | 8.20  |  |
| С          | .029   | .033  | .75   | .84   |  |
| D          | .077   | .082  | 1.95  | 2.10  |  |
| Е          | 1.487  | 1.502 | 37.80 | 38.20 |  |
| F          | 1.250  | 1.258 | 31.75 | 32.00 |  |
| G          | .931   | .956  | 23.65 | 24.30 |  |
| Н          | .996   | 1.007 | 25.30 | 25.60 |  |
| I          | .586   | .594  | 14.90 | 15.10 |  |
| J          | .492   | .516  | 12.50 | 13.10 |  |
| K          | .161   | .169  | 4.10  | 4.30  |  |
|            |        |       |       |       |  |

.191

.177

1.192

4.60

30.10

4.95

М

0

.181

.165

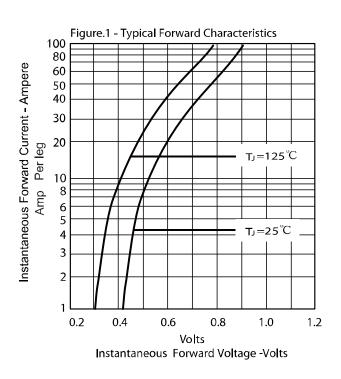
## Electrical Characteristics @ 25 °C Unless Otherwise Specified.

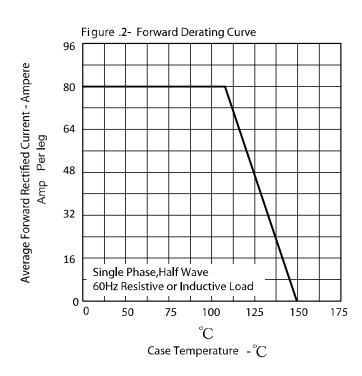
| Average Forward Current (Per pkg)  | lF(AV) | 160A                   | Tc=110 ℃                            |
|--|--------|------------------------|-------------------------------------|
| Peak Forward Surge<br>Current (Per leg)  | lгsм   | 900A                   | 8.3 ms,half sine                    |
| Maximum Instantaneous<br>Forward Voltage (Per leg)                                   | VF     | 0.76V<br>0.88V         | IFM=80A;Тл=125°С<br>IFM=80A;Тл=25°С |
| Maximum NOTE(1) Instantaneous Reverse Current At Rated DC Blocking Voltage (Per leg) | lR     | 3 mA<br>10 mA<br>30 mA | TJ=25°C<br>TJ=100°C<br>TJ=150°C     |
| Isolation Voltage  | Viso   | 2500V                  | A.C. 1 minute                       |
| Maximum Thermal Resistance Junction To Case (Per leg)                                | Rθjc   | 0.60°C/W               |                                     |

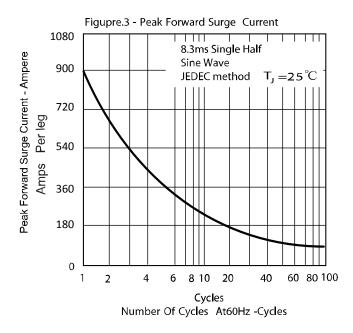
NOTE:

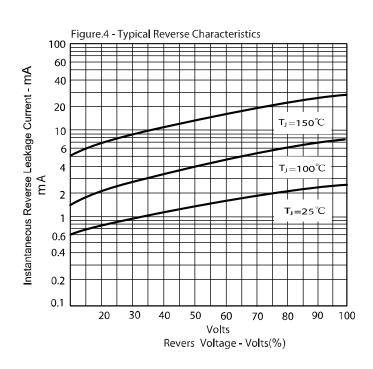
(1) Pulse Test: Pulse Width 300  $\mu$  sec, Duty < 2%













# Data Sheet GSXD080A012S1-D3

## **Revision History**

| Date       | Revision | Notes                       |
|------------|----------|-----------------------------|
| 8/10/2014  | 1.0      | Initial release             |
| 01/03/2020 | 1.1      | Applied company name change |
|            |          |                             |

### Notes

#### **RoHS Compliance**

The levels of RoHS restricted materials in this product are below the maximum concentration values (also referred to as the threshold limits) permitted for such substances, or are used in an exempted application, in accordance with EU Directive 2011/65/EC (RoHS2), as implemented March, 2013. RoHS Declarations for this product can be obtained from the Product Documentation sections of www.SemiQ.com.

## **REACh Compliance**

REACh substances of high concern (SVHC) information is available for this product. Since the European Chemicals Agency (ECHA) has published notice of their intent to frequently revise the SVHC listing for the foreseeable future, please contact our office at SemiQ Headquarters in Lake Forest, California to insure you get the most up-to-date REACh SVHC Declaration. REACh banned substance information (REACh Article 67) is also available upon request.

SemiQ Inc., reserves the right to make changes to the product specifications and data in this document without notice. SemiQ products are sold pursuant to SemiQ's terms and conditions of sale in place at the time of order acknowledgement.

This product has not been designed or tested for use in, and is not intended for use in, applications implanted into the human body nor in applications in which failure of the product could lead to death, personal injury or property damage, including but not limited to equipment used in the operation of nuclear facilities, life-support machines, cardiac defibrillators or similar emergency medical equipment, aircraft navigation or communication or control systems, or air traffic control.

SemiQ makes no warranty, representation or guarantee regarding the suitability of its products for any particular purpose, nor does SemiQ assume any liability arising out of the application or use of any product or circuit, and specifically disclaims any and all liability, including without limitation special, consequential or incidental damages. Buyer is responsible for its products and applications using SemiQ products.

To obtain additional technical information or to place an order for this product, please contact us. The information in this datasheet is provided by SemiQ. SemiQ reserves the right to make changes, corrections, modifications, and improvements of datasheet without notice.