DATE: LOCATION:

TYPE: PROJECT:

CATALOG #:

LIGHTOWL® PIR AND ACOUSTIC WALL MOUNT SENSOR

CELLING AND WALL MOLINT OCCUPANCY SENSORS

FEATURES

- · IntelliDAPT® self-adaptive technology—no manual adjustment required
- · All-digital dual technology passive infrared (PIR) and acoustic sensor
- · Non-volatile memory for sensor settings
- 1,600 square-foot coverage area
- · Optional relay and photocell control
- · Low voltage device: 24VDC
- · 5 year warranty











RELATED PRODUCTS

- 8 Occupancy Sensor Accessories
- 8 Universal Voltage Power Packs
- Heavy Duty Universal Voltage Power Packs
- 8 MPSHD Pack

8 MP347A Power Pack

SPECIFICATIONS

CONSTRUCTION

- Casing Rugged, high-impact, injectionmolded plastic KJB ABS Cycolac (UL-945VA) flam class rating, UV inhibitors
- Color-coded leads are 6" long (152.4mm)
- 5.0 oz. (142g)
- · Off-white
- · Red-Infrared motion
- · Green-acoustic detection
- Dual-element pyrometer and 12-element cylindrical rugged lens

MOUNTING

- · Mounting base provided
- Recommended MAX mounting height: 12ft. (3.66m)

ELECTRICAL

- 24VDC, 33 mA (uses UVPP and MP-Series power pack—not included)
- 24VDC active high-logic control signal with short circuit protection and optional dry contact output

OPERATIONS

- IntelliDAPT
 - Auto reset from test setting
 - · Self-adjusting timer
 - Self-adjusting passive infrared and acoustic thresholds
 - Automatic false-ON/false-OFF corrections certifications
- Coverage
 - 1,600 square feet coverage PR Option
- · Time Settings
 - Automatic mode: 8–30 minutes (selfadjusts based on occupancy)
 - Test mode: 8 seconds (for an easy check at installation)
- RP Option
 - · Relay and photocell included
 - Relay: N/O + N/C contacts; SPDT; 500 mA rated @ 24 VDC; three-wire isolated relay
 - Photocell: adjustable natural-light override ranges from 0 to 100 footcandles (0–1,000 lux)

OPERATING ENVIRONMENT

- · Indoor use only
- Operating temperature: 32° to 104°F (0° to 40°C)
- Relative humidity (non-condensing): 0% to 95%

CERTIFICATIONS

Listed UL and cUL

WARRANTY

- 5 year warranty
- See <u>HLI Standard Warranty</u> for additional information

ORDERING GUIDE

							Example: LODIA	4
CATALOG #								
LO	DIA			_				_
Series	Technolog	Technology			Relay/Photocell Option			ı
LO	DIA	Passive Infrared and Acoustic			RP	Relay Photocell		_
					Blank	No Relay Photocell		





DATE: LOCATION:

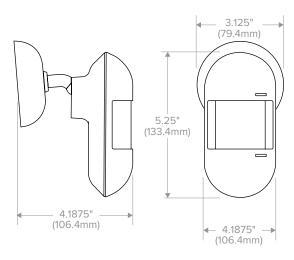
TYPE: PROJECT:

CATALOG #:

LIGHTOWL® PIR AND ACOUSTIC WALL MOUNT SENSOR

CEILING AND WALL MOUNT OCCUPANCY SENSORS

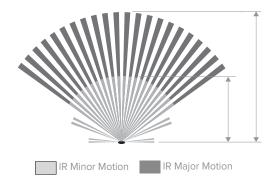
DIMENSIONS

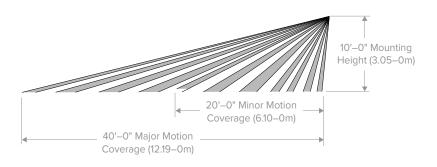


ACOUSTIC LOCATED BEHIND COVER

ADDITIONAL INFORMATION

Coverage Patterns





All product and company names, logos and product identifiers are trademarks $^{\circ}$ or registered trademarks $^{\circ}$ of Hubbell Lighting, Inc. or their respective owners. Use of them does not necessarily imply any affiliation with or endorsement by such respective owners.





DATE: LOCATION:

TYPE: PROJECT:

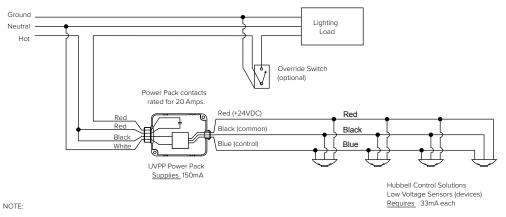
CATALOG #:

LIGHTOWL® PIR AND ACOUSTIC WALL MOUNT SENSOR

CEILING AND WALL MOUNT OCCUPANCY SENSORS

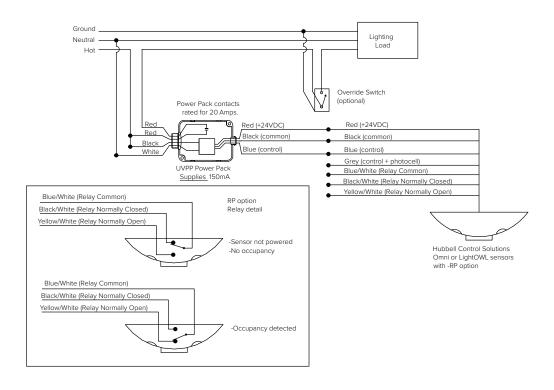
ADDITIONAL INFORMATION (CONTINUED)

Wiring Diagrams



 DO NOT attempt to power more than 4 devices, be it sensors or slave packs, from a single power pack.

1 Circuit with up to 4 Sensors and UVPP



1 Circuit with up to 4 Sensors and UVPP





DATE:	LOCATION:
TYPE:	PROJECT:

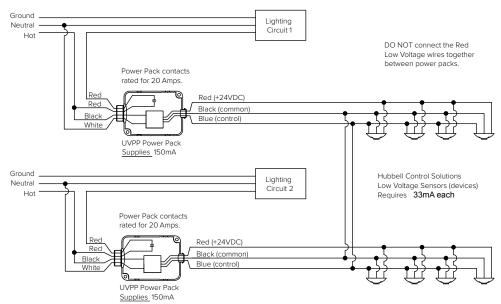
CATALOG #:

LIGHTOWL® PIR AND ACOUSTIC WALL MOUNT SENSOR

CEILING AND WALL MOUNT OCCUPANCY SENSORS

ADDITIONAL INFORMATION (CONTINUED)

Wiring Diagrams



- NOTES:
- 1. Lighting load turns on when at least one sensor detects motion
- DO NOT attempt to power more than 4 devices, be it sensors or slave packs, from a single power pack
- 3. No more than 4 power packs should be connected in this way

1 Circuit with RP Option Wiring

