

Acoustic Product Specification

Product Number: WST-1201BX



Release | Revision: B/2018

CONTENTS

This document contains the technical specifications for the electromagnetic buzzer.

Page 1

Specifications

Mechanical Characteristics

Page 2

Environment Test

Reliability Test

Page 3

Recommended Temperature Profile

Inspection Fixture

Page 4

Frequency Response Curve

Page 5

Dimensions

Page 6

Packing

Specifications				
Item	Unit	Specification	Condition	
Rated Voltage	VDC	1.5		
Operating Voltage	VDC	1.4 ~ 2.0	√ VDC	
Mean Current	mA	25 Max	At rated voltage	
Sound Output	dBA	75	At 10cm at rated voltage	
Rated Frequency	Hz	3100 ±400		
Operating Temp	°C	-20 ~ +60		
Storage Temp	°C	-30 ~ +70		
Dimension	mm	φ12.0×H7.5	See attached drawing	
Weight	gram	2.0		
Material		PPO (Black)		
Terminal		PIN Type (Plating Sn)	See attached drawing	
Environmental Protection Regulation		RoHS		

Test condition:

Temperature: +25±2 °C **Related humidity:** 65±5% **Air pressure:** 86-106KPa

	Mechanical Characteristics		
Item	Test condition	Evaluation standard	
Solderability	Lead terminals are immersed in rosin for 5 seconds and then immersed in the solder bath at +250±5°C for 3±0.5 seconds.	90% min. lead terminals shall be wet with solder.	
Soldering Heat Resistance	Lead terminal are immersed in the soldering bath at +250±5°C for 2±0.5 seconds.	operation.	
Terminal Mechanical Strength	Apply the terminal with 1KG tension for 1 minute.	No damage and cutting off.	
Vibration	The part shall be subjected to a vibration cycle of 10Hz to 55Hz to 10Hz in a period of 1 minute. Total peak amplitude shall be 1.52mm(9.3G). The vibration test shall consist of 2 hours per axis in each three axes(X,Y,Z). Total 6 hours.	After the test, the part shall meet specifications without any damage in appearance and performance except SPL.	
Drop Test	The part is dropped from a height of 75cm onto a 40mm thick wooden board 3 times in 3 axes(X,Y,Z). Total of 9 times.		



WST BUZZER

Acoustic Product Specification

Product Number: WST-1201BX



Release | Revision: B/2018

CONTENTS

This document contains the technical specifications for the electromagnetic buzzer.

Page 1

Specifications

Mechanical Characteristics

Page 2

Environment Test

Reliability Test

Page 3

Recommended Temperature Profile

Inspection Fixture

Page 4

Frequency Response Curve

Page 5

Dimensions

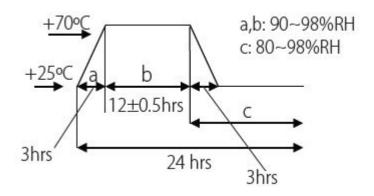
Page 6

Packing

	Environment Test		
Item	Test condition	Evaluation standard	
High Temp. Test	The part is placed in a chamber at +70°C for 96 hours.	After the test, the part shall meet specifications	
Low Temp. Test	The part is placed in a chamber at -30°C for 96 hours.	without any degradation in appearance and	
Thermal Shock	The part shall be subjected to 10 cycles. Each cycle shall consist of: 70°C 30 min 30 min 60 min	performance except SPL. After 4 hours at +25°C, the SPL would be in ±10dBA compared with initial one.	

Temp./Humidity Cycle

The part shall be subjected to 10 cycles. One cycle shall be 24 hours and consist of:



	Reliability Test	
Item	Test condition	Evaluation standard
Operating Life Test	Ordinary Temperature The part shall be subjected to 96 hours of continuous operation at +25°C±10°C.	After the test, the part shall meet specifications without any degradation in appearance and
	High Temperature The part shall be subjected to 72 hours of continuous operation at +60°C at 1.5V applied.	performance except SPL. After 4 hours at +25°C, the SPL should be in ±10dBA compared with initial one.
	Low Temperature The part shall be subjected to 72 hours of continuous	

operation at -20°C at 1.5V

High and Low Voltage

24 hours each.

Applying 1.4 voltage and

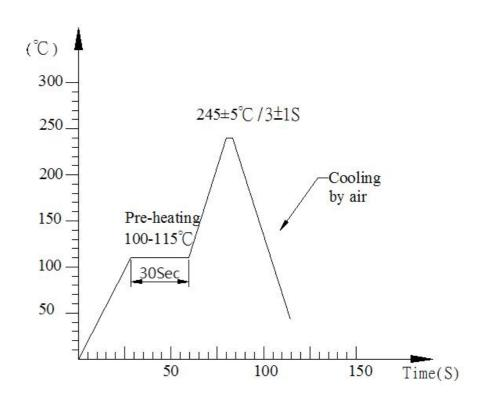
2.0 voltage, available time

applied.

Standard test condition:

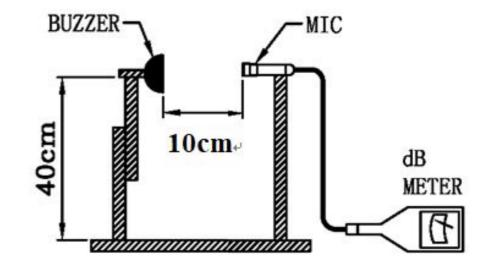
a) Temperature: +5~+35°C **b) Humidity:** 45~85% c) Pressure: 86~106KPa





Inspection Fixture

S.P.L. Measuring Circuit Input Signal: 1.5 VDC



Mic: RION S.P.L meter UC30 or equivalent

soberton inc. WST BUZZER

Acoustic Product Specification

Product Number: WST-1201BX



Release | Revision: B/2018

CONTENTS

This document contains the technical specifications for the electromagnetic buzzer.

Page 1

Specifications

Mechanical Characteristics

Page 2

Environment Test

Reliability Test

Page 3

Recommended Temperature Profile

Inspection Fixture

Page 4

Frequency Response Curve

Page 5

Dimensions

Page 6

Packing



WST BUZZER

Acoustic Product Specification

Product Number: WST-1201BX



Release | Revision: B/2018

CONTENTS

This document contains the technical specifications for the electromagnetic buzzer.

Page 1

Specifications

Mechanical Characteristics

Page 2

Environment Test

Reliability Test

Page 3

Recommended Temperature Profile

Inspection Fixture

Page 4

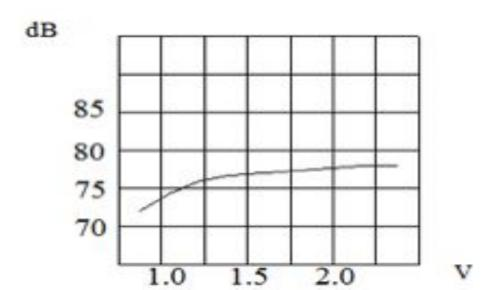
Frequency Response Curve

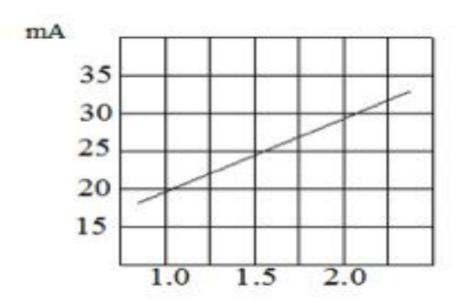
Page 5

Dimensions

Page 6

Packing







soberton inc.

WST BUZZER

Acoustic Product Specification

Product Number: WST-1201BX



Release | Revision: B/2018

CONTENTS

This document contains the technical specifications for the electromagnetic buzzer.

Page 1

Specifications

Mechanical Characteristics

Page 2

Environment Test

Reliability Test

Page 3

Recommended Temperature Profile

Inspection Fixture

Page 4

Frequency Response Curve

Page 5

Dimensions

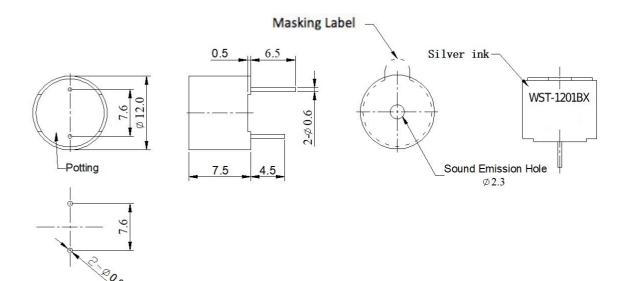
Page 6

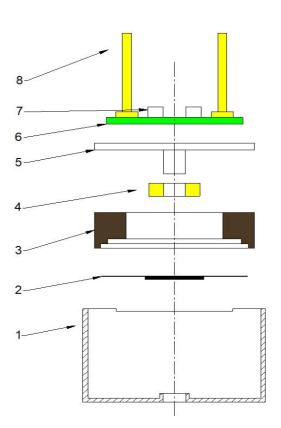
Packing

Dimensions

Tolerance: ±0.5 (unit: mm)

PCB Layout





No.	Part Name	Material	Quantity
1	Case	PPO	1
2	Diaphragm	Ferrum	1
3	Magnet Ring	Poly + Ferrite	1
4	Coil	Copper	1
5	Core	Ferrum	1
6	PCB	Epoxy Glass Fiber Cloth + Copper	1
7	Transistor	Epoxy + Copper	2
8	PIN	Copper	2



soberton inc.

WST BUZZER

Acoustic Product Specification

Product Number: WST-1201BX



Release | Revision: B/2018

CONTENTS

This document contains the technical specifications for the electromagnetic buzzer.

Page 1

Specifications

Mechanical Characteristics

Page 2

Environment Test

Reliability Test

Page 3

Recommended Temperature Profile

Inspection Fixture

Page 4

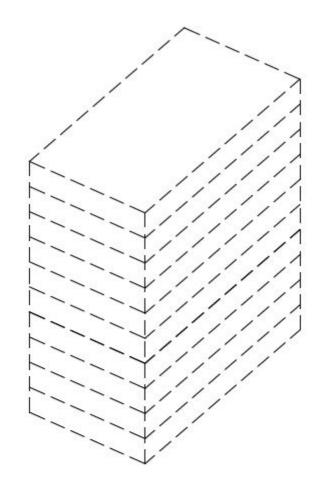
Frequency Response Curve

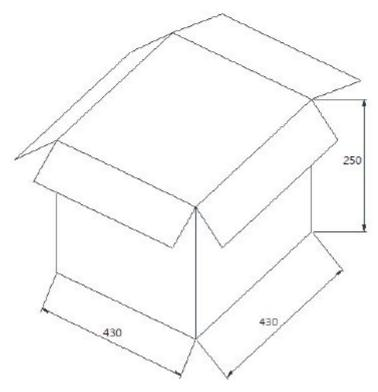
Page 5

Dimensions

Page 6

Packing





Packing Box	LxWxH (mm)	Pieces
Tray	190x190x25	100
Inner Carton	210x210x220	1,000
Outer Carton	430x430x250	4,000