

Switch Mode Power Supplies Single Output AC/DC Power Supply

ALS75-12

Description:

The ALS75-12 is a single output power supply. It provides a DC output power in a cost-effective open frame package. Excellent performance specifications are provided, together with compliance to European EMC (EN55022, Class A).

Specifications (@25C)

Input Characteristics:

Input Voltage (5): Input Frequency Range: Max Input Current: Max Inrush Current: Hold-Up Time: 110/220Vac (90-260Vac, 120-370Vdc) 47-63Hz 1.8A @ 110Vac; 0.9A @ 220Vac 30A @ 220VAc 17ms typ @ 110Vac, 100% Load

Output Characteristics:

Output Voltage: 12.0Vdc Output Current (1): 6.2A Output Power (1): 75W Ripple & Noise (20MHz BW): 100mV Line Regulation (4): 1.0% Load Regulation (3): 2.0% 0.02%/°C Temperature Drift: **Rise-UP Time:** 500ms max, 110Vac, 100% Load Shutdown, O.C.P Point>120%, recycle AC supply to recover **Over Current Protection:** Over Voltage Protection: >105% Zener across output Short Circuit Protection: Unit shutdown, recycle AC supply to recover Adj. O/P Voltage Range (1,2): ±10%

Environmental Specifications:

EMI (Conducted RFI): EFT: ESD: Surge: Operating Temperature: Operating Humidity: Storage Temperature: Storage Humidity: Cooling: Vibration: Shock: Built to comply with EN55022-B Built to comply with IEC61000-4-4 Built to comply with IEC61000-4-2 Built to comply with IEC61000-4-5 Convection cooling 0 to 50°C:100%; 60°C;70% 30% to 90% RH -25 to 85°C 10% to 95% RH Convection cooling 1min sweep 10-55Hz, 2G Amplitude, X,Y,Z axis 1hr each <20G

General Specifications:

Efficiency: Dimensions (WxLxH): Weight: Warranty:

Dielectric Strength: Insulation Resistance: 70% Typical 76.20x127x42mm 350g 2 years @ 40°C, 100% Load

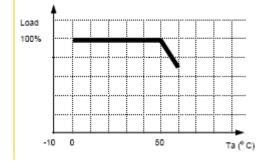
Safety Standards: Standard:

UL60950-1 (E204980) Built to meet CSA 22.2

I/P-O/P:3kVac, I/P-FG:2.5kVac, <10mA, 1min O/P-FG: 5000VDC>100Mohms



DERATING CURVE



Web: www.TriadMagnetics.com Phone 951-277-0757 Fax 951-277-2757

FL FC

460 Harley Knox Blvd. Perris, California 92571

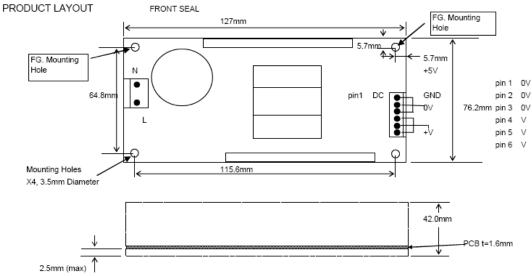
Publish Date: September 16, 2021



Technical Notes:

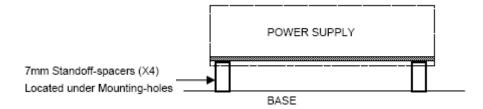
- 1. Throughout Vin range. Vout must be measured as near as possible to the power supply.
- 2. Total output power by any combination of channel must not exceed Pout(m).
- 3. Vout deviation as lout varies from lo(min)-lo(max).
- 4. Vout deviation as Vin varies from 90-0260Vac.
- 5. Where UL and CSA is concerned, official rated input voltage range is 100-120Vac/200-240 Vac.

Outline Dimensions (mm):



TOLERANCE : +/-1.0mm

Mounting Method:



Connector Types:

AC Housing: Molex 09-50-3031 DC Housing: Molex 09-50-3061 Crimp Terminals: Molex 08-50-0105 Crimp Terminals: Molex 08-50-0105

RoHS Compliance: As of manufacturing date February 2016, all standard products meet the requirements of 2015/863/EU, known as the RoHS 3 initiative.

* Upon printing, this document is considered "uncontrolled". Please contact Triad Magnetics' website for the most current version.

Web: www.TriadMagnetics.com		
Phone 951-277-0757	460 Harley Knox Blvd.	Publish Date: September 16, 2021
Fax 951-277-2757	Perris, California 92571	r ublish Date. September 10, 2021