

### **Features**

- Lead Free Finish/RoHS Compliant (Note1) ("P"Suffix Designates Compliant. See Ordering Information)
- Halogen Free. "Green" Device (Note 2)
- Epoxy Meets UL 94 V-0 Flammability Rating
- · Moisture Sensitivity Level 1
- High Surge Current Capability

# **Maximum Ratings**

- Operating Junction Temperature Range: -55°C to +150°C
- Storage Temperature Range: -65°C to +175°C
- Typical Thermal Resistance(Note 3): 25°C/W Junction to Lead
- Typical Thermal Resistance(Note 3): 80°C/W Junction to Ambient
- Typical Thermal Resistance(Note 3): 22°C/W Junction to Case

MCC Part Number	Device Marking	Maximum Recurrent Peak Reverse Voltage	Maximum RMS Voltage	Maximum DC Blocking Voltage
LMB2S	LB2S	200V	140V	200V
LMB4S	LB4S	400V	280V	400V
LMB6S	LB6S	600V	420V	600V
LMB8S	LB8S	800V	560V	800V
LMB10S	LB10S	1000V	700V	1000V

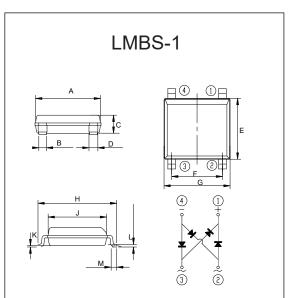
# Electrical Characteristics @ 25°C Unless Otherwise Specified

Average Forward Current	I <sub>F(AV)</sub>	1.0A 0.8A	on Aluminum Substrate; on Glass-epoxy P.C.B	
Peak Forward Surge Current	I <sub>FSM</sub>	30A	8.3ms, Half Sine	
Maximum Instantaneous Forward Voltage	V <sub>F</sub>	0.95V	I <sub>FM</sub> = 0.4A ; T <sub>J</sub> = 25°C	
Maximum DC Reverse Current at Rated DC Blocking Voltage	I <sub>R</sub>	5μΑ 100μΑ	T <sub>J</sub> = 25°C T <sub>J</sub> = 125°C	
Rating For Fusing	l²t	3.735A <sup>2</sup> s	t<8.30ms	
Typical Junction Capacitance	Сл	8pF	V <sub>R</sub> =4V,1MHZ	

Note: 1. High Temperature Solder Exemption Applied, See EU Directive Annex Notes 7a.

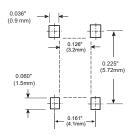
- 2. Halogen free "Green" products are defined as those which contain <900ppm bromine, <900ppm chlorine (<1500ppm total Br + Cl) and <1000ppm antimony compounds.
- 3. Device Mounted P.C.B with 0.47x0.47"(12mmx12mm) Copper Pads.

# 1.0 Amp Single Phase Glass Passivated Bridge Rectifier 200 to 1000 Volts



	DIMENSIONS					
DIM	INCHES		MM		NOTE	
	MIN	MAX	MIN	MAX	NOTE	
Α	0.197	0.205	4.90	5.20		
В	0.024		0.60			
С		0.059		1.50		
D	0.024	0.032	0.60	0.80		
E		0.189		4.80		
F	0.150	0.165	3.80	4.20		
G		0.209		5.30		
Н	0.236	0.252	6.00	6.60		
J	0.177	0.185	4.30	4.70		
K	0.0009	0.004	0.02	0.21		
L	0.006	0.012	0.15	0.30		
М	0.017	0.031	0.25	0.80		

## Suggested Solder Pad Layout





# **Curve Characteristics**

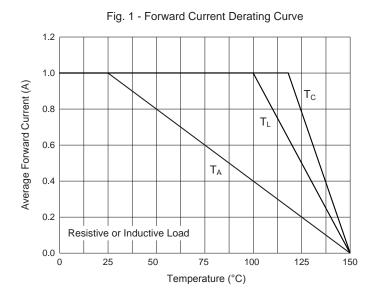
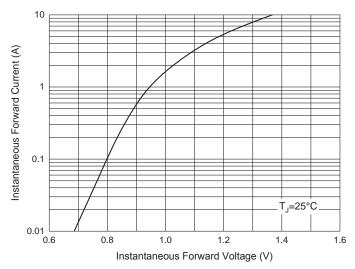


Fig. 3 - Typical Instantaneous Forward Characteristics



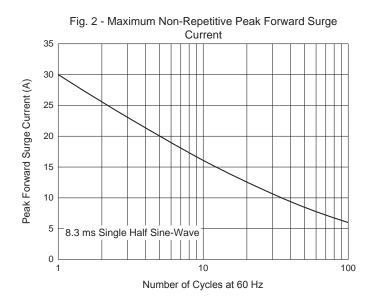
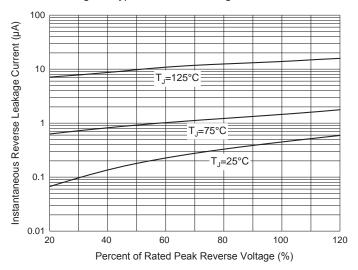


Fig. 4 - Typical Reverse Leakage Characteristics





# **Ordering Information**

Device	Packing	
(Part Number)-TP	Tape&Reel5Kpcs/Reel	

### \*\*\*IMPORTANT NOTICE\*\*\*

**Micro Commercial Components Corp.** reserves the right to make changes without further notice to any product herein to make corrections, modifications, enhancements, improvements, or other changes. **Micro Commercial Components Corp**. does not assume any liability arising out of the application or use of any product described herein; neither does it convey any license under its patent rights, nor the rights of others. The user of products in such applications shall assume all risks of such use and will agree to hold **Micro Commercial Components Corp**, and all the companies whose products are represented on our website, harmless against all damages. **Micro Commercial Components Corp**, products are sold subject to the general terms and conditions of commercial sale, as published at

# https://www.mccsemi.com/Home/TermsAndConditions.

### \*\*\*LIFE SUPPORT\*\*\*

MCC's products are not authorized for use as critical components in life support devices or systems without the express written approval of Micro Commercial Components Corporation.

### \*\*\*CUSTOMER AWARENESS\*\*\*

Counterfeiting of semiconductor parts is a growing problem in the industry. Micro Commercial Components (MCC) is taking strong measures to protect ourselves and our customers from the proliferation of counterfeit parts. MCC strongly encourages customers to purchase MCC parts either directly from MCC or from Authorized MCC Distributors who are listed by country on our web page cited below. Products customers buy either from MCC directly or from Authorized MCC Distributors are genuine parts, have full traceability, meet MCC's quality standards for handling and storage. MCC will not provide any warranty coverage or other assistance for parts bought from Unauthorized Sources. MCC is committed to combat this global problem and encourage our customers to do their part in stopping this practice by buying direct or from authorized distributors.

Rev.3-7-12152021 3/3 MCCSEMI.COM