

SCHOTTKY DIODE MODULE TYPE 200A

Features

High Surge Capability Type 45V VRRM Isolation Type Package Electrically Isolation base plate



Maximum Ratings

Operating Temperature : -40 °C to +150 °C Storage Temperature : -40 °C to +150 °C

Part Number	Maximum Recurrent Peak Reverse Voltage	Maximum RMS Voltage	Maximum DC Blocking Voltage
GSXD100A004S1-D3 45V		32V	45V

Electrical Characteristics @ 25 °C Unless Otherwise Specified.

200A

30 mA

Tc=110 ℃

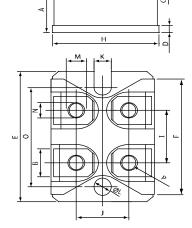
IF(AV)

(Per pkg)

(Per leg)

(Per leg)





	c C)	ć	3	
Γ	7	٦,	`]
į	*	_	7	Z	
Ĺ					إ
	Ţ	•	_	۶	

\	¥
1	4

Peak Forward Surge 1400A 8.3 ms, half sine **I**FSM Current (Per leg) 0.63V IFM=100A;TJ=125℃ Maximum Instantaneous VF Forward Voltage (Per leg) 0.70V IFM=100A;TJ= 25℃ Maximum NOTE(1) TJ=25℃ Instantaneous 1 mA Reverse Current At 10 mA TJ=100℃ ΙR TJ=150℃

 V_{iso} Isolation Voltage 2500V A.C. 1 minute Maximum Thermal Rθjc 0.40°C/W **Resistance Junction**

NOTE:

To Case

Voltage

Average Forward

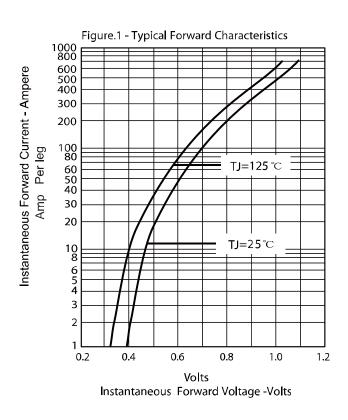
Rated DC Blocking

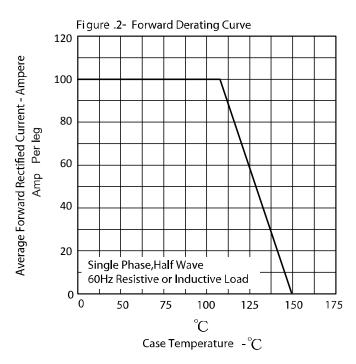
Current

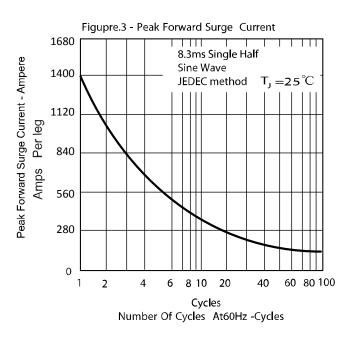
(1) Pulse Test: Pulse Width 300 μ sec, Duty<2%

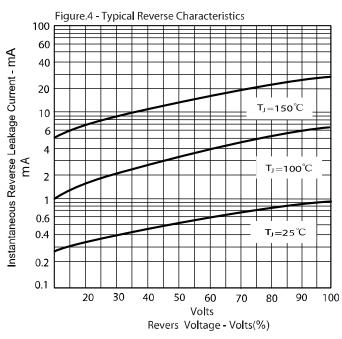
DIMENSIONS				
DIM	INCHES		ММ	
	MIN	MXA	MIN	MXA
Α	.500	.519	12.70	13.20
В	.307	.322	7.80	8.20
С	.029	.033	.75	.84
D	.077	.082	1.95	2.10
E	1.487	1.502	37.80	38.20
F	1.250	1.258	31.75	32.00
G	.931	.956	23.65	24.30
Н	.996	1.007	25.30	25.60
ı	.586	.594	14.90	15.10
J	.492	.516	12.50	13.10
K	.161	.169	4.10	4.30
L	.161	.169	4.10	4.30
M	.181	.191	4.60	4.95
N	.165	.177	4.20	4.50
0	1.184	1.192	30.10	30.30
Р	M4*8			













Data Sheet GSXD100A004S1-D3

Revision History

Date	Revision	Notes
8/10/2014	1.0	Initial release
01/03/2020	1.1	Applied company name change

Notes

RoHS Compliance

The levels of RoHS restricted materials in this product are below the maximum concentration values (also referred to as the threshold limits) permitted for such substances, or are used in an exempted application, in accordance with EU Directive 2011/65/EC (RoHS2), as implemented March, 2013. RoHS Declarations for this product can be obtained from the Product Documentation sections of www.SemiQ.com.

REACh Compliance

REACh substances of high concern (SVHC) information is available for this product. Since the European Chemicals Agency (ECHA) has published notice of their intent to frequently revise the SVHC listing for the foreseeable future, please contact our office at SemiQ Headquarters in Lake Forest, California to insure you get the most up-to-date REACh SVHC Declaration. REACh banned substance information (REACh Article 67) is also available upon request.

SemiQ Inc., reserves the right to make changes to the product specifications and data in this document without notice. SemiQ products are sold pursuant to SemiQ's terms and conditions of sale in place at the time of order acknowledgement.

This product has not been designed or tested for use in, and is not intended for use in, applications implanted into the human body nor in applications in which failure of the product could lead to death, personal injury or property damage, including but not limited to equipment used in the operation of nuclear facilities, life-support machines, cardiac defibrillators or similar emergency medical equipment, aircraft navigation or communication or control systems, or air traffic control.

SemiQ makes no warranty, representation or guarantee regarding the suitability of its products for any particular purpose, nor does SemiQ assume any liability arising out of the application or use of any product or circuit, and specifically disclaims any and all liability, including without limitation special, consequential or incidental damages. Buyer is responsible for its products and applications using SemiQ products.

To obtain additional technical information or to place an order for this product, please contact us. The information in this datasheet is provided by SemiQ. SemiQ reserves the right to make changes, corrections, modifications, and improvements of datasheet without notice.