

Acoustic Product Specification

Product Number: ST-0503



Release | Revision: C/2018

CONTENTS

This document contains the technical specifications for the electromagnetic buzzer.

Page 1

Specifications

Mechanical Characteristics

Page 2

Environment Test

Reliability Test

Page 3

Frequency Response Curve

Page 4

Recommended Temperature Profile

Measurement Test Circuit

Inspection Fixture

Page 5

Dimensions

Page 6

Packing

Specifications			
Item	Unit	Specification	Condition
Rated Voltage	Vo-p	3.0	Vo-p
Operating Voltage	Vo-p	2.0 ~ 4.0	↓ L L ov
Mean Current	mA	110 Max.	At rated voltage, 4000 Hz square wave, ½ duty
Coil Resistance	Ω	12 ±3	
Sound Output	dBA	80	At 10cm(A-weight free air), at rated voltage 4000Hz, square wave, duty
Rated Frequency	Hz	4000	
Operating Temp	°C	-30 ~ +70	
Storage Temp	°C	-40 ~ +80	
Dimension	mm	L5.0 × W5.0 × H3.0	See attached drawing
Weight	gram	0.3	
Material		LCP (Black)	
Terminal		SMD type (Plating Sn)	See attached drawing
Environmental Protection Regulation		RoHS	

Test Condition

Temperature: +25±2 °C **Relative Humidity**: 65±5% **Air Pressure**: 86-106KPa

	Mechanical Characteristics		
Item	Test condition	Evaluation standard	
Solderability	Lead terminals are immersed in rosin for 5 seconds and then immersed in the solder bath at +250 ±5°C for 3 ±1 seconds.	90% min. lead terminals shall be wet with solder No interference in operation.	
Soldering Heat Resistance	The product follows the reflow temperature curve to test its reflow thermal stability.		
Terminal Mechanical Strength	Lead pads shall be soldered on the pc board, and the force of 9.8N (1.0kg) shall be applied to the part for 10 seconds.	No damage and cutting off	
Vibration	The part shall be subjected to a vibration cycle of 10Hz to 55Hz to 10Hz in a period of 1 minute. Total peak amplitude shall be 1.52mm(9.3G). The vibration test shall consist of 2 hours per axis in each three axes (X,Y,Z). Total 6 hours.	After the test, the part shall meet specifications without any damage in appearance and performance except SPL. The SPL should be in ±10dBA	
Drop Test	The part is dropped from a height of 75cm onto a 40mm thick wooden board 3 times in 3 axes	compared with initial one.	

(X,Y,Z). Total of 9 times.

1



soberton inc.

ST BUZZER

Acoustic Product Specification

Product Number: ST-0503



Release | Revision: C/2018

CONTENTS

This document contains the technical specifications for the electromagnetic buzzer.

Page 1

Specifications

Mechanical Characteristics

Page 2

Environment Test

Reliability Test

Page 3

Frequency Response Curve

Page 4

Recommended Temperature Profile

Measurement Test Circuit

Inspection Fixture

Page 5

Dimensions

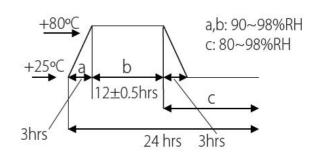
Page 6

Packing

Environment Test			
Item	Test condition	Evaluation standard	
High Temp. Test	The part is placed in a chamber at +80°C for 96 hours.	After the test, the part shall meet specifications	
Low Temp. Test	The part is placed in a chamber at -40°C for 96 hours.	degradation in appearance and	
Thermal Shock	The part shall be subjected to 10 cycles. Each cycle shall consist of: +80°C -40°C 30 min 60 min	performance except SPL. After 4 hours at +25°C, the SPL should be in ±10dBA compared with initial one.	

Temp./Humidity Cycle

The part shall be subjected to 10 cycles. One cycle shall be 24 hours and consist of:



Reliability Test			
Item	Test condition	Evaluation standard	
Operating Life Test	Ordinary Temperature The part shall be subjected to 100 hours of continuous operation at +25 ±10°C.	After the test, the part shall meet specifications without any degradation in appearance and	
	High Temperature The part shall be subjected to 50 hours of continuous operation at +70°C at 3.0V, 4000Hz applied.	performance except SPL. After 4 hours at +25°C, the SPL should be in ±10dBA compared with initial one.	
	Low Temperature The part shall be subjected to 50 hours of continuous operation at -30°C at 3.0V, 4000Hz applied.		

Standard test condition:

a) Temperature: +5~+35°C

b) Humidity: 45~85%

c) Pressure: 86~106KPa



Acoustic Product Specification

Product Number: ST-0503



Release | Revision: C/2018

CONTENTS

This document contains the technical specifications for the electromagnetic buzzer.

Page 1

Specifications

Mechanical Characteristics

Page 2

Environment Test

Reliability Test

Page 3

Frequency Response Curve

Page 4

Recommended Temperature Profile

Measurement Test Circuit

Inspection Fixture

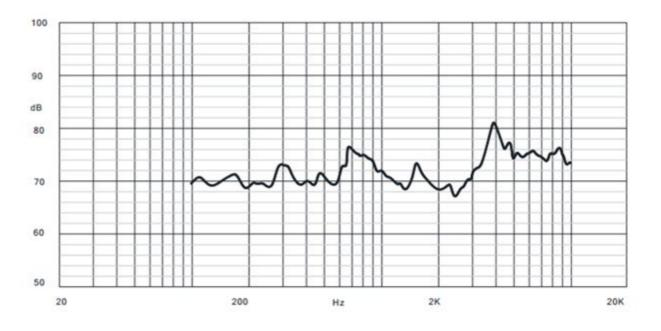
Page 5

Dimensions

Page 6

Packing

Frequency Response Curve





Acoustic Product Specification

Product Number: ST-0503



Release | Revision: C/2018

CONTENTS

This document contains the technical specifications for the electromagnetic buzzer.

Page 1

Specifications

Mechanical Characteristics

Page 2

Environment Test

Reliability Test

Page 3

Frequency Response Curve

Page 4

Recommended Temperature Profile

Measurement Test Circuit

Inspection Fixture

Page 5

Dimensions

Page 6

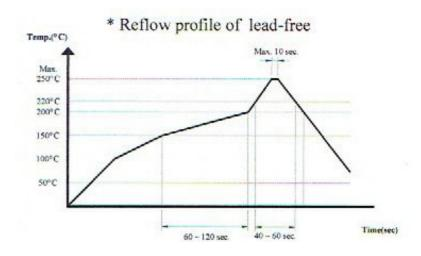
Packing

Recommended Temperature Profile for Reflow Oven

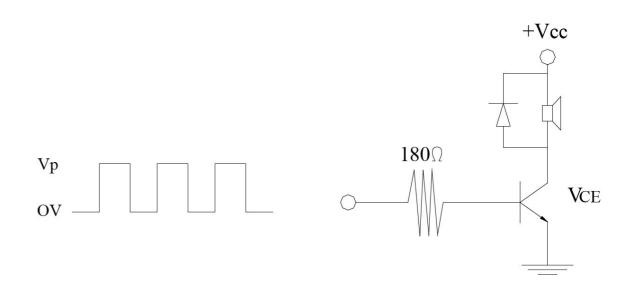
Recommendable wave soldering condition is as follows:

Note 1: It is requested that reflow soldering should be executed after heat of product goes down to normal temperature.

Note 2: Peak reflow temperature of 250°C maximum of 10 seconds, with a maximum duration of 40-60 seconds between 220°C and 250°C



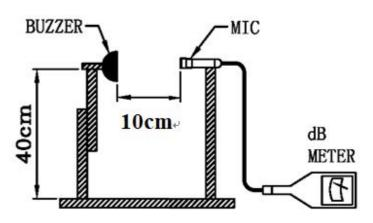
Measurement Test Circuit



Inspection Fixture

S.P.L Measuring Circuit

Input Signal: 3.0 Vo-p, square wave, ½ duty, 4000 Hz



Mic: RION S.P.L meter UC30 or equivalent

S.G: Hewlett Packard 33120A Function Generator or equivalent



soberton inc.

ST BUZZER

Acoustic Product Specification

Product Number: ST-0503



Release | Revision: C/2018

CONTENTS

This document contains the technical specifications for the electromagnetic buzzer.

Page 1

Specifications

Mechanical Characteristics

Page 2

Environment Test

Reliability Test

Page 3

Frequency Response Curve

Page 4

Recommended Temperature Profile

Measurement Test Circuit

Inspection Fixture

Page 5

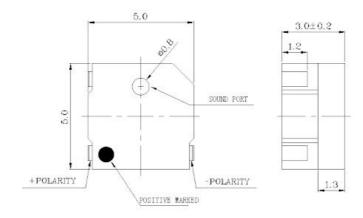
Dimensions

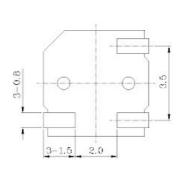
Page 6

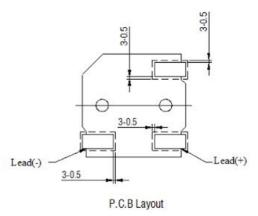
Packing

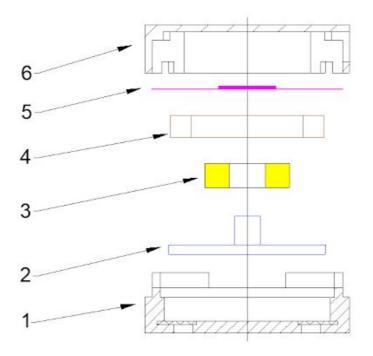
Dimensions

Tolerance: ±0.5 (unit: mm)









No.	Part Name	Material	Quantity
1	Case	LCP	1
2	Core	Ferrum	1
3	Coil	Copper	1
4	Magnet Ring	NdFeB	1
5	Diaphragm	Ferrum	1
6	Case	LCP	1



soberton inc.

ST BUZZER

Acoustic Product Specification

Product Number: ST-0503



Release | Revision: C/2018

CONTENTS

This document contains the technical specifications for the electromagnetic buzzer.

Page 1

Specifications

Mechanical Characteristics

Page 2

Environment Test

Reliability Test

Page 3

Frequency Response Curve

Page 4

Recommended Temperature Profile

Measurement Test Circuit

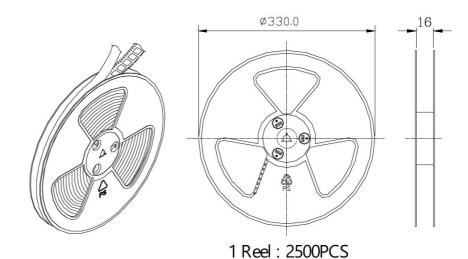
Inspection Fixture

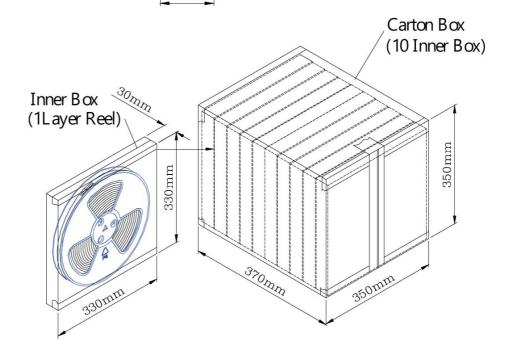
Page 5

Dimensions

Page 6

Packing





Packing Job	L x W x H (mm)	Pieces
Inner Box	330 x 330 x 30	1 x 2500 = 2,500pcs
Carton Box	370 x 350 x 350	10 x 2500 = 25,000pcs