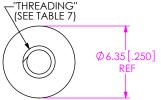
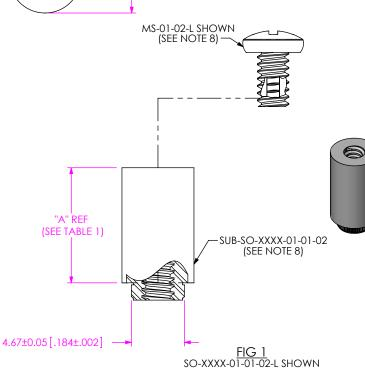
# REVISION AY

### **DESIGNED & DIMENSIONED** IN MILLIMETERS[INCHES]

### DO NOT SCALE FROM THIS PRINT

### -01 LEAD STYLE





# NOTES:

1. DELETED 2. DELETED

3. DELETED 4. STANDOFFS TO BE USED WITH 1.57[.062]MIN THICK BOARDS THICK BOARDS. THREADED OPTIONS PCB MAX THICKNESS OF 3.161.1241

NOTE DELETED.

6. -01 LEAD STYLE ONLY AVAILABLE FOR BOARD STACK

HEIGHTS -0515 THRU -0965.

7. -02 LEAD STYLE ONLY AVAILABLE FOR TOOLED BOARD STACK HEIGHTS, SEE TABLE 3, SHT 2 FOR TOOLED STACKS.

8. COMPONENTS ARE TO BE PACKAGED IN SEPARATE BAGS UNASSEMBLED AND NOT LABELED. COMBINE SEPARATE BAGS IN ONE LARGER BAG WITH PART NUMBER AND QUANTITY.

9. -04 LEAD STYLE ONLY AVAILABLE FOR BOARD STACK HEIGHT -0165, -0175, -0310 AND -0318. 10. -03 LEAD STYLE ONLY AVAILABLE FOR TOOLED

BOARD STACK HEIGHTS, SEE TABLE 4, SHT 3. FOR TOOLED HEIGHTS.

11. NOTE DELETED.

REPRESENTS A CRITICAL DIMENSION.

13. STANDOFFS ARE DESIGNED .15MM LONGER THAN CONNECTOR STACK HEIGHTS TO ALLOW FOR PROCESSING VARIABLES.
 14. TORQUE TO 2.5 – 3.5 IN\*LBS TO SECURE FASTENER IN A STATIC ENVIRONMENT

ASSUMING RECOMMENDED BOARD TO BOARD DISTANCES ARE ACHIEVED WITHOUT DAMAGE TO THE PCB, HARDWARE OR OTHER COMPONENTS.

15. FOR -L OPTION, SPREAD LOCKING COMPOUND OVER 5 THREADS OR AT LEAST 0.105".

### SO-XXXX-XX-XX-XX-X

**BOARD STACK HEIGHT** 

FOR -01: SEE TABLE

FOR -02: SEE TABLE 3, SHEET 2 FOR -03: SEE TABLE 4, SHEET 3

FOR -04: SEE TABLE 5, SHEET 4 FOR -05: SEE TABLE 6, SHEET 5 FOR -06: SEE TABLE 8, SHEET 6

LEAD STYLE

-01: FEMALE THREAD/PRESS-IN (SEE FIG 1, SHT 1) SEE NOTE 6

-02: MALE/MALE THREADED (SEE FIG 2, SHT 2) SEE NOTE 7

-03: MALE/FEMALE THREADED (SEE FIG 3, SHT 3) SEE NOTE 10

-04: FEMALE/PRESS-IN (SEE FIG 4, SHT 4) SEE NOTE 9

-05: FEMALE/FEMALE THREADED (SEE FIG 5 SHT 5)

-06: MALE/MALE THREADED (SEE FIG 6, SHT 6)

KIT OPTION

-N: NO HARDWARE (STANDOFF ONLY; SEE TABLE 2) LEAVE BLANK FOR KIT

**LOCKING OPTION** 

-L: LOCKING COMPOUND (NOT AVAILABLE WITH -04 OR -N OPTION ON -01 AND -05 LEAD STYLES)

MATERIAL

-01: 6061 ALUMINUM

-02: 303 STAINLESS STEEL -03: 304 STAINLESS STEEL

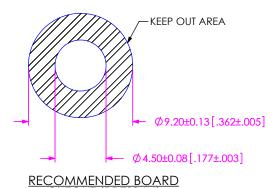
(AVAILABLE FOR -04 LEAD STYLE ONLY)

**THREADING** 

-01: #4-40

-02: M3 x 0.5 x 4.76mm

-03: M2 x 0.4 x 4.76mm



### TABLE 1 01 LEAD STYLE AVAILABILITY **BOARD STACK** "A" **HEIGHT** -0515 5.15 [0.203] -0575 5.75 [0.226] -0600 6.00 [0.236] -0690 6.90 [0.272] -0715 7.15 [0.281] -0815 8.15 [0.321]

TABLE 7		
STYLE	THREADING	
-01	#4-40 UNC 2A #4-40 UNC 2B	
-02	M3 x 0.5 6g M3 x 0.5 6H	
-03	M2 x 0.4 6g M2 x 0.4 6H	

CUTOUT (PRESS-IN)

UNLESS OTHERWISE SPECIFIED. DIMENSIONS ARE IN MILLIMETERS. TOLERANCES ARE:

-0865

-0915

-0965

**DECIMALS ANGLES** X.X: ±0.25 [.01] X.XX: ±0.05 [.002]

THIS DOCUMENT CONTAINS CONFIDENTIAL AND

8.65 [0.341]

9.15 [0.360]

9.65 [0.380]

PROPRIETARY INFORMATION AND ALL DESIGN. MANUFACTURING, REPRODUCTION, USE, PATENT RIGHTS AND SALES RIGHTS ARE EXPRESSLY RESERVED BY SAMTEC, INC. THIS DOCUMENT SHALL NOT BE DISCLOSED, IN WHOLE OR PART. TO ANY LINAUTHORIZED PERSON OR ENTITY NOR REPRODUCED, TRANSFERRED OR INCORPORATED IN ANY OTHER PROJECT IN ANY MANNER WITHOUT THE EXPRESS

DO NOT SCALE DRAWING SEE PART CALL OUT FOR MATERIAL

DESCRIPTION

**BOARD TO BOARD STANDOFF** 

520 PARK EAST BLVD, NEW ALBANY, IN 47150

DWG. NO.

SO-XXXX-XX-XX-XX

FAX: 812-948-5047

code 55322

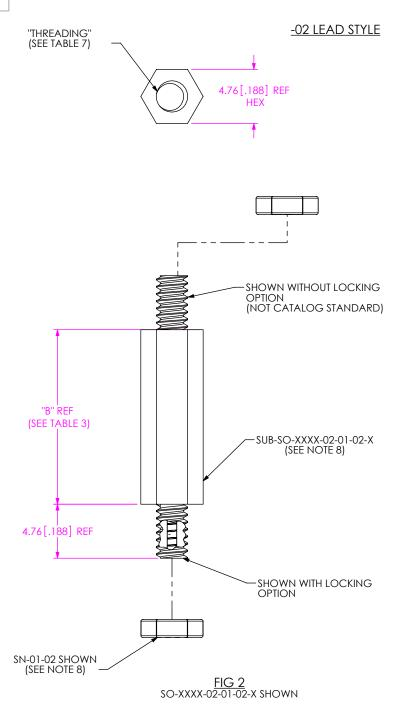
BY: T.NEWTON 12/6/2007

PHONE: 812-944-6733

e-Mail info@SAMTEC.com

SHEET 1 OF 7

F:\DWG\MISC\MKTG\SO-XXXX-XX-XX-XX-MKT.SLDDRW



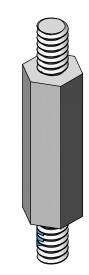
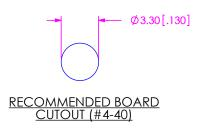


TABLE 3					
02 LEAD STYLE					
AVAILABILITY					
BOARD					
STACK					
HEIGHT	"B"				
-0515	5.15[.203]				
-0715	7.15[.282]				
-0865	8.65[.341]				
-1015	10.15[.400]				
-1115	11.15[.439]				
-1215	12.15[.478]				
-1315	13.15[.518]				
-1415	14.15[.557]				
-1515	15.15[.597]				
-1524	15.24[.600]				
-1615	16.15[.636]				
-1715	17.15[.675]				
-1890	18.90[.744]				
-1915	19.15[.754]				
-2015	20.15[.793]				
-2215	22.15[.872]				
-2515	25.15[.990]				
-3015	30.15[1.187]				



# \* PROPRIETARY NOTE THIS DOCUMENT CONTAINS CONFIDENTIAL AND

PROPRIETARY INFORMATION AND ALL DESIGN, MANUFACTURING, REPRODUCTION, USE, PATENT RIGHTS AND SALES RIGHTS ARE EXPRESSLY RESERVED BY SAMITEC, INC. THIS DOCUMENT SHALL NOT BE DISCLOSED, IN WHOLE OR PART, TO AN UNAUTHORIZED PERSON DE ENTITY NOR REPRODUCED, TRANSFERRED OR INCORPORATED IN ANY OTHER PROJECT IN ANY MANUFAC WITHOUT THE EXPRESS WRITTEN CONSENT OF SAMITEC, INC.

samtec

520 PARK EAST BLVD, NEW ALBANY, IN 47150 PHONE: 812-944-6733 FAX: 812-948-5047 e-Mail info@SAMTEC.com code 55322

DO NOT SCALE DRAWING

DESCRIPTION: BOARD TO BOARD STANDOFF

DWG. NO.

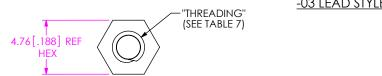
SO-XXXX-XX-XX-XX

SHEET SCALE: 1:0.333333

BY: T.NEWTON 12/6/2007

SHEET 2 OF 7

## -03 LEAD STYLE



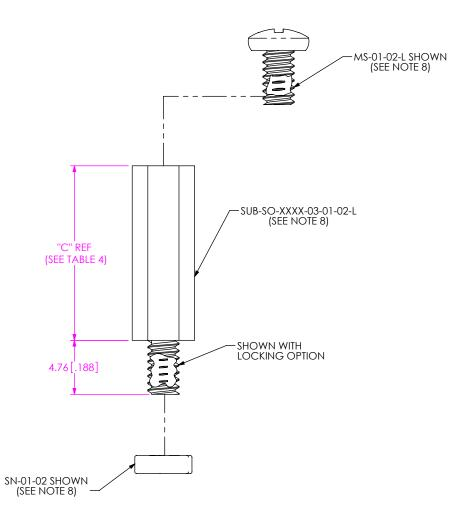
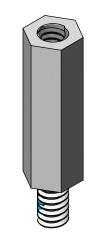


FIG 3
SO-XXXX-03-01-02-X SHOWN
(SAME AS -02 LEAD STYLE,
EXCEPT WHERE STATED)

TABLE 4			
03 LEAD STYLE			
	ABILITY		
BOARD			
STACK			
HEIGHT	"C"		
-0815	8.15[.321]		
-0865	8.65[.341]		
-0915	9.15[.360]		
-0965	9.65[.380]		
-1015	10.15[.400]		
-1115	11.15[.439]		
-1215	12.15[.478]		
-1315	13.15[.518]		
-1415	14.15[.557]		
-1515	15.15[.597]		
-1524	15.24[.600]		
-1615	16.15[.636]		
-1715	17.15[.675]		
-1890	18.90[.744]		
-1915	19.15[.754]		
-2015	20.15[.793]		
-2200	22.00[.866]		
-2215	22.15[.872]		
-2515	25.15[.990]		
-3015	30.15[1.187]		



THIS DOCUMENT CONTAINS CONFIDENTIAL AND PROPRIETARY INFORMATION AND ALL DESIGN, MANUFACTURING, REPRODUCTION, USE, PATENT RIGHTS
AND SALES RIGHTS ARE EXPRESSLY RESERVED BY SAMTEC, INC. THIS DOCUMENT SHALL NOT BE DISCLOSED, IN WHOLE OR PART, TO ANY UNAUTHORIZED PERSON OR ENTITY NOR REPRODUCED, TRANSFERRED OR INCORPORATED IN ANY OTHER PROJECT IN ANY MANNER WITHOUT THE EXPRESS WRITTEN CONSENT OF SAMTEC, INC.

SHEET 3 OF 7

DO NOT SCALE DRAWING

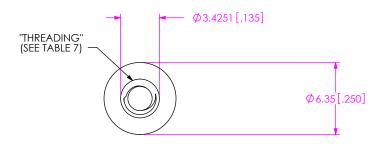
DESCRIPTION: BOARD TO BOARD STANDOFF

DWG. NO. SO-XXXX-XX-XX-XX

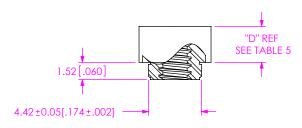
SHEET SCALE: 3:1

BY: T.NEWTON 12/6/2007

# -04 LEAD STYLE

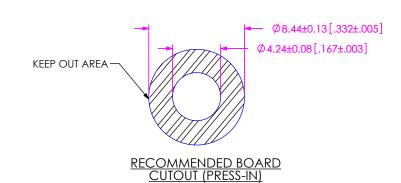






<u>FIG 4</u> SO-XXXX-04-01-02 SHOWN

TABLE 5			
04 LEAD STYLE			
AVAILABILITY			
BOARD			
STACK	"D"		
HEIGHT			
-0165	1.65[.065]		
-0175	1.75[.069]		
-0310 3.10[.12			
-0318	3.18[.125]		



### PROPRIETARY NOTE THIS DOCUMENT CONTAINS CONFIDENTIAL AND PROPRIETARY INFORMATION AND ALL DESIGN, MANUFACTURING, REPRODUCTION, USE, PATENT RIGHTS AND SALES RIGHTS ARE EXPRESSLY RESERVED BY SAMTEC, INC. THIS DOCUMENT SHALL NOT BE DISCLOSED, IN WHOLE OR PART, TO ANY UNAUTHORIZED PERSON OR ENTITY NOR

REPRODUCED, TRANSFERRED OR INCORPORATED IN ANY OTHER PROJECT IN ANY MANNER WITHOUT THE EXPRESS WRITTEN CONSENT OF SAMTEC, INC.



520 PARK EAST BLVD, NEW ALBANY, IN 47150 PHONE: 812-944-6733 FAX: 812-948-5047 e-Mail info@SAMTEC.com code 55322

DO NOT SCALE DRAWING

DESCRIPTION: BOARD TO BOARD STANDOFF

DWG. NO.

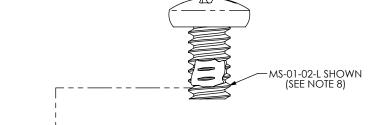
SO-XXXX-XX-XX-XX

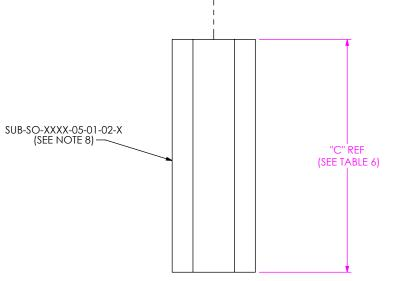
SHEET SCALE: 1:0.333333

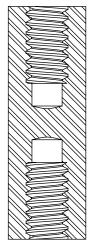
BY: T.NEWTON 12/6/2007

SHEET 4 OF 7

# -05 LEAD STYLE







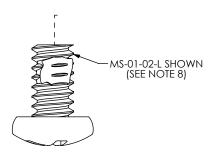



FIG 5 SO-XXXX-05-01-02-X SHOWN (SAME AS -02 LEAD STYLE, EXCEPT WHERE STATED)



TAI	BLE 6		
	D STYLE		
AVAIL	ABILITY		
BOARD			
STACK	"C"		
HEIGHT			
-0515	5.15 [.203]		
-0700	7.00 [.276]		
-0915	9.15 [.360]		
-1015	10.15 [.400]		
-1115	11.15 [.439]		
-1215	12.15 [.478]		
-1315	13.15 [.518]		
-1415	14.15 [.557]		
-1515	15.15 [.596]		
-1524	15.24 [.600]		
-1615	16.15 [.636]		
-1715	17.15 [.675]		
-1890	18.90 [.744]		
-1915	19.15 [.754]		
-2015	20.15 [.793]		
-2200	22.00 [.866]		
-2215	22.15 [.872]		
-2515	25.15 [.990]		

### PROPRIETARY NOTE

THIS DOCUMENT CONTAINS CONFIDENTIAL AND PROPRIETARY INFORMATION AND ALL DESIGN, MANUFACTURING, REPRODUCTION, USE, PATENT RIGHTS AND SALES RIGHTS ANE EXPRESSLY PRESENTED BY SAMITE, INC. THIS DOCUMENT SHALL NOT BE DECLOSED, IN WHOLE OR PART, TO ANY UNAUTHORIZED PERSON OR ENTITY NOR PERPODUCED, TRANSFERRED OR INCOMPROPATED IN ANY OTHER PROJECT IN ANY MANUFER WITHOUT THE EXPRESS WRITTEN CONSENS TO 5 SAMITE, IN

520 PARK EAST BLVD, NEW ALBANY, IN 47150 PHONE: 812-944-6733 FAX: 812-948-5047 e-Mail info@SAMTEC.com code 55322

DO NOT SCALE DRAWING

DESCRIPTION: BOARD TO BOARD STANDOFF

DWG. NO.

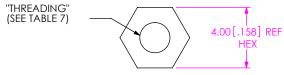
SO-XXXX-XX-XX-XX

SHEET SCALE: 1:1

BY: T.NEWTON 12/6/2007

07 SHEET 5 OF 7

# -06 LEAD STYLE



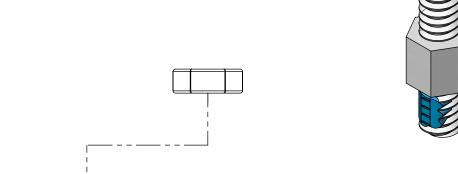
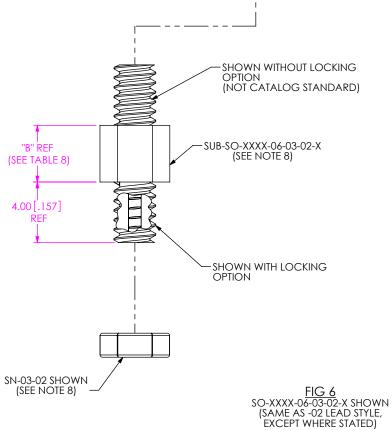


TABLE 8		
06 LEAD STYLE		
AVAILABILITY		
BOARD		
STACK		
HEIGHT	"B"	
-0375	3.75[.148]	



PECOMMENDED BOARD
CUTOUT (M2 x 0.4)

### PROPRIETARY NOTE

THIS DOCUMENT CONTANS CONFIDENTIAL AND PROPRIETARY INFORMATION AND ALL DESIGN, MANUFACTURING, REPRODUCTION, USE, PATENT RIGHTS AND SALES RIGHTS ANE EXPRESSLY RESERVED BY SAMITE, CIN. THIS DOCUMENT SHALL NOT BE DECLOSED, IN WHOLE OR PART, TO ANY UNAUTHORIZED PERSON OR ENTITY NOR REPRODUCED, TRANSFERRED OR INCORPORATED IN ANY WOTHER PROJECT IN ANY MANNER WITHOUT THE EXPRESS WRITTEN CONSENSOR OF SAMITE.

samtec

520 PARK EAST BLVD, NEW ALBANY, IN 47150 PHONE: 812-944-6733 FAX: 812-948-5047 e-Mail info@SAMTEC.com code 55322

DO NOT SCALE DRAWING

DESCRIPTION: BOA

BOARD TO BOARD STANDOFF

DWG. NO.

SO-XXXX-XX-XX-XX

SHEET SCALE: 4:1

BY: T.NEWTON 12/6/2007

7 SHEET 6 OF 7

	TABL	E 2 - BON	1			
FINISHED GOOD	STANDOFF	QTY	SCREW	QTY	NUT	QTY
SO-XXXX-01-01-XX	SUB-SO-XXXX-01-01-XX	1	MS-01-XX	1	N/A	
SO-XXXX-01-01-XX-N	SUB-SO-XXXX-01-01-XX	1	N/A		N/A	
SO-XXXX-01-01-XX-L	SUB-SO-XXXX-01-01-XX	1	MS-01-XX-L	1	N/A	
SO-XXXX-02-01-XX	SUB-SO-XXXX-02-01-XX	1	N/A		SN-01-XX	2
SO-XXXX-02-01-XX-N	SUB-SO-XXXX-02-01-XX	1	N/A		N/A	
SO-XXXX-02-01-XX-L	SUB-SO-XXXX-02-01-XX-L	1	N/A		SN-01-XX	2
SO-XXXX-02-01-XX-L-N	SUB-SO-XXXX-02-01-XX-L	1	N/A		N/A	
SO-XXXX-03-01-XX	SUB-SO-XXXX-03-01-XX	1	MS-01-XX	1	SN-01-XX	1
SO-XXXX-03-01-XX-N	SUB-SO-XXXX-03-01-XX	1	N/A		N/A	
SO-XXXX-03-01-XX-L	SUB-SO-XXXX-03-01-XX-L	1	MS-01-XX-L	1	SN-01-XX	1
SO-XXXX-03-01-XX-L-N	SUB-SO-XXXX-03-01-XX-L	1	N/A		N/A	
SO-XXXX-05-01-XX	SUB-SO-XXXX-05-01-XX	1	MS-01-XX	2	N/A	
SO-XXXX-05-01-XX-N	SUB-SO-XXXX-05-01-XX	1	N/A		N/A	
SO-XXX-05-01-XX-L	SUB-SO-XXX-05-01-XX	1	MS-01-XX-L	2	N/A	
SO-XXXX-01-02-XX	SUB-SO-XXXX-01-02-XX	1	MS-02-XX	1	N/A	
SO-XXXX-01-02-XX-N	SUB-SO-XXXX-01-02-XX	1	N/A		N/A	
SO-XXXX-01-02-XX-L	SUB-SO-XXXX-01-02-XX	1	MS-02-XX-L	1	N/A	
SO-XXXX-02-02-XX	SUB-SO-XXXX-02-02-XX	1	N/A		SN-02-XX	2
SO-XXXX-02-02-XX-N	SUB-SO-XXXX-02-02-XX	1	N/A		N/A	
SO-XXXX-02-02-XX-L	SUB-SO-XXXX-02-02-XX-L	1	N/A		SN-02-XX	2
SO-XXXX-02-02-XX-L-N	SUB-SO-XXXX-02-02-XX-L	1	N/A		N/A	
SO-XXXX-02-03-XX-L	SUB-SO-XXXX-02-03-XX-L	1	N/A		SN-03-XX	2
SO-XXXX-03-02-XX	SUB-SO-XXXX-03-02-XX	1	MS-02-XX	1	SN-02-XX	1
SO-XXXX-03-02-XX-N	SUB-SO-XXXX-03-02-XX	1	N/A		N/A	
SO-XXXX-03-02-XX-L	SUB-SO-XXXX-03-02-XX-L	1	MS-02-XX-L	1	SN-02-XX	1
SO-XXXX-03-02-XX-L-N	SUB-SO-XXXX-03-02-XX-L	1	N/A		N/A	
SO-XXXX-03-03-XX	SUB-SO-XXXX-03-03-XX	1	MS-06-XX	1	SN-03-XX	1
SO-XXXX-03-03-XX-N	SUB-SO-XXXX-03-03-XX	1	N/A		N/A	
SO-XXXX-03-03-XX-L	SUB-SO-XXXX-03-03-XX-L	1	MS-06-XX-L	1	SN-03-XX	1
SO-XXXX-03-03-XX-L-N	SUB-SO-XXXX-03-03-XX-L	1	N/A		N/A	
SO-XXXX-05-02-XX	SUB-SO-XXXX-05-02-XX	1	MS-02-XX	2	N/A	
SO-XXXX-05-02-XX-N	SUB-SO-XXXX-05-02-XX	1	N/A		N/A	
SO-XXX-05-02-XX-L	SUB-SO-XXX-05-02-XX	1	MS-02-XX-L	2	N/A	
SO-XXX-05-03-XX	SUB-SO-XXX-05-03-XX	1	MS-06-XX	2	N/A	
SO-XXX-05-03-XX-L	SUB-SO-XXX-05-03-XX	1	MS-06-XX-L	2	N/A	
SO-XXXX-01-03-XX	SUB-SO-XXXX-01-03-XX	1	MS-06-XX	1	N/A	

# PROPRIETARY NOTE

PROPRIETARY NOTE

THIS DOCUMENT CONTAINS CONFIDENTIAL AND
PROPRIETARY INFORMATION AND ALL DESIGN,
MANUFACTURING, REPRODUCTION, USE, PATENT RIGHTS
AND SALES RIGHTS ARE EXPRESSLY RESERVED BY SAMTEC,
INC. THIS DOCUMENT SHALL NOT BE DISCLOSED, IN WHOLE
OF PART, TO ANY UNAUTHORIZED PESCON OR ENTITY MOR
REPRODUCED, TRANSFERRED OR INCOMPORATED IN ANY
OTHER PROJECT IN ANY MANNEW MITHOUT THE EXPRESS
WRITTEN CONSENT OF SAMTEC, INC.

DO NOT SCALE DRAWING

520 PARK EAST BLVD, NEW ALBANY, IN 47150 PHONE: 812-944-6733 FAX: 812-948-5047 e-Mail info@SAMTEC.com code 55322

DESCRIPTION:

BOARD TO BOARD STANDOFF

DWG. NO.

SO-XXXX-XX-XX-XX 12/6/2007 SHEET 7 OF 7 BY: T.NEWTON

SHEET SCALE: 4:1