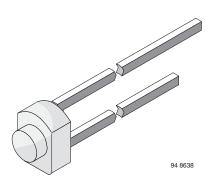


Vishay Semiconductors

Infrared Emitting Diode, RoHS Compliant, 950 nm, GaAs



DESCRIPTION

CQY36N is an infrared, 950 nm emitting diode in GaAs technology molded in a miniature, clear plastic package without lens.

FEATURES

· Package type: leaded • Package form: T-3/4

• Dimensions (in mm): Ø 1.8 • Peak wavelength: $\lambda_p = 950 \text{ nm}$

· High reliability

• Angle of half intensity: $\varphi = \pm 55^{\circ}$

• Low forward voltage

- Suitable for high pulse current operation
- Good spectral matching with Si photodetectors
- Package matches with detector BPW16N
- Compliant to RoHS Directive 2002/95/EC and in accordance with WEEE 2002/96/EC



• Radiation source in near infrared range

PRODUCT SUMMARY					
COMPONENT	I _e (mW/sr)	φ (deg)	λ _P (nm)	t _r (ns)	
CQY36N	1.5	± 55	950	800	

Note

· Test conditions see table "Basic Characteristics"

ORDERING INFORMATION					
ORDERING CODE	PACKAGING	REMARKS	PACKAGE FORM		
CQY36N	Bulk	MOQ: 5000 pcs, 5000 pcs/bulk	T-¾		

Note

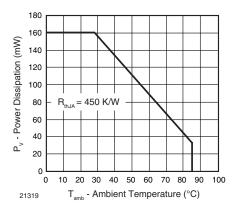
· MOQ: minimum order quantity

ABSOLUTE MAXIMUM RATINGS (T _{amb} = 25 °C, unless otherwise specified)						
PARAMETER	TEST CONDITION	SYMBOL	VALUE	UNIT		
Reverse voltage		V _R	5	V		
Forward current		I _F	100	mA		
Surge forward current	$t_p \le 100 \; \mu s$	I _{FSM}	2	Α		
Power dissipation		P _V	160	mW		
Junction temperature		Tj	100	°C		
Operating temperature range		T _{amb}	- 25 to + 85	°C		
Storage temperature range		T _{stg}	- 25 to + 100	°C		
Soldering temperature	t ≤ 3 s	T _{sd}	245	°C		
Thermal resistance junction/ambient	leads not soldered	R _{thJA}	450	K/W		

Vishay Semiconductors

Infrared Emitting Diode, RoHS Compliant, 950 nm, GaAs





120 100 100 R_{th,JA} = 450 K/W 0 10 20 30 40 50 60 70 80 90 100 21320 T_{amb} - Ambient Temperature (°C)

Fig. 1 - Power Dissipation Limit vs. Ambient Temperature

Fig. 2 - Forward Current Limit vs. Ambient Temperature

BASIC CHARACTERISTICS (T _{amb} = 25 °C, unless otherwise specified)						
PARAMETER	TEST CONDITION	SYMBOL	MIN.	TYP.	MAX.	UNIT
Forward voltage	$I_F = 50 \text{ mA}, t_p \le 20 \text{ ms}$	V _F		1.3	1.6	V
Temperature coefficient of V _F	I _F = 100 mA	TK _{VF}		- 1.3		mV/K
Breakdown voltage	I _R = 100 μA	V _(BR)	5			μΑ
Junction capacitance	V _R = 0 V, f = 1 MHz, E = 0	C _j		50		pF
Radiant intensity	$I_F = 50 \text{ mA}, t_p \le 20 \text{ ms}$	l _e	0.7	1.5	2.1	mW/sr
Radiant power	$I_F = 50 \text{ mA}, t_p \le 20 \text{ ms}$	фе		10		mW
Temperature coefficient of φ _e	I _F = 50 mA	TKφ _e		- 0.8		%/K
Angle of half intensity		φ		± 55		deg
Peak wavelength	I _F = 50 mA	λ_{p}		950		nm
Spectral bandwidth	I _F = 50 mA	Δλ		50		nm
Pine Pine	I _F = 100 mA	t _r		800		ns
Rise time	$I_F = 1.5 \text{ A}, t_p/T = 0.01, t_p \le 10 \mu\text{s}$	t _r		400		ns
Virtual source diameter		d		1.2		mm

BASIC CHARACTERISTICS (T_{amb} = 25 °C, unless otherwise specified)

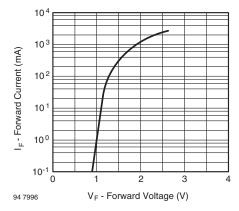


Fig. 3 - Forward Current vs. Forward Voltage

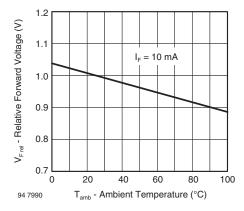


Fig. 4 - Relative Forward Voltage vs. Ambient Temperature



Infrared Emitting Diode, RoHS Compliant, 950 nm, GaAs

Vishay Semiconductors

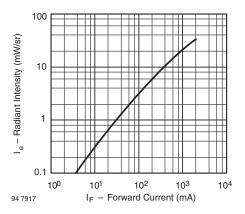


Fig. 5 - Radiant Intensity vs. Forward Current

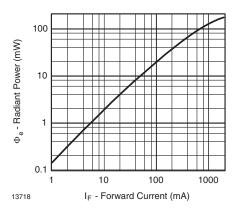


Fig. 6 - Radiant Power vs. Forward Current

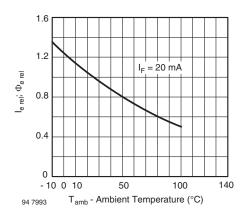


Fig. 7 - Relative Radiant Intensity/Power vs. Ambient Temperature

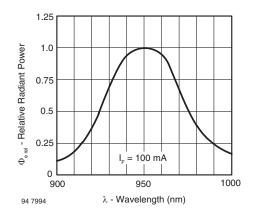


Fig. 8 - Relative Radiant Power vs. Wavelength

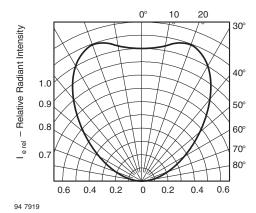


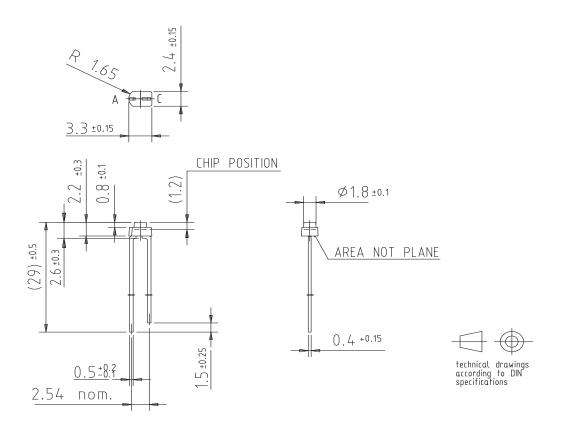
Fig. 9 - Relative Radiant Intensity vs. Angular Displacement

Vishay Semiconductors

Infrared Emitting Diode, RoHS Compliant, 950 nm, GaAs



PACKAGE DIMENSIONS in millimeters



Drawing-No.: 6.544-5053.01-4

Issue: 1; 01.07.96

96 12189



Legal Disclaimer Notice

Vishay

Disclaimer

ALL PRODUCT, PRODUCT SPECIFICATIONS AND DATA ARE SUBJECT TO CHANGE WITHOUT NOTICE TO IMPROVE RELIABILITY, FUNCTION OR DESIGN OR OTHERWISE.

Vishay Intertechnology, Inc., its affiliates, agents, and employees, and all persons acting on its or their behalf (collectively, "Vishay"), disclaim any and all liability for any errors, inaccuracies or incompleteness contained in any datasheet or in any other disclosure relating to any product.

Vishay makes no warranty, representation or guarantee regarding the suitability of the products for any particular purpose or the continuing production of any product. To the maximum extent permitted by applicable law, Vishay disclaims (i) any and all liability arising out of the application or use of any product, (ii) any and all liability, including without limitation special, consequential or incidental damages, and (iii) any and all implied warranties, including warranties of fitness for particular purpose, non-infringement and merchantability.

Statements regarding the suitability of products for certain types of applications are based on Vishay's knowledge of typical requirements that are often placed on Vishay products in generic applications. Such statements are not binding statements about the suitability of products for a particular application. It is the customer's responsibility to validate that a particular product with the properties described in the product specification is suitable for use in a particular application. Parameters provided in datasheets and / or specifications may vary in different applications and performance may vary over time. All operating parameters, including typical parameters, must be validated for each customer application by the customer's technical experts. Product specifications do not expand or otherwise modify Vishay's terms and conditions of purchase, including but not limited to the warranty expressed therein.

Hyperlinks included in this datasheet may direct users to third-party websites. These links are provided as a convenience and for informational purposes only. Inclusion of these hyperlinks does not constitute an endorsement or an approval by Vishay of any of the products, services or opinions of the corporation, organization or individual associated with the third-party website. Vishay disclaims any and all liability and bears no responsibility for the accuracy, legality or content of the third-party website or for that of subsequent links.

Except as expressly indicated in writing, Vishay products are not designed for use in medical, life-saving, or life-sustaining applications or for any other application in which the failure of the Vishay product could result in personal injury or death. Customers using or selling Vishay products not expressly indicated for use in such applications do so at their own risk. Please contact authorized Vishay personnel to obtain written terms and conditions regarding products designed for such applications.

No license, express or implied, by estoppel or otherwise, to any intellectual property rights is granted by this document or by any conduct of Vishay. Product names and markings noted herein may be trademarks of their respective owners.