

BA/BB Varistor Series







Agency Approvals

Agency	Agency Approval	Agency File Number
71 °	UL1449	E320116 - for BA Series only.

Description

The BA and BB Series transient surge suppressors are heavy-duty industrial Metal-Oxide Varistors (MOVs) designed to provide surge protection for motor controls and power supplies used in oil-drilling, mining, transportation equipment and other heavy industrial AC line applications.

These varistors have similar package construction but differ in size and ratings. The BA models are rated from 130 to $880V_{M(AC)}$. The BB models from 1100 to $2800V_{M(AC)}$.

Both the BA and BB Series feature improved creep and strike capability to minimize breakdown along the package surface, a package design that provides complete electrical isolation of the disc subassembly, and rigid terminals to ensure secure wire contacts.

See BA/BB Series Device Ratings and Specifications Table for part number and brand information.

Additional Information



Datasheet RA



Datasheet



Resources



Resources



Sample RA



Samples

Features

- High energy absorption capability W_{TM}
 BA Series 3200J
 BB Series 10,000J
- Wide operating voltage range V_{MIADIRMS}
 BA Series 130V to 880V
 BB Series 1100V to 2800V
- Rigid terminals for secure wire contact
- Case design provides complete electrical isolation of disc subassembly
- Littelfuse largest packaged disc 60mm diameter
- No derating up to 85°C ambient
- RoHS compliant

Absolute Maximum Ratings

• For ratings of individual members of a series, see Device Ratings and Specifications chart

Continuous	BA Series	BB Series	Units
Steady State Applied Voltage:			
AC Voltage Range (V _{M/ACIRMS})	130 to 880	1100 to 2800	V
DC Voltage Range (V _{M(DC)})	175 to 1150	1400 to 3500	V
Transients:			
Peak Pulse Current (I _™)			
For 8/20µs Current Wave (See Figure 2)	50,000 to 70,000	70,000	А
Single Pulse Energy Range			
For 2ms Current Squarewave (W_{TM})	450 to 3200	3800 to 10000	J
Operating Ambient Temperature Range (T _A)	-55 to +85	-55 to +85	°C
Storage Temperature Range (T _{STG})	-55 to +125	-55 to +125	°C
Temperature Coefficient (a ^v) of Clamping Voltage (V _C) at Specified Test Current	<0.01	<0.01	%/°C
Hi-Pot Encapsulation (COATING Isolation Voltage Capability) (Dielectric must withstand indicated DC voltage for one minute per MIL-STD-202, Method 301)	5000	5000	V
COATING Insulation Resistance	1000	1000	MΩ
Maximum Torque	2.1	2.1	N.m

CAUTION: Stresses above those listed in "Absolute Maximum Ratings" may cause permanent damage to the device. This is a stress only rating and operation of the device at these or any other conditions above those indicated in the operational sections of this specification is not implied.

Metal-Oxide Varistors (MOVs) Industrial High Energy Terminal Varistors > BA/BB Series

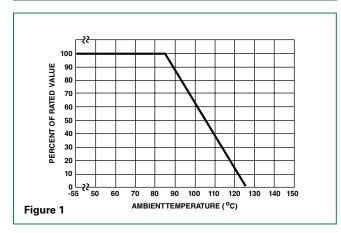
BA/BB Series Ratings & Specifications

	Maximum Rating (85°C)			Specifications (25°C)					
Part Number	Conti	nuous V _{DC}	Enormy	Peak Current 8 x 20µs I _{TM} (A)	Varistor Voltage at 1mA DCTest Current			Maximum Clamping Volt V _c at 200A Current (8/20µs)	Typical Capaci- tance f = 1MHz
	V _{M(AC)}	V _{M(DC)}			Min	V _{N(DC)}	Max	V _c (V)	C (pF)
					(V)	(V)	(V)		
				В	A Series				
V131BA60	130	175	450	50000	184.5	205	225.5	340	20000
V151BA60	150	200	530	50000	216	240	264	400	16000
V251BA60	250	330	880	50000	351	390	429	620	10000
V271BA60	275	369	950	50000	387	430	473	680	9000
V321BA60	320	420	1100	50000	459	510	561	760	7500
V421BA60	420	560	1500	70000	612	680	748	1060	6000
V481BA60	480	640	1600	70000	675	750	825	1160	5500
V511BA60	510	675	1800	70000	738	820	902	1300	5000
V571BA60	575	730	2100	70000	819	910	1001	1420	4500
V661BA60	660	850	2300	70000	945	1050	1155	1640	4000
V751BA60	750	970	2600	70000	1080	1200	1320	1880	3500
V881BA60	880	1150	3200	70000	1350	1500	1650	2340	2700
				ВІ	B Series				
V112BB60	1100	1400	3800	70000	1665	1850	2035	2940	2200
V142BB60	1400	1750	5000	70000	2070	2300	2530	3600	1800
V172BB60	1700	2150	6000	70000	2500	2765	3030	4300	1500
V202BB60	2000	2500	7500	70000	2970	3300	3630	5200	1200
V242BB60	2400	3000	8600	70000	3510	3900	4290	6200	1000
V282BB60	2800	3500	10000	70000	4230	4700	5170	7400	800

NOTE: Average power dissipation of transients not to exceed 2.5W. See Figures 3 and 4 for more information on power dissipation.

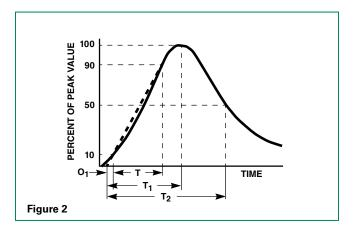


Power Dissipation Ratings



Should transients occur in rapid succession, the average power dissipation required is simply the energy (watt-seconds) per pulse times the number of pulses per second. The power so developed must be within the specifications shown on the Device Ratings and Characteristics Table for the specific device. Furthermore, the operating values need to be derated at high temperatures as shown in the above diagram. Because varistors can only dissipate a relatively small amount of average power they are, therefore, not suitable for repetitive applications that involve substantial amounts of average power dissipation.

Peak Pulse Current Test Waveform



0₁ = Virtual Origin of Wave

T = Time from 10% to 90% of Peak

 $T_1 = Rise Time = 1.25 \times T$

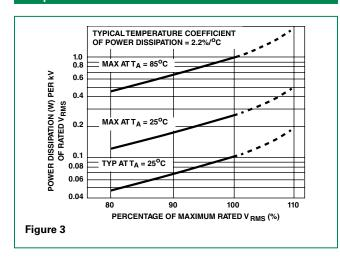
 T_2 = Decay Time

Example - For an 8/20 µs Current Waveform:

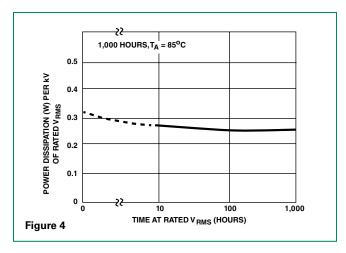
 $8\mu s = T_1 = Rise Time$

 $20\mu s = T_2 = Decay Time$

Stand by Power Dissipation vs Applied \mathbf{V}_{Rms} at Varied Temperatures

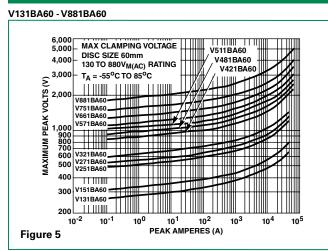


Typical Stability of Standby Power Dissipation at Rated \mathbf{V}_{RMS} vs Time

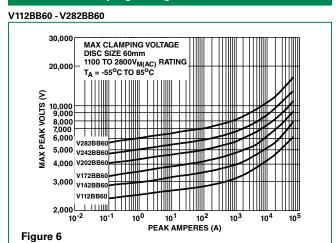




Maximum Clamping Voltage BA Series

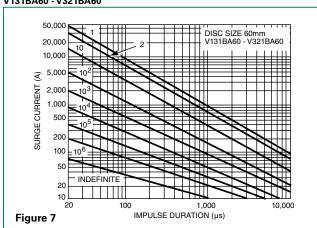


Maximum Clamping Voltage BB Series



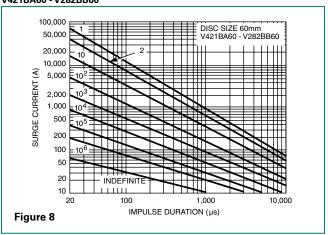
Repetitive Surge Capability BA Series

V131BA60 - V321BA60



Repetitive Surge Capability BB Series

V421BA60 - V282BB60



NOTE: If pulse ratings are exceeded, a shift of V_N(DC) (at specified current) of more than +/-10% could result. This type of shift, which normally results in a decrease of V_N(DC), may result in the device not meeting the original published specifications, but it does not prevent the device from continuing to function, and to provide ample protection.

Physical Specifications

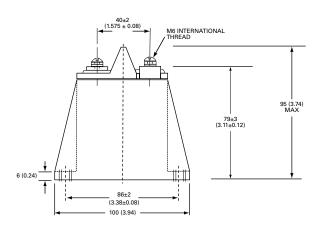
Lead Material	BA / BB – Copper with Tin Plating
Insulating Material	Cured, flame retardant epoxy polymer meets UL94V–0 requirements.
Device Labeling	Marked with LF, Part Number and Date code

Environmental Specifications

Operating Temperature	-55°C to +85°C	
Storage Temperature	-55°C to +125°C	
Humidity Aging	+85°C, 85% RH, 1000 hours +/- 5% typical resistance change	
Thermal Shock	+85°C to -40°C 10 times +/- 5% typical resistance change	
Solvent Resistance	MIL-STD-202, Method 215	
Moisture Sensitivity	Level 1, J-STD-020	

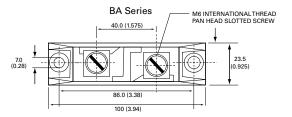
Metal-Oxide Varistors (MOVs) Industrial High Energy Terminal Varistors > BA/BB Series

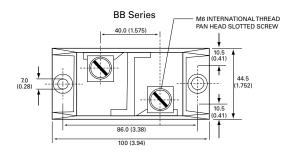
Dimensions



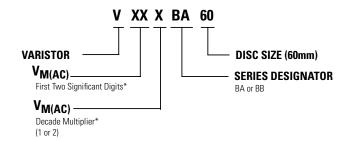
Notes:

Typical weight: BA Series:250g and BB Series: 600g Dimensions are in mm; inches in parentheses for reference only.





Part Numbering System



*Refer to Rating & Specifications table Examples: 130 VMACI = 131

2800 V_M(AC) = 282