Technical Data Sheet



DPDT Ramses N 3GHz Failsafe Indicators 28Vdc TTL Diodes D-sub connector with bracket

PAGE 1/2 ISSUE 26-01-17 SERIE : DPDT PART NUMBER : R577023105

RF CHARACTERISTICS

Frequency range : 0 - 3 GHz Impedance : 50 Ohms

Frequency (GHz)	DC - 1	1 - 2	2 - 3
VSWR max	1.15	1.20	1.25
Insertion loss max	0.15 dB	0.20 dB	0.25 dB
Isolation min	85 dB	80 dB	75 dB
Average power (*)	700 W	500 W	400 W

ELECTRICAL CHARACTERISTICS

Actuator : FAILSAFE
Nominal current ** : 140 mA

Actuator voltage (Vcc) : 28V (24 to 30V)

Terminals : 9 pins D-SUB male connector

Indicator rating : 1 W / 30 V / 100 mA

TTL inputs (E) - High level : 2.2 to 5.5 V / 800μA at 5.5 V

- Low level : 0 to 0.8 V / 20µA at 0.8 V

MECHANICAL CHARACTERISTICS

Connectors : N female per MIL-C 39012

Life : 2.5 million cycles

ENVIRONMENTAL CHARACTERISTICS

Operating temperature range : -40°C to +85°C
Storage temperature range : -55°C to +85°C

(* Average power at 25°C per RF Path)

(** At 25° C ±10%)

(*** Nominal voltage; 25° C)



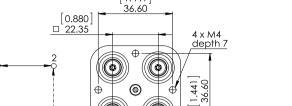




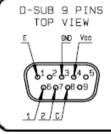
DPDT Ramses N 3GHz Failsafe Indicators 28Vdc TTL Diodes D-sub connector with bracket

PAGE **2/2** ISSUE 26-01-17 SERIE: DPDT PART NUMBER: **R577023105**

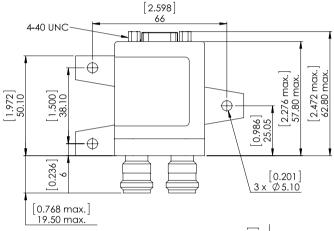
DRAWING [1.441] 36.60 [0.880] 4 x M4 depth 7 0 **(**

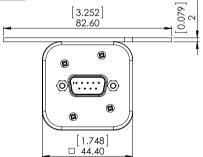






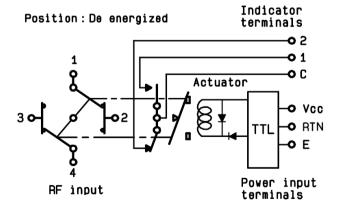
RADIALL® R577023105 0 - 3 GHz Un: 28V Lot : _ _ _ _





General tolerances: ±0,5 mm [0,02 in]

SCHEMATIC DIAGRAM



TTL input	RF Continuity	Ind.
E = 1	$1 \leftrightarrow 3 / 2 \leftrightarrow 4$	C.1
E = 0	$1 \leftrightarrow 2 / 3 \leftrightarrow 4$	C.2