Push Button Switches



Bulgin's broad line of pushbutton switches are available in various sizes and configurations. This includes a variety of illumination and terminal options as well as several with high inductive power ratings suitable for motor driven applications. These switches can be found in many markets including home appliances, commercial, medical, audio and security.

- Miniature, round and rectangular push button switches available
- Ratings up to 16A, 250V ac 12(12)A 250V ac rating also available
- Latching and momentary actions
- Choice of actuators (custom option also available)
- Square and Round Mounting Styles



Push Button

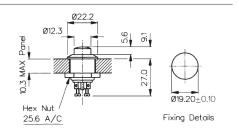


Front Panel Mounting



MP0012/Col

- 22mm diameter
- Prominent Button
- S.P. Push to Make
- O Screw Terminals
- Brass, Chrome Plated Body, Glass Filled Nylon Button

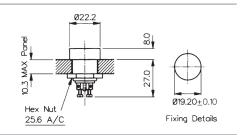


Front Panel Mounting



MP0012/1/Col

- 22mm diameter
- \Diamond Recessed Button
- O S.P. Push to Make
- Screw Terminals
- Brass, Chrome Plated Body, Glass Filled Nylon Button

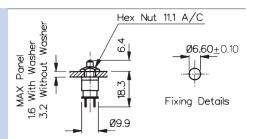


Rear Panel Mounting



MP0016

- S.P. Push to Make
- 0 Solder Tags
- 1A, 28Vac/dc
- Brass Nickel Plated Body, Glass Filled Nylon Button



Specifications	MP0012/Colour	MP0012/1/Colour	MP0016/Colour
Terminations:	Screw Terminals	Screw Terminals	Solder Tags
Switching:	S.P. Push to Make Slow Momentary Action	S.P. Push to Make Slow Momentary Action	S.P. Push to Make Slow Momentary Action
Max. Rating:	0.25A. 250Vac, 1A. 110Vac, 2A. 12Vac/dc	0.25A. 250Vac, 1A. 110Vac, 2A. 12Vac/dc	1A 28Vac/dc (non-inductive)
Contact Resistance:	<15mΩ	<15mΩ	<15mΩ
nsulation Resistance:	$>10^4 M\Omega$	$>10^4 M\Omega$	$>10^4 M\Omega$
ielectric Strength:	>2.5kVac	>2.5kVac	>2.0kVac
perating Temp. Range:	–20°C to +85°C	−20°C to +85°C	–20°C to +85°C
peration Pressure (typ):	9.18 newtons	9.18 newtons	6.22 newtons
flaterials floulding: Body:	Glass Filled Nylon Brass, Brass, Chrome Plated	Glass Filled Nylon Brass, Brass, Chrome Plated	Glass Filled Nylon Brass, Brass, Chrome Plated
Contacts/Terms:	Brass, Silver Plated	Brass, Silver Plated	Brass, Silver Plated
ariant	Button Colour: Standard - Black, /RD (Red)	Button Colour: Standard - Black, /RD (Red)	Button Colour: Standard - Black, /RD (Red)
RoHS	Compliant	Compliant	Compliant

8300 Series Push Button

8(8)A 250Vac & 12(12)A 250Vac





Key Features

- Miniature push button
- O 8A Inductive current rating
- Ratings up to 12(12)A, 250V ac (H suffix)
- O Illuminated and nonilluminated
- O Single and double Contact
- Latching and momentary
- Slotted actuator for custom buttons

- Industry standard panel cutout
- O Panel cut out: 19.3 x 12.9

Approvals and specifications

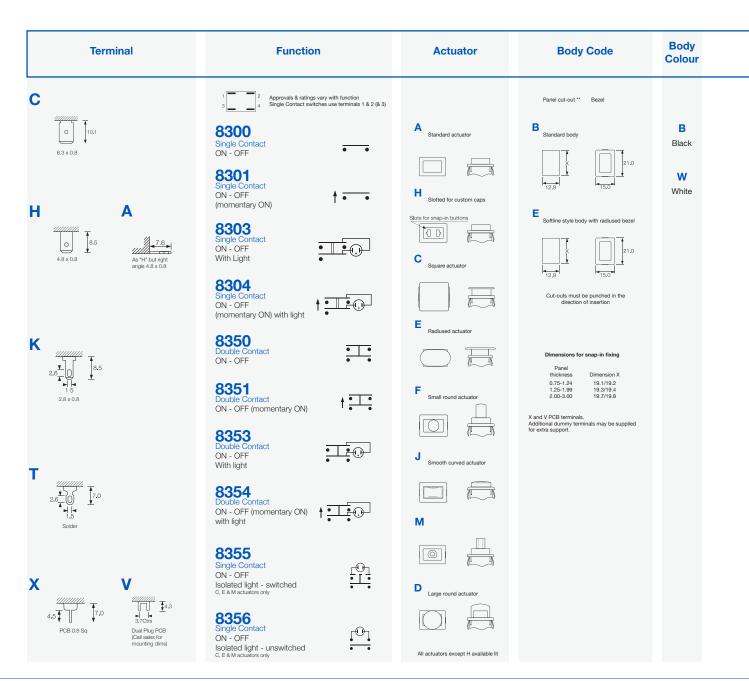
16(4)A 250Vac T85, 1E4 (10,000 Operations) 12(12)A 250Vac T105, 1E4 (10,000 Operations) 8(8)A 250Vac T105, 5E4 (50,000 Operations) 6(6)A 250Vac T125, 5E4 (50,000 Operations)

% 8350, 8351, 8353, 8354 12A 250Vac DP, 250Vac 1hp, 125Vac 1/2hp

> 8300, 8301, 8303, 8304 13A 250Vac SP, 250Vac 1hp, 125Vac 1/2hp

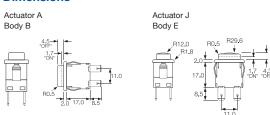
UL 85°C, file E45221, CSA file LR10990

In house test: 10(10)A 250Vac—Indicative rating only 3mm contact gap.





Dimensions



Examples







⊞ H8353JE - - -⊞ T8353JE - - -



⊎ H8353EB - - -⊎ T8353EB - - -



☐ H8353CB - - -☐ T8353CB - - -

Actuat Colou		Legend	Legend Colour	Options
LIT				
A Amber				H 12(12)A 250Vac switch rating Finish Matt finish standard except on J and D
C Clear	2 125V Neon			actuators which are gloss Colour Call sales for custom colours A full range is available for large orders
G Green	3 250V Neon			Legend printing Select from the examples or call sales for custom legends.
R Red	7 12V Filament			Special buttons Some of the many options are shown Call sales for the full range L167 Protective cover
UNLIT	8 24V Filament			The same of the sa
B Black				Snaps on to switch bodies fitted with "A" or "J" style actuators, this reduces panel thickness by 0.8mm
R Red				BioCote Antimicrobial Additive Moulded components have antimicrobial properties using BioCote silver ion technology.
White				technology.

8200 Series Push Button

8(8)A 250Vac & 12(12)A 250Vac





Key Features

- O Miniature push button
- 8A Inductive current rating
- Ratings up to 12(12)A, 250V ac (H suffix)
- Without button
- O Sub panel mount
- O Push on, solder or PCB terminals
- Latching and momentary

Approvals and specifications

16(4)A 250Vac T85, 1E4 (10,000 Operations)
 12(12)A 250Vac T105, 1E4 (10,000 Operations)
 8(8)A 250Vac T105, 5E4 (50,000 Operations)
 6(6)A 250Vac T125, 5E4 (50,000 Operations)

12A 250Vac 250Vac 1hp, 125Vac 1/2hp **№** UL 85°C, file E45221, CSA file LR10990

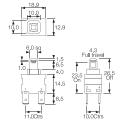
3mm contact gap.

Terminal	Function	Actuator	Body Code
C 10.1 6.3×0.8	Approvals & ratings vary with function Single Contact switches use terminals 1 & 2 (& 3) 8200 Single Contact ON - OFF	A Standard actuator for snap-on custom adaptors	A Standard body
A	8201	Flat top actuator	C As standard body but with side support peg for use with M PCB terminals
2.6 \(\frac{1}{1.5} \) 2.8 \(\text{N.8} \)	8201 Single Contact ON - OFF (momentary ON)	Examples of possible actuation methods Using a Snap on adaptor	X and V PCB terminals. Additional dummy terminals may be supplied for extra support.
Z.6 7 7.0 2.6 3.70trs 3.70trs Solder Call sales for mounting dims)	8250 Double Contact ON - OFF	Using a Hinged Actuator	
X 4.5 7,0 PCB 0.8 Sq	8251 Double Contact ON - OFF (momentary ON)		

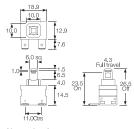


Dimensions

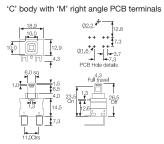
'A' body with 'H' 4.8 terminals

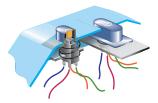


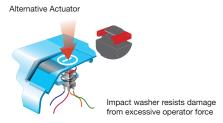
Example of possible mounting styles



'A' body with 'A' right angle 4.8 terminals







Examples



C8250AA - - - with impact washer M1226



X8201AA - - -



₩ K8200AA - - -



A8200AA - - -



□M8200AC - - -



Example of M8200AC

7000 Series Push Button

16A 250Vac





Key Features

- Round and rectangular push button switches
- Ratings up to 16A, 250V ac
- Latching and momentary
- Illuminated & non-illuminated
- Matching indicators
- O Low profile version
- O Panel cut outs: 25.0 dia 27.2 x 22.3

Approvals and specifications

16(4)A 250Vac T85/55 8(8)A 250Vac T85/55

N UL CSA 16A Non Ind, 250Vac 1hp, 125Vac 1/2hp UL 65°C, file no. E45221, CSA file no. LR10990

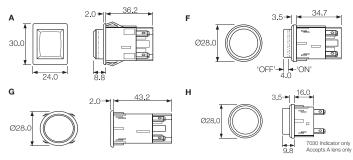
3mm contact gap.

	25.0 dia	27.2 x 22.3	
Terminal	Function	Actuator	Body Code
C H Asx0.8	Function 1	A Round actuator shown in F body A Round actuator shown in G body B Round actuator - medium shown in F body C Round actuator - long shown in F body D Round actuator - sub panel mount S Rectangular actuator Shown in "A" body NA for 7030 3 19.5	Panel cut-outs F H G Body types fit either cut-out 25.0/25.2 A 27.3 Cut-outs must be punched in the direction of insertion
	(momentary ON) with light ON - OFF 7030 Indicator N © UL E63363 CSA LR29381		



Dimensions

Panel thickness: A - 0.8 - 2.5mm F, G, H - 0.8 - 5.0mm



Examples









© C7000AF - - -

C7050SA - - -

☐ C7053AG - - -

Body Colour	Actuator Colour	Lamp Voltage	Legend	Legend Colour	Options
	LIT				Finish Matt finish is standard on bodies.
В	Α	_			Gloss finish is standard on actuators.
Black	Amber	None			Colour Call sales for custom colours. A full range is available for large orders.
W White	C Clear	2 125V Neon			Legend printing A wide range is available or call sales for
	Olou.				custom legends.
	G	3			Lamp voltage Call sales for details of available voltages
	Green	250V Neon			Weatherproof housing (E) Additional housing which fits round body
	R	7			switches with an oversize housing with a clear silicone cover designed to IP65.
	Red	12V Filament			Mounting hole dia: 38.0mm
		8			
	UNLIT	24V Filament			
	ONLIT				
	В				
	Black				
	R				
	Red				
	w				
	White				

0911 Push Button Switches 0.5A 250Vac





Key Features

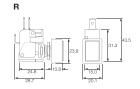
- Snap action switches
- Ratings up to 16A, 250Vac
- O Round and rectangular buttons

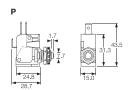
Approvals and specifications

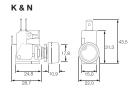
% 16A 125/250Vac 3/4hp T85 50E3 125V 1/2 HP, 250V 3/4 HP, 0.4A 125Vdc, 0.2A 250Vdc

Approvals apply to switch mechanism only. μ contact gap.

Dimensions







Terminal	Function	Actuator	Body Code	Options
12.0	O911 (momentary) ON - ON	R Rectangular bezel P Short K with satin chrome bezel N with nylon bezel	Panel Cut-out Panel thickness Both nuts 2.5mm No backnut 4.0mm	Call factory for custom colours







Key Features

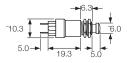
- O Self wiping contacts
- O Slow make & break
- Momentary action
- Choice of switch circuits
- O Choice of actuators

Approvals and specifications

In house test: 0.5A 250Vac T85 — Indicative rating only

Dimensions

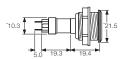
Dimensions (mm) Nylon S and L actuators





Neck thread - 40 TPI Whit. Actuator travel - 2.5 max

Stainless steel V actuator (IP66)



Neck thread - 26 TPI Whit. Actuator travel - 2.5 max

Terminal	Function	Actuator	Body Code	Options
3.3 5.0 5.0 Solder	O916 Black base SP ON - OFF (momentary) O917 50V only Frown base SP ON - OFF (momentary 1 side) O918 White base SP ON - OFF (momentary OFF) O919 Black base DP ON - OFF (momentary 1 side) O920 White base DP ON - OFF (momentary 1 side)	S Small Actuator L Large Actuator V Vandal Resistant IP66 Flattop Stainless Steel	Panel Cut-out (L & S Actuators) Panel thickness Both nuts - 2.5mm No Backnut - 4.0 Panel Cut-out (Stainles Steel V Actuator) Panel thickness - 8.0mm	Finish Gloss finish for L and S actuators. Colour Call sales for custom colours. A full range is available for large orders.

Voltage Selectors



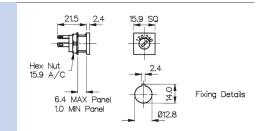




VS0001

- 2.8 series tabs/solder tags Square Front Bezel



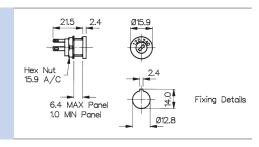


120/140V Voltage Selector

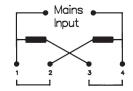


VS0002

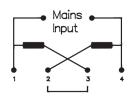
- O 2.8 series tabs/Solder tags
- 0 Round Front Bezel
- 6.3A



Connection Parallel 120V



Connection Series 240V



Specifications	VS0001	VS0002
Max. Rating:	6.3A, 120 / 240	6.3A, 120 / 240
Insulation Resistance:	>106 MΩ	>106 MΩ
Termination:	2.8 series tabs/solder tags	2.8 series tabs/solder tags
Temperature Range:	–20°C to +85°C	−20°C to +85°C
Materials: Mouldings: Tags:	Glass Filled Nylon UL94V-1 Brass, Silver Plated	Glass Filled Nylon UL94V-1 Brass, Silver Plated
Contacts:	Copper Silver Alloy	Copper Silver Alloy
Variants:	Other markings, details on request	Other markings, details on request
RoHS		Compliant