

Acoustic Product Specification

Product Number: ST-04BL



Release | Revision: C/2018

CONTENTS

This document contains the technical specifications for the electromagnetic buzzer.

Page 1

Specifications

Mechanical Characteristics

Page 2

Environment Test

Reliability Test

Page 3

Recommended Temperature Profile

Measurement Test Circuit

Inspection Fixture

Page 4

Frequency Response Curve

Page 5

Dimensions

Page 6

Packing

Specifications					
Item	Unit	Specification	Condition		
Rated Voltage	Vo-p	3.6	Vo-p		
Operating Voltage	Vo-p	2.4 ~ 4.5	↓ L ov		
Mean Current	mA	100 Max.	At rated voltage, 2300 Hz square wave, ½ duty		
Coil Resistance	Ω	16 ±3			
Sound Output	dB	83	At 10cm(A-weight free air), at rated voltage 2300Hz, square wave, ½ duty		
Rated Frequency	Hz	2300			
Operating Temp	°C	-20 ~ +70			
Storage Temp	°C	-30 ~ +80			
Dimension	mm	L8.5 × W8.5 × H4.0	See attached drawing		
Weight	gram	0.8			
Material		LCP (Black)			
Terminal		SMD type (Plating Sn)	See attached drawing		
Environmental Protection Regulation		RoHS			

Test Condition

Temperature: +25±2 °C **Relative Humidity:** 65±5% **Air Pressure:** 86-106KPa

	Mechanical Characteristics		
Item	Test condition	Evaluation standard	
Solderability	Lead terminals are immersed in the solder bath at +250±5°C for 3±1 seconds.	90% min. lead terminals shall be wet with solder No interference in	
Soldering Heat Resistance	The product follows the reflow temperature curve to test its reflow thermal stability.	operation.	
Terminal Mechanical Strength	Lead pads shall be soldered on the pc board, and the force of 9.8N (1.0Kg) shall be applied to the part for 10 seconds.	No damage and cutting off	
Vibration	The part shall be subjected to a vibration cycle of 10Hz to 55Hz to 10Hz in a period of 1 minute. Total peak amplitude shall be 1.52mm(9.3G). The vibration test shall consist of 2 hours per axis in each three axes (X,Y,Z). Total 6 hours.	After the test the part shall meet specifications without any damage in appearance and performance except SPL. The SPL should be in ±10dBA compared with initial one.	
Drop Test	The part is dropped from a height of 75cm onto a wooden board 1 time.		



ST BUZZER

Acoustic Product Specification

Product Number: ST-04BL



Release | Revision: C/2018

CONTENTS

This document contains the technical specifications for the electromagnetic buzzer.

Page 1

Specifications

Mechanical Characteristics

Page 2

Environment Test

Reliability Test

Page 3

Recommended Temperature Profile

Measurement Test Circuit

Inspection Fixture

Page 4

Frequency Response Curve

Page 5

Dimensions

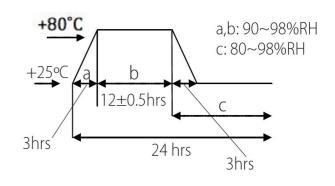
Page 6

Packing

Environment Test					
Item	Test condition	Evaluation standard			
High Temp. Test	The part is placed in a chamber at +80°C for 96 hours	After the test, the part shall meet specifications without any degradation in appearance and			
Low Temp. Test	The part is placed in a chamber at -30°C for 96 hours				
Thermal Shock	The part shall be subjected to 5 cycles. Each cycle shall consist of: +80°C -30°C 30 min 60 min	performance except SPL. After 4 hours at +25°C, the SPL should be in ±10dBA compared with initial one.			
Temp./Humidity	The part shall be subjected to 5 c	cycles.			

Temp./Humidity
Cycle

The part shall be subjected to 5 cycles. One cycle shall be 24 hours and consist of:



Reliability Test					
Item	Test condition	Evaluation standard			
Operating Life Test	Ordinary Temperature The part shall be subjected to 96 hours of continuous operation at +25°C±10°C.	After the test, the part shall meet specifications without any degradation in appearance and			
	High Temperature The part shall be subjected to 72 hours of continuous operation at +70°C at 3.6V, 2300Hz applied.	performance except SPL. After 4 hours at +25°C, the SPL should be in ±10dBA compared with initial one.			
	Low Temperature The part shall be subjected to 72 hours of continuous operation at -20°C at 3.6V, 2300Hz applied.				

Standard test condition:

a) Temperature: +5~+35°C

b) Humidity: 45~85%

c) Pressure: 86~106KPa



Acoustic Product Specification

Product Number: ST-04BL



Release | Revision: C/2018

CONTENTS

This document contains the technical specifications for the electromagnetic buzzer.

Page 1

Specifications

Mechanical Characteristics

Page 2

Environment Test

Reliability Test

Page 3

Recommended Temperature Profile

Measurement Test Circuit

Inspection Fixture

Page 4

Frequency Response Curve

Page 5

Dimensions

Page 6

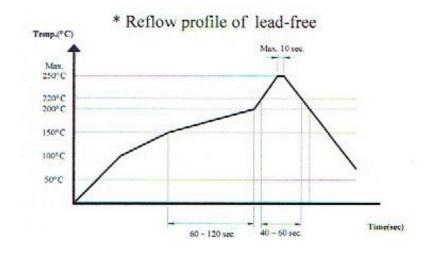
Packing

Recommended Temperature Profile for Reflow Oven

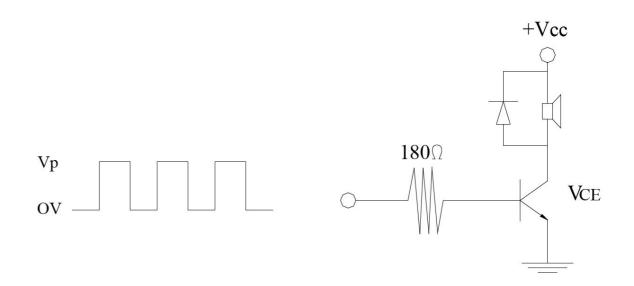
Recommendable wave soldering condition is as follows:

Note 1: It is requested that reflow soldering should be executed after heat of product goes down to normal temperature.

Note 2: Peak reflow temperature of 250°C maximum of 10 seconds, with a maximum duration of 40-60 seconds between 220°C and 250°C



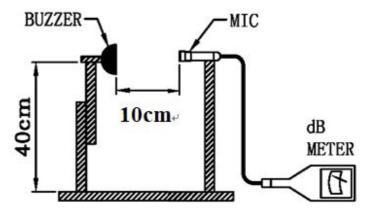
Measurement Test Circuit



Inspection Fixture

S.P.L Measuring Circuit

Input Signal: 3.6 Vo-p, square wave, ½ duty, 2300 Hz



Mic: RION S.P.L meter UC30 or equivalent S.G: Hewlett Packard 33120A Function Generator or equivalent



ST BUZZER

Acoustic Product Specification

Product Number: ST-04BL



Release | Revision: C/2018

CONTENTS

This document contains the technical specifications for the electromagnetic buzzer.

Page 1

Specifications

Mechanical Characteristics

Page 2

Environment Test

Reliability Test

Page 3

Recommended Temperature Profile

Measurement Test Circuit

Inspection Fixture

Page 4

Frequency Response Curve

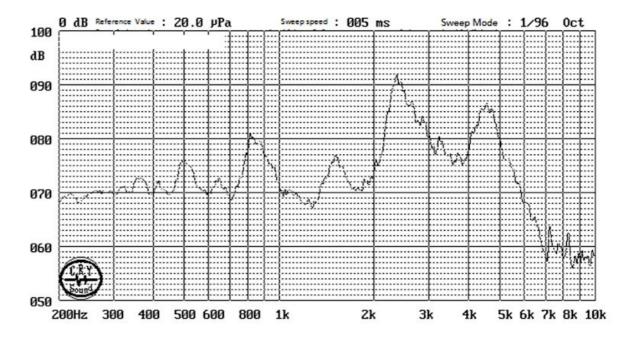
Page 5

Dimensions

Page 6

Packing

Typical Frequency Response Curve





ST BUZZER

Acoustic Product Specification

Product Number: ST-04BL



Release | Revision: C/2018

CONTENTS

This document contains the technical specifications for the electromagnetic buzzer.

Page 1

Specifications

Mechanical Characteristics

Page 2

Environment Test

Reliability Test

Page 3

Recommended Temperature Profile

Measurement Test Circuit

Inspection Fixture

Page 4

Frequency Response Curve

Page 5

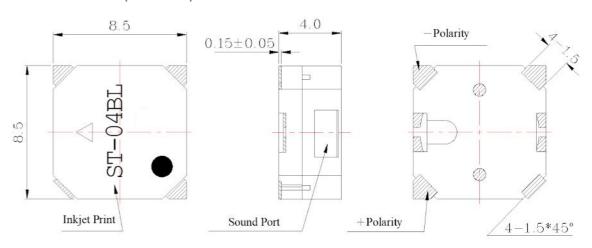
Dimensions

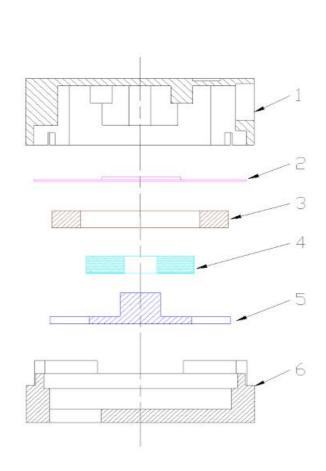
Page 6

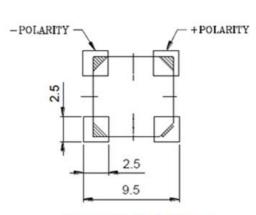
Packing

Dimensions

Tolerance: ±0.5 (unit: mm)







Suggested Solder Pad Layout

No.	Part Name	Material	Quantity
1	Cover	LCP	1
2	Diaphragm	Nickel Alloy + Ferrum	1
3	Magnet ring	NdFeB	1
4	Coil	Copper	1
5	Frame	Iron	1
6	Case	LCP	1



ST BUZZER

Acoustic Product Specification

Product Number: ST-04BL



Release | Revision: C/2018

CONTENTS

This document contains the technical specifications for the electromagnetic buzzer.

Page 1

Specifications

Mechanical Characteristics

Page 2

Environment Test

Reliability Test

Page 3

Recommended Temperature Profile

Measurement Test Circuit

Inspection Fixture

Page 4

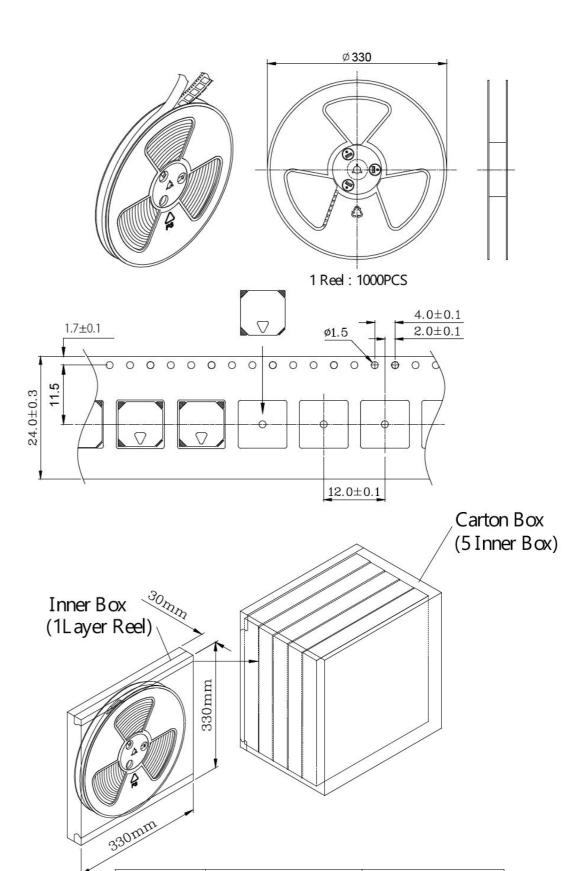
Frequency Response Curve

Page 5

Dimensions

Page 6

Packing



 Inner B ox
 330mmx330mmx30mm
 1x1000PCS=1000PCS

 Carton B ox
 350mmx175mmx355mm
 5x1000PCS=5,000PCS